# Veterinary Medical Board of California

### **Performance Measures**

Q1 Report (July - Sept 2010)

To ensure stakeholders can review the Board's progress toward meeting its enforcement goals and targets, we have developed a transparent system of performance measurement.

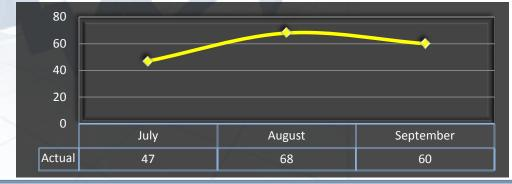
These measures will be posted publicly on a quarterly basis. In future reports, additional measures, such as consumer satisfaction and complaint efficiency, will also be added. These additional measures are being collected internally at this time and will be released once sufficient data is available.

#### Volume

Number of complaints received.\*

Q1 Total: 175 (Complaints: 165 Convictions: 10)

Q1 Monthly Average: 58



#### Intake

Average cycle time from complaint receipt, to the date the complaint was assigned to an investigator.

Target: 10 Days Q1 Average: N/A

The Board is unable to report this data until the 2<sup>nd</sup> quarter due to a change in data's coding standards.

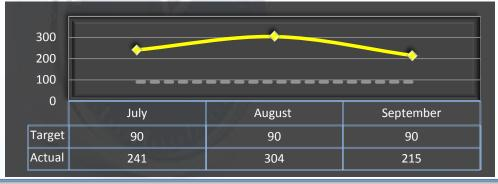
<sup>\*&</sup>quot;Complaints" in these measures include complaints, convictions, and arrest reports.

#### **Intake & Investigation**

Average cycle time from complaint receipt to closure of the investigation process. Does <u>not</u> include cases sent to the Attorney General or other forms of formal discipline.

Target: 365 Days

Q1 Average: 265 Days\*



#### **Formal Discipline**

Average cycle time from complaint receipt to closure, for cases sent to the Attorney General or other forms of formal discipline.

Target: 730 Days Q1 Average: N/A

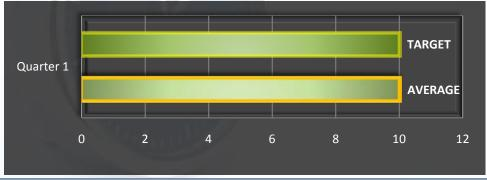
This measure is reported on an annual basis.

#### **Probation Intake**

Average number of days from monitor assignment, to the date the monitor makes first contact with the probationer.

Target: 10 Days

Q1 Average: 10 Days (only 1 data point available)



<sup>\*</sup>The Board utilizes the Department of Investigations for some cases. This average includes their investigation cycle time.

## **Probation Violation Response**

Average number of days from the date a violation of probation is reported, to the date the assigned monitor initiates appropriate action.

Target: 5 Days
Q1 Average: N/A

There were no probation violations this quarter.