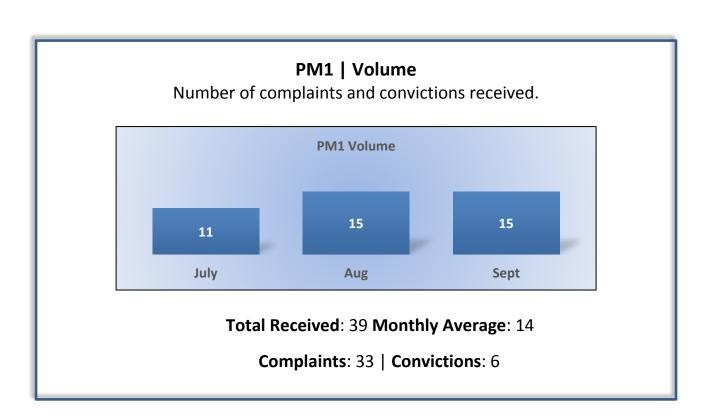
### Department of Consumer Affairs

# California Acupuncture Board

# **Enforcement Performance Measures**


Q1 Report (July - September 2016)

To ensure stakeholders can review the Board's progress toward meeting its enforcement goals and targets, we have developed a transparent system of performance measurement. These measures will be posted publicly on a quarterly basis.



### PM2 | Intake - Volume

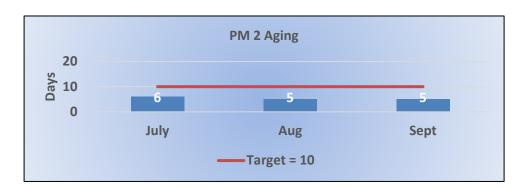
Number of complaints closed or assigned to an investigator.



**Total:** 43 | **Monthly Average:** 14

### PM2 | Intake - Cycle Time


Average number of days from complaint receipt, to the date the complaint was closed or assigned to an investigator.



Target Average: 10 Days | Actual Average: 5 Days

## PM3 | Investigations – Volume

Number of investigations closed (not including cases transmitted to the Attorney General).

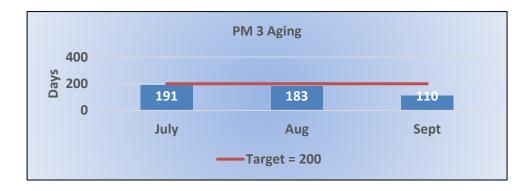


**Total: 106 | Monthly Average: 35** 

### PM3 | Investigations – Cycle Time

Average number of days to complete the entire enforcement process for cases not transmitted to the Attorney General.


(Includes intake and investigation)



Target Average: 200 Days | Actual Average: 167 Days

### PM4 | Formal Discipline -- Volume

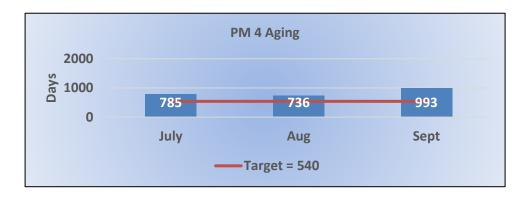
Cases closed, of those transmitted to the Attorney General.



**Total:** 5 | **Monthly Average:** 2

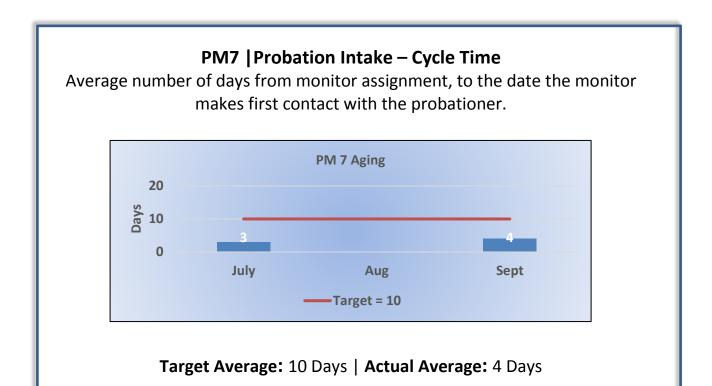
### PM4 | Formal Discipline – Cycle Time

Average number of days to complete the entire enforcement process for cases transmitted to the Attorney General. (Includes intake, investigation, and case outcome.)



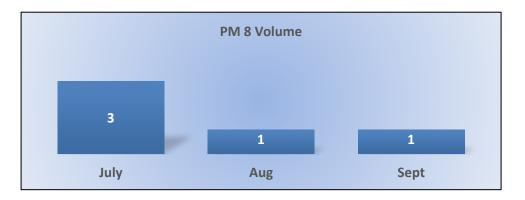
**Target Average:** 540 Days | **Actual Average:** 900 Days

# PM7 | Probation Intake – Volume Number of new probation cases. PM7 Volume 3 1 0 July Aug Sept Total: 4



### PM8 | Probation Violation Response - Volume

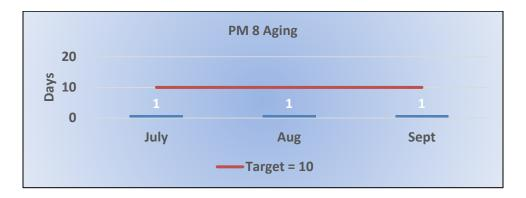
Number of probation violation cases.



Total: 5

# PM8 | Probation Violation Response – Cycle Time

Average number of days from the date a violation of probation is reported, to the date the assigned monitor initiates appropriate action.



Target Average: 10 Days | Actual Average: 1 Day