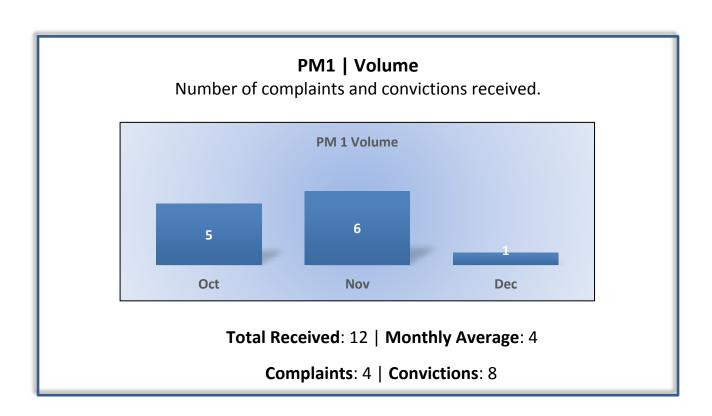
California Landscape
Architect Technical
Committee

Enforcement Performance Measures

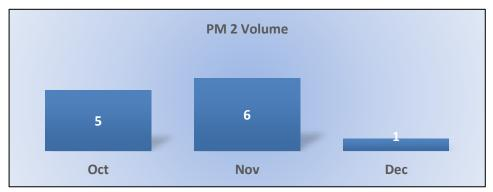
Q1 Report (October - December 2017)

To ensure stakeholders can review the Board's progress toward meeting its enforcement goals and targets, we have developed a transparent system of performance measurement. These measures will be posted publicly on a quarterly basis.



PM2 | Intake - Volume

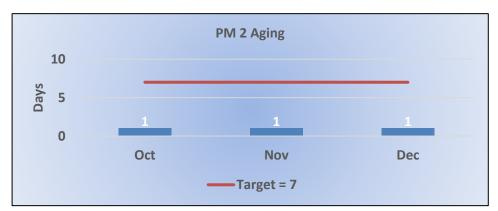
Number of complaints closed or assigned to an investigator.



Total: 12 | Monthly Average: 4

PM2 | Intake – Cycle Time

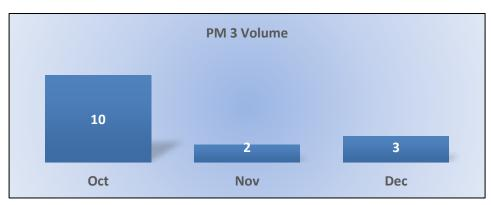
Average number of days from complaint receipt, to the date the complaint was closed or assigned to an investigator.



Target Average: 7 Days | Actual Average: 1 Days

PM3 | Investigations - Volume

Number of investigations closed (not including cases transmitted to the Attorney General).

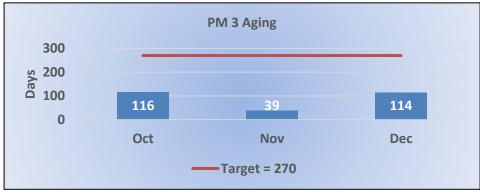


Total: 15 | Monthly Average: 5

PM3 | Investigations - Cycle Time

Average number of days to complete the entire enforcement process for cases not transmitted to the Attorney General.

(Includes intake and investigation)



Target Average: 270 Days | Actual Average: 107 Days

PM4 | Formal Discipline -- Volume

Cases closed, of those transmitted to the Attorney General.

The Board did not have any cases closed in formal discipline this quarter.

PM4 | Formal Discipline – Cycle Time

Average number of days to complete the entire enforcement process for cases transmitted to the Attorney General.

(Includes intake, investigation, and transmittal outcome)

The Board did not have any cases closed in formal discipline this quarter.

PM7 Probation Intake – Volume Number of new probation cases.
No new probationers were assigned for monitoring this quarter.
PM7 Probation Intake - Cycle Time
Average number of days from monitor assignment, to the date the monitor makes first contact with the probationer.
No new probationers were assigned for monitoring this quarter.

PM8 | Probation Violation Response – Volume

Number of probation violation cases.

The Committee did not have any probation violations this quarter.

PM8 | Probation Violation Response - Cycle Time

Average number of days from the date a violation of probation is reported, to the date the assigned monitor initiates appropriate action.

The Committee did not have any probation violations this quarter.