CALIFORNIA DEPARTMENT OF CONSUMER AFFAIRS



## 2011/12 Annual Report

## **Table of Contents**

MISSION, VISION, AND VALUES	1	CALIFORNIA STATE BOARD OF OPTOMETRY	87
MESSAGE FROM THE DIRECTOR	2	OSTEOPATHIC MEDICAL BOARD OF CALIFORNIA	91
SUPPORT SYSTEM	4	CALIFORNIA STATE BOARD OF PHARMACY	94
DCA'S LEADERSHIP TEAM	8	PHYSICAL THERAPY BOARD OF CALIFORNIA	100
EXPLANATION OF STATISTICAL INFORMATION	10	PHYSICIAN ASSISTANT COMMITTEE	103
CALIFORNIA BOARD OF ACCOUNTANCY	12	CALIFORNIA BOARD OF PODIATRIC MEDICINE	106
ACUPUNCTURE BOARD	16	BUREAU FOR PRIVATE POSTSECONDARY EDUCATION	110
		BOARD FOR PROFESSIONAL ENGINEERS,	113
CEMETERY AND FUNERAL BUREAU	40		100
CONTRACTORS STATE LICENSE BOARD	44	SPEECH-LANGUAGE PATHOLOGY AND AUDIOLOGY AND HEARING AID DISPENSERS BOARD	138
COURT REPORTERS BOARD OF CALIFORNIA	48	TELEPHONE MEDICAL ADVICE SERVICES BUREAU	142
DENTAL BOARD OF CALIFORNIA	51	VETERINARY MEDICAL BOARD	145
DENTAL HYGIENE COMMITTEE OF CALIFORNIA	56	BOARD OF VOCATIONAL NURSING AND	
BUREAU OF ELECTRONIC AND APPLIANCE REPAIR,		PSYCHIATRIC TECHNICIANS	148
HOME FURNISHINGS AND THERMAL INSULATION	59	SECTION 139, EXPENDITURE CATEGORIES,	
STATE BOARD OF GUIDE DOGS FOR THE BLIND	63		
LANDSCAPE ARCHITECTS TECHNICAL COMMITTEE	66	SECTION 139 REPORT	153
MEDICAL BOARD OF CALIFORNIA	70	EXPENDITURE CATEGORIES	165
NATUROPATHIC MEDICINE COMMITTEE	80	FUND CONDITION	168
CALIFORNIA ROARD OF OCCUPATIONAL THERAPY	84	REVENUE SOURCES	171
	MESSAGE FROM THE DIRECTOR  SUPPORT SYSTEM  DCA'S LEADERSHIP TEAM  EXPLANATION OF STATISTICAL INFORMATION  CALIFORNIA BOARD OF ACCOUNTANCY  ACUPUNCTURE BOARD  ARBITRATION CERTIFICATION PROGRAM  CALIFORNIA ARCHITECTS BOARD  CALIFORNIA STATE ATHLETIC COMMISSION  BUREAU OF AUTOMOTIVE REPAIR  BOARD OF BARBERING AND COSMETOLOGY  BOARD OF BEHAVIORAL SCIENCES  CEMETERY AND FUNERAL BUREAU  CONTRACTORS STATE LICENSE BOARD  COURT REPORTERS BOARD OF CALIFORNIA  DENTAL BOARD OF CALIFORNIA  DENTAL HYGIENE COMMITTEE OF CALIFORNIA  BUREAU OF ELECTRONIC AND APPLIANCE REPAIR, HOME FURNISHINGS AND THERMAL INSULATION  STATE BOARD OF GUIDE DOGS FOR THE BLIND  LANDSCAPE ARCHITECTS TECHNICAL COMMITTEE  MEDICAL BOARD OF CALIFORNIA  NATUROPATHIC MEDICINE COMMITTEE	MISSION, VISION, AND VALUES	MESSAGE FROM THE DIRECTOR

#### ABOUT THIS BOOK

Department of Consumer Affairs' Annual Report 2011-12 was designed and edited by DCA's Office of Publications, Design & Editing and printed onsite by DCA's Digital Print Services.



#### **Our Mission**

To protect and serve the interests of California consumers.



#### **Our Vision**

California consumers make informed choices and have access to competent and ethical service providers.

### **Our Values**

As a government agency dedicated to serving the interests of California consumers, the Department of Consumer Affairs values:

#### ACCOUNTABILITY

We are accountable to the people of California and each other as stakeholders. We operate transparently and encourage public participation in our decision-making whenever possible.

#### **EFFICIENCY**

We diligently identify the best ways to deliver high-quality services with the most efficient use of our resources.

#### **EFFECTIVENESS**

We make informed decisions that make a difference and have a positive, measurable impact.

#### INTEGRITY

We are honest, fair, and respectful in our treatment of everyone.

#### CUSTOMER SERVICE

We acknowledge all stakeholders as our customers, listen to them, and take their needs into account.

#### EMPLOYEES

We are an employer of choice and strategically recruit, train, and retain employees. We value and recognize employee contributions and talent.

#### UNITY

We draw strength from our organizational diversity as well as California's ever-changing cultural and economic diversity.



## Message from the Director

I am pleased to present the Fiscal Year 2011-12 Annual Report of the Department of Consumer Affairs (DCA). As a State government agency, DCA's role is to protect and serve California consumers while ensuring a competent and fair marketplace. It is a mission we embrace. It is a mission we value.

DCA has more than 2.8 million licenses, certifications, or approvals in more than 250 categories. The 36 entities that make up DCA set and enforce minimum competency standards for the professions and vocations they regulate, which include nearly all of California's healthcare fields. To enter a DCA-regulated profession, individuals must meet job-specific qualifications and pass State-approved exams before they can be licensed. Candidates must also provide fingerprints and pass a criminal background check before a license is issued.

This report is an overview of the accomplishments of DCA's entities in FY 2011-12 in specific areas.

In 2011-12, DCA staff demonstrated their commitment to California consumers despite severe budgetary constraints.

These dedicated professionals improved enforcement of consumer protection laws and instituted efficiencies that helped people become licensed and enter the workforce quicker, among other achievements.

Here's a look at some of the year's highlights:

### In enforcing laws and protecting the public

DCA continues to post on its Web site regular reports on its progress in meeting enforcement goals. The results have been impressive. Many DCA boards and bureaus boosted their ability to issue citations and fines, streamlined disciplinary processes, and took quicker action to stop licensees whose actions endangered the public.

Examples of DCA's consumer protection efforts:

 The Contractors State License Board joined a coalition of State and Federal agencies to target construction sites as another way to fight the persistent problems of unlicensed contractors who operate in the State's underground economy. .....

- The Medical Board of California implemented a new State law that raised oversight of outpatient surgery centers. As part of that effort, the Board launched a new online database that allows consumers to check details of a surgery center's accreditation.
- The California State Board of Pharmacy became the first pharmacy board in the nation to establish requirements for patientcentered prescription labels that help patients understand their medicine and how to take it properly. The new labels are expected to be a major factor in reducing patient medication errors.

#### In providing information and assistance

Phone agents in DCA's Consumer Information Center handled more than 1 million calls in the fiscal year. Calls to the toll-free hotline were answered in person in under three minutes, on average. CIC employs agents fluent in Spanish and English and, through contract services, provides assistance in more than 177 languages. Phone agents provide information to consumers, help them file a complaint, or refer them to the government agency or other entity best suited to their needs.

#### In getting refunds and saving money

Consumers realized millions of dollars in refunds, reworks, and restitutions thanks to DCA's efforts in the past fiscal year. More than \$10 million came back to consumers

through the Arbitration Certification Program, which administers California's automotive "lemon law." The Bureau of Automotive Repair logged \$4.4 million in savings for consumers, and \$11.3 million in savings was achieved for consumers through the efforts of the Contractors State License Board.

#### In streamlining access and services

Work continued in 2011-12 on BreEZe, DCA's new computer system which will replace long-outdated systems and be a single, centralized source for managing and tracking license holders and applicants. BreEZe will serve the public and licensees by improving online access to important information and simplifying tasks such as address changes, license renewals, verifying licenses, and more. BreEZe will launch in 2013, and will be the largest licensing system of its kind in the world.

There is much we are proud of in this year's *Annual Report*, but we know that the job of ensuring a fair marketplace and competent providers of goods and services is never ending. We invite you to explore our services and the professions we license, and call us if we can help. Our mission continues. Its value endures.

DENISE D. BROWN, DIRECTOR DEPARTMENT OF CONSUMER AFFAIRS

Denise D. Brown

# DCA's Support System

DCA's boards, bureaus, and other entities are supported by a dedicated and talented staff of legal, technical, and administrative professionals. These professionals provide a wide range of support services including human resources, information technology, investigations, professional examinations, training, strategic planning, accounting, and more. In addition, DCA's Consumer Information Center serves consumers and licensees with helpful information and referrals on a wide range of consumer-related topics.

## HERE IS A LOOK AT SOME OF DCA SUPPORT DIVISIONS AND WHAT THEY DO.

**THE OFFICE OF ADMINISTRATIVE SERVICES** provides accounting, business, personnel, and budget services. It consists of Business Services, Human Resources, and Fiscal Operations. Business Services ensures that DCA entities promote sound business decisions and practices in contracting and purchasing goods and services. It also manages DCA's many facilities, vehicle fleet, emergency response, and its mailroom, copying, and imaging services. Human Resources provides personnel-related support for employees within DCA. Fiscal Operations provides budget, accounting, and central cashiering services.

**THE OFFICE OF INFORMATION SERVICES** directs and manages information technology for all of DCA. It consists of Applications Services, Enterprise Technology Services, Infrastructure Services, Client Services, Enterprise Project Services, and

the Information Security Office. Application Services maintains the Consumer Affairs System and the Applicant Tracking System databases that form the core of DCA's business processes. Enterprise Technology maintains and supports DCA's UNIX/Wide Area Network as well as the Internet and intranet sites, and maintains the enterprise architecture. Infrastructure Services maintains the desktop and network services and phone services. Client Services provides public sales (licensee information), customer liaison, and production support. It includes the Family Support Unit, which maintains systems that handle limited license holds related to child support systems, and the service desk. Enterprise Project Services provides project management assistance and control agency liaison services, oversees the OIS change management and release process, manages the BreEZe project that will replace the DCA legacy systems, and is implementing IT Governance. The Information Security Office establishes the IT security and data privacy policies, maintains the business continuity planning process, investigates IT security breaches, and acts as the liaison to the State Information Technology Agency in matters related to the IT security of DCA.

**THE COMPLAINT RESOLUTION PROGRAM** helps resolve complaints that consumers have filed after experiencing difficulty or disappointment in the California marketplace.

**THE CONSUMER INFORMATION CENTER** is DCA's information resource center for consumers and licensees. Through its Call Center and Correspondence Unit, CIC provides consumers and licensees with user-friendly information and identifies for them the government agency or community organization that can best address their needs. In 2011-12, CIC received more than 1 million calls; all were answered within an average of three minutes. The Correspondence Unit responds to e-mail and letters sent into the Department. In FY 2011-12, the Correspondence Unit responded to nearly 10,000 letters and e-mails. Staff members answer e-mails within one to two business days, and respond to letters within 25 days.

**THE EQUAL EMPLOYMENT OPPORTUNITY OFFICE** promotes equal employment opportunity. The EEO Office also promotes affirmative action for people with disabilities and works to prevent and eliminate discriminatory practices through policy implementation, training, education, and outreach.

**THE DIVISION OF INVESTIGATION** is the law enforcement and investigative branch of DCA. It is the only entity within DCA that employs peace officers. DOI staff strive to provide timely, objective, and cost-effective investigations regarding allegations of misconduct by licensees of client agencies, and to develop information for filing criminal, administrative, and civil actions on behalf of DCA agencies. DOI field investigations frequently involve allegations of the illegal use and theft of drugs, sexual misconduct, quality-of-care issues, and unlicensed activity. Within the DOI is the Special Operations Unit which is responsible for workplace security and employee safety.

THE LEGAL DIVISION includes the Legal Office, the Legal Services Unit, and the Administrative Unit. These units provide legal services to the Department's Executive staff and to all DCA entities. The Legal Office serves as in-house counsel for the Director as well as the boards, bureaus, programs, and other entities of DCA. Its lawyers provide legal analysis and opinions on laws, issues, proposed legislation, government contracts, employer-employee matters, the Open Meetings Act, the Public Records Act, and the Information Practices Act. The Legal Services Unit counsels the Director in carrying out the consumer mandates of the Consumer Affairs Act. This unit created and maintains several consumer handbooks and guides, including California Tenants: A Guide to Residential Tenants' and Landlords' Rights and Responsibilities; The Small Claims Court: A Guide to Its Practical Use; and more than 30 consumer-related legal guides. The Administrative Unit provides in-house counsel to the Department's administrative divisions and Division of Investigation and represents DCA before the State Personnel Board and the Department of Personnel Administration.

#### THE LEGISLATIVE AND POLICY REVIEW DIVISION serves as the

Department's resource on legislative, policy, and regulatory matters, representing DCA's positions on these matters before the Legislature. The Division monitors and analyzes legislative bills on consumer issues, reviews proposed regulation packages, and provides substantive policy consultation and review on various issues throughout DCA and its entities. Division staff also advise the Director on public policy affecting consumers, as well as on any proposed regulations that impact the public health, safety, and welfare of Californians. Division staff attend all board and bureau meetings to identify, analyze, and monitor policy issues, as well as other matters of interest.

#### THE OFFICE OF PROFESSIONAL EXAMINATION SERVICES provides

professional expertise in examination validation services to DCA's boards, bureaus, and committees. The office also provides analytical and consultative services for all aspects of the examination validation process, including occupational analyses, examination construction, passing score methodology, statistical analyses, and administration. OPES follows the highest technical and professional standards in the industry and is committed to ensuring that licensing examinations are psychometrically sound, job-related, and legally defensible. OPES also oversees the Department's master contract for computer-based testing administration.

**THE OFFICE OF PUBLIC AFFAIRS** creates and executes strategic media and communications plans for DCA, proactively provides news media with information of interest to consumers, and responds to media inquiries. OPA alerts media to unlicensed activity sweeps and continues to support the Bureau of Automotive Repair.

THE OFFICE OF PUBLICATIONS, DESIGN & EDITING designs, edits, updates, and distributes more than 200 consumer publications produced by DCA's various entities and by its Executive Office. PDE supports DCA's licensees by producing and publishing online newsletters for many of its boards and bureaus, and supports DCA staff by producing a monthly online newsletter for employees. PDE staff also write, edit, design, and distribute DCA's award-winning quarterly magazine, Consumer Connection.

**SOLID TRAINING SOLUTIONS** supports the development of all DCA employees through the design, delivery, evaluation, and administration of training and education programs. Its mission is to develop and manage a centralized program for training, education, and human resources development which ensures a skilled workforce that can meet DCA's strategic objectives. In addition, SOLID offers services such as strategic planning assistance and process improvement.

## DCA's **Leadership Team**



**DENISE BROWN** 

Director

Denise was appointed by Governor Edmund G. Brown Jr. on January 9, 2012. As Director, she oversees the nearly 40 regulatory entities and other divisions within the Department. She has more than 30 years of service with DCA and, during that time, has held numerous positions within the Department and its various boards.



**AWET KIDANE** 

Chief Deputy Director

Awet was appointed in January 2012. As Chief Deputy Director, Awet oversees the internal operations of the Department. Before being appointed to DCA, he served in various positions in the State Legislature, where he was a chief of staff, a senior advisor, and a consultant.



#### REICHEL EVERHART

Deputy Director, Board Relations

Reichel was appointed in January 2012 after having spent a year as Senior Advisor to the Director. She is the Department's primary liaison with its constituent Boards, Bureaus, Committees, Programs, and Commission.



#### **SONIA HUESTIS**

Deputy Director, Bureau Relations



Sonia was appointed on June 21, 2012. Before coming to DCA, she had served in several positions within the California State Controller's Office, including Section Chief for the Operations Support Unit, Staff Services Manager II for the Unclaimed Property Systems Replacement Project, Staff Services Manager I in the Reporting Services Unit, and Staff Services Analyst.



**AMY COX-O'FARRELL** 

Deputy Director, Office of Information Services

.....

Amy was appointed in February 2012. She oversees all of DCA's IT and telecommunications services. She has been in State service for more than 30 years and has held numerous positions within DCA.



#### **DOREATHEA JOHNSON**

Deputy Director, Legal Affairs Division

Doreathea was appointed in 2000 and reappointed in 2004. She directs the activities of the Department's Legal Affairs Division and advises the Director, the Department's executive staff, and the staff and executive officers of DCA's regulatory entities.

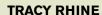


#### **SANDRA MAYORGA**

Deputy Director, Office of Administrative Services



Sandra oversees administrative functions within DCA, including Human Resources, Business Services, Accounting, Fiscal Operations, SOLID Training Solutions, and the Office of Professional Examination Services. In her 30 years of State service, she has worked for the Attorney General's Office, Caltrans, the Department of Insurance, and the Department of Consumer Affairs.



Deputy Director, Legislative and Policy Review Division

Tracy was appointed in March 2012, having previously served as the Assistant Executive Officer for the Board of Behavioral Sciences. Before coming to DCA, she served as a consultant to the California State Assembly Committee on Business, Professions and Consumer Protection from 2005 to 2008 and as a consultant to the Speaker's Office of Member Services from 2002 to 2005. She was a graduate research assistant in the Governor's Office of Innovation in 2002 and a program coordinator at Changing Courses from 1988 to 2001.



#### **TOMASA DUEÑAS**

Assistant Deputy Director, Legislative and Policy Review Division

Tomasa was appointed on April 23, 2012. She had served as legislative director for Assemblymember V. Manuel Perez since 2011 and was legislative aide for Senator Jenny Oropeza from 2007 to 2010.

## **Overview of Statistical Information**

DCA's regulatory boards and bureaus protect the public by licensing, registering, certifying, or approving individuals or businesses in various professions. These entities also investigate complaints and discipline license holders who violate practice requirements.

In this Annual Report, each DCA entity notes its accomplishments and significant new laws or regulations for the 2011-12 fiscal year.

Tables that follow summarize the licensing and enforcement activities of each entity. Boards and bureaus vary in the data they report because they are governed by different laws. Therefore, not all categories of data apply to all programs. If a particular category does not apply, the table will indicate that.

Here is an overview of the information included.

#### **STAFF**

The number of civil service positions and the number of exempt positions approved in the State budget (including vacancies). Exempt employees are executive-level personnel (usually an executive officer or a bureau chief) appointed by the board, the DCA Director, or the Governor.

#### **BOARD MEMBERSHIP**

Boards are semiautonomous entities. Members of a board are usually split between people representing the profession and people representing the public. Board members are appointed by the Governor, the Senate Rules Committee, or the Speaker of the Assembly. The number of board members, who they represent, and who appoints them is set in State law. Membership on a DCA board is not a salaried position. Those who serve receive a small

stipend and travel expenses to attend meetings. More information about board membership can be found by visiting the DCA Online Board Member Resource Center at www.dcaboardmembers.ca.gov.

#### **BUREAU ADVISORY COMMITTEE MEMBERSHIP**

Bureaus, committees, programs, and commissions are under the direct control of the Department of Consumer Affairs, but may have an advisory committee made up of professionals and public members.

#### STRATEGIC PLAN

Each DCA entity is expected to have its own strategic plan that outlines its mission, vision, and goals. The date listed is the date each entity adopted its strategic plan.

#### **LICENSES**

The total number of licenses, permits, certificates, and approvals granted by each entity during the fiscal year. Totals for each type of license or permit can be found in the Summary of Licensing Activity.

#### **SUMMARY OF LICENSING ACTIVITY**

#### **INITIAL LICENSES/CERTIFICATES/PERMITS**

The number of initial applications, the number of licenses issued, and the number of licenses renewed.

#### LICENSING POPULATION BY TYPE

How many licenses, certificates, or permits each entity has as of the end of the fiscal year. Listed by type.

#### **RENEWAL AND CONTINUING EDUCATION**

How often a license must be renewed and how many hours of continuing education, if any, are required for renewal.

#### **EXAM RESULTS**

The number of candidates who passed or failed an exam for licensure.

#### SUMMARY OF ENFORCEMENT ACTIVITY

#### **CONSUMER COMPLAINTS-INTAKE**

These include complaints from the public, government, law enforcement, licensed professional groups, internal, others, or anonymous. A complaint is defined as, "an allegation or inquiry from any source indicating a probable violation of any law, rule, or order of any regulatory agency, including violations of the Business and Professions Code relating to businesses and professions licensed by any agency of the Department of Consumer Affairs."

#### **CONVICTION/ARREST NOTIFICATION COMPLAINTS**

Convictions, applicant-reported convictions, or subsequent arrests are listed. "Pending" includes all conviction/arrest notification complaints pending at the end of the fiscal year regardless of the date the complaint was received.

#### **INSPECTIONS (IF APPLICABLE)**

The total number of enforcement inspections conducted during the fiscal year. The total includes initial, routine, complaint-driven, and follow-up inspections and the number of citations issued as a result of an inspection.

#### **INVESTIGATIONS**

An investigation is defined as the collection and verification of facts to determine jurisdiction and potential violations of law. Investigations begin as soon as they are assigned. The number includes desk investigations and field investigations.

### NUMBER OF DAYS TO COMPLETE INTAKE AND INVESTIGATIONS

The timeline begins from the date the complaint was received to the date the investigation was closed, plus the average number of days to complete intake and investigation.

#### **CITATIONS AND FINES**

These numbers show citations issued with or without an administrative fine, and citations withdrawn or dismissed. The average refers to the average number of days from the date the complaint was received to the date a citation was issued.

#### **TOTAL AMOUNT OF FINES**

Amount assessed, reduced, and collected.

#### **CRIMINAL/CIVIL ACTIONS**

These are referrals to or filings by a District Attorney or City Attorney for criminal or civil action. These may include misdemeanor citations. A referral may be made both to the District Attorney and the Office of the Attorney General and will be reflected in both categories.

### OFFICE OF THE ATTORNEY GENERAL/ DISCIPLINARY ACTIONS

Complaints and investigations in which the evidence and facts have substantiated a violation of the law are referred to the Attorney General for disciplinary action. Outcomes of disciplinary action may affect the status of a professional's license.

### NUMBER OF DAYS TO COMPLETE ATTORNEY GENERAL (AG) CASES

This table refers to the number of closed cases in the previous table. The timeline covers the date the complaint was received to the date the order became effective.

#### FORMAL ACTIONS FILED/WITHDRAWN/DISMISSED

All actions filed, withdrawn, or dismissed during the year.

#### **ADMINISTRATIVE OUTCOMES/FINAL ORDERS**

Disciplinary action taken in the cases closed by the Attorney General.

### PETITION FOR MODIFICATION OR TERMINATION OF PROBATION

Outcome of petitions by licensees to reduce terms and conditions of probation or to terminate probation early.

### PETITION FOR REINSTATEMENT OF REVOKED LICENSE/REGISTRATION/CERTIFICATION

The outcome of those requests.

#### **COST RECOVERY TO DCA**

Total dollar amount of administrative costs ordered repaid to DCA. Costs ordered may never be received.

#### CONSUMER RESTITUTION TO CONSUMERS/ REFUNDS/SAVINGS (IF APPLICABLE)

The total of court-ordered restitution to consumers as a result of mediation efforts. In some instances, services were performed without charge to the consumer, a consumer's bill was reduced, or a product was returned or exchanged.

#### CALIFORNIA BOARD OF ACCOUNTANCY

## Accountancy

Licenses and regulates accountants and accountancy firms.

STAFF:

83.5 civil service positions; 1 exempt

LICENSES:

89,966

**BOARD MEMBERSHIP:** 

7 licensees; 4 public representatives

STRATEGIC PLAN ADOPTED:

**July 2009** 

www.dca.ca.gov/cba



#### **MAJOR ACCOMPLISHMENTS**

- Added a link on the Board's Web site to CPA Verify, which allows consumers to verify the license of a Certified Public Accountant (CPA) licensed in 28 participating states outside of California.
- Revised and updated Consumer Assistance booklet.
- Added Peer Review Reporting Video to Web site.

#### **MAJOR NEW LEGISLATION OR REGULATIONS**

- Senate Bill 543, Price (Chapter 448, Statutes of 2011) extends the Board's sunset date to January 1, 2016, and makes the Board's Peer Review Program permanent.
- Assembly Bill 431, Ma (Chapter 395, Statutes of 2011) authorizes the Board to establish a retired status for CPAs who are not actively engaged in public accountancy.
- Senate Bill 773, Negrete McLeod (Chapter 344, Statutes of 2011)
  codifies the 10 semester units of ethics study required for licensure
  starting in January 2014. This, along with accounting study regulations,
  will define the 30 semester hours of additional education that will be
  required for CPA licensure starting in 2014.
- Senate Bill 306, De Léon (Chapter 445, Statutes of 2011) makes the Practice Privilege Safe Harbor period permanent. Also establishes a licensing exemption for certain out-of-state licensees practicing under very specific conditions in California.

Initial Licenses/Certificates/Permits			
TYPE	APPS RECEIVED	ISSUED	RENEWED
INDIVIDUAL	3,594	3,241	38,329
PUBLIC ACCOUNTANT	0	0	20
CORPORATION	223	223	1,654
PARTNERSHIP	106	106	653
FICTITIOUS NAME PERMIT	156	156	96

Licensing Population by Type			
ТҮРЕ	CERTIFICATES/ PERMITS	LICENSES/ REGISTRATIONS	APPROVALS
INDIVIDUAL	N/A	84,712	N/A
PUBLIC ACCOUNTANT	N/A	122	N/A
CORPORATION	N/A	3,718	N/A
PARTNERSHIP	N/A	1,414	N/A
FICTITIOUS NAME PERMIT	1,535	N/A	N/A

Renewal and Continuing Education		
ТҮРЕ	FREQUENCY OF RENEWAL	NUMBER CE HOURS REQUIRED EACH CYCLE
CPA - INDIVIDUAL	EVERY 2 YEARS	80
PA - PUBLIC ACCOUNTANT	EVERY 2 YEARS	80
CPA - CORPORATION	EVERY 2 YEARS	0
CPA - PARTNERSHIP	EVERY 2 YEARS	0
CPA - FICTITIOUS NAME PERMIT	EVERY 5 YEARS	0

Exams		
PASS	FAIL	TOTAL
3,434*		

<sup>\*</sup> This number represents the total number of candidates who passed their final section of the Uniform CPA Examination (CPA Exam). The CPA Exam consists of four sections - Auditing and Attestation, Business Environment and Concepts, Financial Accounting and Reporting, and Regulation. The CPA Exam is computerized and candidates sit for each section individually. Once a candidate successfully completes one section of the CPA Exam, the candidate must then pass the remaining sections of the CPA Exam within 18 months to pass the CPA Exam. The California Board of Accountancy does not currently have the capability to provide the number of candidates who failed the CPA Exam during FY 11/12.

#### **Summary of Enforcement Activity**

Consumer Complaints-Intake	
1,765	RECEIVED
174	CLOSED WITHOUT REFERRAL FOR INVESTIGATION
1,600	REFERRED FOR INVESTIGATION
9	PENDING

Conviction/Arrest Notification Complaints	
146	RECEIVED
146	CLOSED/REFERRED FOR INVESTIGATION
3	PENDING

## Inspections NOT APPLICABLE TO THIS PROGRAM

Investigations	
1,626	OPENED
1,525	CLOSED
439	PENDING

Number of I	Number of Days to Complete Intake and Investigations		
1,201	UP TO 90 DAYS		
105	91 TO 180 DAYS		
105	181 DAYS TO 1 YEAR		
92	1 TO 2 YEARS		
17	2 TO 3 YEARS		
5	OVER 3 YEARS		
85	AVERAGE NUMBER OF DAYS TO COMPLETE AN INVESTIGATION		

Citations and Fines	
908	ISSUED
908	ISSUED WITH A FINE
111	WITHDRAWN
0	DISMISSED
22	AVERAGE NUMBER OF DAYS TO ISSUE A CITATION AND FINE

Total Amount of Fines	
\$255,350	ASSESSED
\$40,750	REDUCED
\$95,200	COLLECTED

Criminal/Civil Actions	
0	REFERRALS FOR CRIMINAL/CIVIL ACTION
0	CRIMINAL ACTIONS FILED
0	CIVIL ACTIONS FILED

Office of the Attorney General/Disciplinary Actions		
50	CASES OPENED/INITIATED	
26	CASES CLOSED	
54	CASES PENDING	

Number of Days to Complete AG Cases		
1	1 YEAR	
9	1 TO 2 YEARS	
10	2 TO 3 YEARS	
5	3 TO 4 YEARS	
1	OVER 4 YEARS	
867	867 AVERAGE NUMBER OF DAYS TO IMPOSE DISCIPLINE	

Formal Actions Filed/Withdrawn/Dismissed		
2	STATEMENTS OF ISSUES FILED	
37	ACCUSATIONS FILED	
1	RESTRAINING/RESTRICTION/SUSPENSION ORDERS GRANTED	
0	STATEMENTS OF ISSUES WITHDRAWN/DISMISSED	
0	ACCUSATIONS WITHDRAWN/DISMISSED	

Administrative Outcomes/Final Orders		
0	LICENSE APPLICATIONS DENIED	
3	REVOCATION	
1	SURRENDER OF LICENSE	
7	PROBATION WITH SUSPENSION	
0	SUSPENSION ONLY	
10	PROBATION ONLY	
0	PUBLIC REPRIMAND	
4	OTHER DECISIONS	

## Petitions to Revoke Probation Filed/Petitions and Accusations to Revoke Probation Filed 1 TOTAL NUMBER FILED

Subsequent Disciplinary—Administrative Outcomes/ Final Orders		
1	REVOCATION	
0	SURRENDER OF LICENSE	
0	PROBATION WITH SUSPENSION	
0	SUSPENSION ONLY	
0	PROBATION ONLY	
0	PUBLIC REPRIMAND	
0	OTHER DECISIONS	

Petition for Modification or Termination of Probation		
0	GRANTED	
0	DENIED	
0	TOTAL	

Petition for Reinstatement of Revoked License/ Registration/Certification		
2	GRANTED	
3	DENIED	
5	TOTAL	

Cost Recovery to DCA	
\$705,407	ORDERED
\$607,192	COLLECTED

Consumer Restitution to Consumers/Refunds/Savings		
\$0	RESTITUTION ORDERED	
\$0	AMOUNT REFUNDED	
\$0	REWORK AT NO CHARGE	
\$0	ADJUSTMENTS IN MONEY OWED/PRODUCT RETURNED/EXCHANGED	
\$0	TOTAL SAVINGS ACHIEVED FOR CONSUMERS	



#### ACUPUCTURE BOARD

## Acupuncture

Licenses and regulates acupuncture practitioners.

#### STAFF:

8.5 civil service positions;1 exempt

LICENSES:

12,297

**BOARD MEMBERSHIP:** 

3 licensees; 4 public representatives

STRATEGIC PLAN ADOPTED:

March 2007

www.acupuncture.ca.gov



#### **MAJOR ACCOMPLISHMENTS**

 Approved the use of live streaming webinars for the 50 hours of continuing education required for license renewal. The change is expected to save licensees money they would have spent on travel, lodging, and other expenses to attend courses in person.

Initial Licenses/Certificates/Permits			
TYPE	APPS RECEIVED	ISSUED	RENEWED
ACUPUNCTURE LICENSE	149	121	6,130

Licensing Population by Type			
ТҮРЕ	CERTIFCATES/ PERMITS	LICENSES/ REGISTRATIONS	APPROVALS
ACUPUNCTURE LICENSE	0	12,260	0
ACUPUNCTURE SCHOOLS	0	0	37

Renewal and Continuing Education			
ТҮРЕ	FREQUENCY OF RENEWAL	NUMBER CE HOURS REQUIRED EACH CYCLE	
ACUPUNCTURE LICENSE	EVERY 2 YEARS	50 HOURS	

Exams		
PASS	FAIL	TOTAL
586	410	996

#### **Summary of Enforcement Activity**

Consumer Complaints-Intake	
62	RECEIVED
9	CLOSED WITHOUT REFERRAL FOR INVESTIGATION
56	REFERRED FOR INVESTIGATION
0	PENDING

Conviction/Arrest Notification Complaints	
39	RECEIVED
42	CLOSED/REFERRED FOR INVESTIGATION
1	PENDING

Inspections	
	NOT APPLICABLE TO THIS PROGRAM

Investigations	
93	OPENED
152	CLOSED
43	PENDING

Number of I	Number of Days to Complete Intake and Investigations	
54	UP TO 90 DAYS	
37	91 TO 180 DAYS	
42	181 DAYS TO 1 YEAR	
18	1 TO 2 YEARS	
1	2 TO 3 YEARS	
0	OVER 3 YEARS	
164	AVERAGE NUMBER OF DAYS TO COMPLETE INTAKE AND INVESTIGATION	

Citations and Fines	
14	ISSUED
12	ISSUED WITH A FINE
1	WITHDRAWN
2	DISMISSED
238	AVERAGE NUMBER OF DAYS TO ISSUE A CITATION AND FINE

Total Amount of Fines	
\$3,350	ASSESSED .
N/A	REDUCED
\$9,812	COLLECTED

Criminal/Civil Actions	
N/A	REFERRALS FOR CRIMINAL/CIVIL ACTION
1	CRIMINAL ACTIONS FILED
0	CIVIL ACTIONS FILED

Office of the Attorney General/Disciplinary Actions	
19	CASES OPENED/INITIATED
5	CASES CLOSED
24	CASES PENDING

Number of Days to Complete AG Cases	
1	1 YEAR
1	1 TO 2 YEARS
2	2 TO 3 YEARS
1	3 TO 4 YEARS
0	OVER 4 YEARS
801	AVERAGE NUMBER OF DAYS TO IMPOSE DISCIPLINE

Formal Actions Filed/Withdrawn/Dismissed	
1	STATEMENTS OF ISSUES FILED
21	ACCUSATIONS FILED
0	RESTRAINING/RESTRICTION/SUSPENSION ORDERS GRANTED
1	STATEMENTS OF ISSUES WITHDRAWN/DISMISSED
0	ACCUSATIONS WITHDRAWN/DISMISSED

Administrative Outcomes/Final Orders		
2	LICENSE APPLICATIONS DENIED	
13	REVOCATION	
5	SURRENDER OF LICENSE	
0	PROBATION WITH SUSPENSION	
0	SUSPENSION ONLY	
0	O PROBATION ONLY	
0	O PUBLIC REPRIMAND	
1	OTHER DECISIONS	

## Petitions to Revoke Probation Filed/Petitions and Accusations to Revoke Probation Filed 1 TOTAL NUMBER FILED

	Subsequent Disciplinary—Administrative Outcomes/ Final Orders		
1	REVOCATION		
5	SURRENDER OF LICENSE		
0	PROBATION WITH SUSPENSION		
0	SUSPENSION ONLY		
0	PROBATION ONLY		
0	PUBLIC REPRIMAND		
0	OTHER DECISIONS		

Petition for Penalty Relief	
0	GRANTED
1	DENIED
1	TOTAL

Petition for Reinstatement of Revoked License/ Registration/Certification		
0	GRANTED	
3	3 DENIED	
3	TOTAL	

Cost Recovery to DCA	
N/A	ORDERED .
\$26,980 COLLECTED	

Consumer F	Consumer Restitution to Consumers/Refunds/Savings		
N/A	RESTITUTION ORDERED		
N/A	AMOUNT REFUNDED		
N/A	REWORK AT NO CHARGE		
N/A	ADJUSTMENTS IN MONEY OWED/PRODUCT RETURNED/EXCHANGED		
N/A	TOTAL SAVINGS ACHIEVED FOR CONSUMERS		

#### ARBITRATION CERTIFICATION PROGRAM

## **Arbitration Certification**

Certifies and monitors third-party arbitration programs of participating automobile manufacturers to ensure that they comply with California law on new vehicle warranties and State-certified arbitration programs.

STAFF:

8 civil service positions

**CERTIFICATIONS:** 

24

STRATEGIC PLAN ADOPTED:

January 2012

www.dca.ca.gov/acp www.LemonLaw.ca.gov



#### **MAJOR ACCOMPLISHMENTS**

- Facilitated the return of approximately \$10 million to consumers in refunds, replacement vehicles, extended service contracts, and repairs by State-certified arbitration programs.
- Approved the joint certification applications of four manufacturers,
  Ferrari North America and Maserati North America, and their selected
  arbitration program, the BBB Auto Line; American Honda Motor
  Company, Inc., and its selected arbitration program, the California
  Dispute Settlement Program; and Workhorse Custom Chassis LLC and
  its selected arbitration program, the Consumer Arbitration Program for
  Motor Vehicles.
- · Audited 235 dealerships.
- Sponsored a national webcast for State-certified third-party program administrators and vehicle manufacturers to understand California regulations and continued certification, and to enhance the partnership of the ACP with the industry it oversees.
- Created social media presence on Facebook and Twitter, plus created another Web domain name, www.LemonLaw.ca.gov, to help consumers more easily identify the agency associated with the State's lemon law program

Initial Licenses/Certificates/Permits Received, Issued and Renewed This Fiscal Year			
LICENSE NAME	APPS RECEIVED	ISSUED	RENEWED
CERTIFICATION OF ARBITRATION PROGRAM	4	4	N/A

Active Licenses by License Category			
LICENSE NAME	CERTIFICATES/ PERMITS	LICENSES/ REGISTRATIONS	APPROVALS
CERTIFICATION OF ARBITRATION PROGRAM	24	N/A	N/A

License Renewal and Continuing Education		
LICENSE NAME	FREQUENCY OF RENEWAL	NUMBER CE HOURS
		REQUIRED EACH CYCLE
NOT APPLICABLE TO THIS PROGRAM		

#### **Summary of Enforcement Activity**

Complaints		
68 TOTAL COMPLAINTS RECEIVED		
68	COMPLAINTS CLOSED	
0	O COMPLAINTS REFERRED FOR INVESTIGATION	
0	COMPLAINTS PENDING	

Convictions and Arrest Notifications
NOT APPLICABLE TO THIS PROGRAM

Investigations
NOT APPLICABLE TO THIS PROGRAM

Formal Actions Filed	
NOT APPLICABLE TO THIS PROGRAM	

Citations And Fines	
NOT APPLICABLE TO THIS PROGRAM	

#### **Summary of Enforcement Activity**

Inspections	/Audits
10	TOTAL NUMBER OF INSPECTIONS
N/A	INSPECTION CITATIONS ISSUED

## Petition for Modification or Termination of Probation NOT APPLICABLE TO THIS PROGRAM


Petition for Reinstatement of Revoked License/ Registration/Certification
NOT APPLICABLE TO THIS PROGRAM

## Administrative Outcomes/Final Orders NOT APPLICABLE TO THIS PROGRAM

Cost Recovery		
N/A	AMOUNT OF ORDERED TO DCA	
N/A	TOTAL AMOUNT COLLECTED:	
N/A	AMOUNT OF COURT ORDERED RESTITUTION TO CONSUMERS	
\$10,000,000	AMOUNT REFUNDED TO CONSUMERS	
N/A	REWORK AT NO CHARGE	
N/A	ADJUSTMENTS IN MONEY OWED/PRODUCT RETURNED/EXCHANGED	
\$10,000,000	TOTAL SAVINGS ACHIEVED FOR CONSUMERS	

Timeline for Disposition of Investigations
NOT APPLICABLE TO THIS PROGRAM





#### CALIFORNIA ARCHITECTS BOARD

## **Architects**

Licenses and regulates architects who practice in California.

STAFF:

24.4 civil service positions, 1 exempt

LICENSES:

20,181

**BOARD MEMBERSHIP:** 

5 licensees, 5 public representatives

STRATEGIC PLAN ADOPTED:

March 2012

www.cab.ca.gov

#### **MAJOR ACCOMPLISHMENTS**

- Completed sunset review with no findings or recommendations from the Legislature. Legislation extending the Board's sunset date to 2016 was passed.
- Began issuing California Supplemental Examination score reports onsite at the end of a candidate's exam. This action will reduce the time from examination to licensure.
- Approved regulations to repeal the Comprehensive Intern Development Program, further streamlining the licensure process.
- Improved caseload statistics for enforcement program by 33 percent, meeting established guidelines.

#### **MAJOR NEW LEGISLATION OR REGULATIONS**

 California Code of Regulations sections 109 (Filing of Applications), 117 (Experience Evaluation), and 121 (Form of Examinations, Reciprocity) clarify and provides consistency with how these items are referenced in the regulations. Also strikes entry point language for the Intern Development Program.

Initial Licenses/Certificates/Permits			
TYPE	APPS RECEIVED	ISSUED	RENEWED
C-ARCHITECTS	620	638	12,068

Licensing Population by Type			
TYPE	CERTIFICATES/ PERMITS	LICENSES/ REGISTRATIONS	APPROVALS
C-ARCHITECTS	0	20,181	0

Renewal and Continuing Education				
TYPE	FREQUENCY OF RENEWAL	NUMBER CE HOURS REQUIRED EACH CYCLE		
C-ARCHITECTS	EVERY TWO YEARS	5		

Exam Results	Exam Results		
EXAM TITLE	PASS	FAIL	TOTAL
BUILDING DESIGN AND CONSTRUCTION SYSTEMS	346	306	652
BUILDING SYSTEMS	376	269	645
CONSTRUCTION DOCUMENTS AND SERVICES	477	302	779
PROGRAMMING, PLANNING, AND PRACTICE	480	407	887
SCHEMATIC DESIGN	521	218	739
SITE PLANNING AND DESIGN	490	261	751
STRUCTURAL SYSTEMS	468	187	655
CALIFORNIA SUPPLEMENTAL EXAMINATION	535	380	915
TOTALS	3,693	2,330	6,023

#### **Summary of Enforcement Activity**

Consumer Complaints-Intake	
228	RECEIVED
0	CLOSED WITHOUT REFERRAL FOR INVESTIGATION
228	REFERRED FOR INVESTIGATION
0	PENDING

Conviction/Arrest Notification Complaints	
0	RECEIVED
0	CLOSED/REFERRED FOR INVESTIGATION
0	PENDING

## Inspections NOT APPLICABLE TO THIS PROGRAM

Investigations	
228	OPENED
281	CLOSED
67	PENDING

Number of	Number of Days to Complete Intake and Investigations	
144	UP TO 90 DAYS	
48	91 TO 180 DAYS	
66	181 DAYS TO 1 YEAR	
22	1 TO 2 YEARS	
1	2 TO 3 YEARS	
0	OVER 3 YEARS	
146	AVERAGE NUMBER OF DAYS TO COMPLETE INTAKE AND INVESTIGATIONS	

Citations and Fines	
26	ISSUED
26	ISSUED WITH A FINE
5	WITHDRAWN
2	DISMISSED
268	AVERAGE NUMBER OF DAYS TO COMPLETE A CITATION AND FINE

Total Amount of Fines	
\$55,250	ASSESSED
\$7,750	REDUCED
\$22,022	COLLECTED

Criminal/Civil Actions	
1	REFERRALS FOR CRIMINAL/CIVIL ACTION
0	CRIMINAL ACTIONS FILED
0	CIVIL ACTIONS FILED

Office of the Attorney General/Disciplinary Actions	
2	CASES OPENED/INITIATED
3	CASES CLOSED
1	CASES PENDING

Number of I	Number of Days to Complete AG Cases	
1	1 YEAR	
0	1 TO 2 YEARS	
1	2 TO 3 YEARS	
0	3 TO 4 YEARS	
1	OVER 4 YEARS	
850	AVERAGE NUMBER OF DAYS TO IMPOSE DISCIPLINE	

Formal Action	Formal Actions Filed/Withdrawn/Dismissed	
1	STATEMENTS OF ISSUES FILED	
1	ACCUSATIONS FILED	
0	RESTRAINING/RESTRICTION/SUSPENSION ORDERS GRANTED	
0	STATEMENTS OF ISSUES WITHDRAWN/DISMISSED	
0	ACCUSATIONS WITHDRAWN/DISMISSED	

Administrative Outcomes/Final Orders	
0	LICENSE APPLICATIONS DENIED
1	REVOCATION
0	SURRENDER OF LICENSE
0	PROBATION WITH SUSPENSION
0	SUSPENSION ONLY
2	PROBATION ONLY
0	PUBLIC REPRIMAND
0	OTHER DECISIONS

## Petitions to Revoke Probation Filed/Petitions and Accusations to Revoke Probation Filed 0 TOTAL NUMBER FILED

Subsequent Disciplinary—Administrative Outcomes/ Final Orders	
0	REVOCATION
0	SURRENDER OF LICENSE
0	PROBATION WITH SUSPENSION
0	SUSPENSION ONLY
0	PROBATION ONLY
0	PUBLIC REPRIMAND
0	OTHER DECISIONS

Petition for Modification or Termination of Probation	
0	GRANTED
0	DENIED
0	TOTAL

Petition for Reinstatement of Revoked License/ Registration/Certification	
0	GRANTED
0	DENIED
0	TOTAL

Cost Recovery to DCA	
\$3,350	ORDERED
\$9,375	COLLECTED

Consumer Restitution to Consumers/Refunds/Savings		
\$226,775	RESTITUTION ORDERED	
\$0	AMOUNT REFUNDED	
\$0	REWORK AT NO CHARGE	
\$0	ADJUSTMENTS IN MONEY OWED/PRODUCT RETURNED/EXCHANGED	
\$226,775	TOTAL SAVINGS ACHIEVED FOR CONSUMERS	

#### CALIFORNIA STATE ATHLETIC COMMISSION

## **Athletic Commission**

Licenses and regulates boxing, kickboxing, and mixed-martial arts by licensing all participants and supervising the events. Also administers the Professional Boxer's Pension Plan.

#### STAFF:

7 civil service positions; 1 exempt

LICENSES:

2,894

**COMMISSION MEMBERSHIP:** 

7 public represenatives

STRATEGIC PLAN ADOPTED:

September 2010

www.dca.ca.gov/csac



#### **MAJOR NEW LEGISLATION OR REGULATIONS**

- Amended Title 4, Division 2, section 399 of the California Code of Regulations to change the procedure when a license is denied or revoked.
- Adopted Title 4, Division 2, section 511 of the California Code of Regulations to set the number of scheduled rounds for a mixedmartial arts event.

Initial Licenses/Certificates/Permits			
TYPE	APPS RECEIVED	ISSUED	RENEWED
PROMOTER	27	27	34
REFEREE	8	8	35
TIMEKEEPER	1	1	11
PROFESSIONAL ATHLETE	327	327	560
JUDGE	8	8	32
MATCHMAKER	10	10	3
SECOND	369	369	1,392
MANAGER	50	50	27

Licensing Population by Type			
ТҮРЕ	CERTIFICATES/ PERMITS	LICENSES/ REGISTRATIONS	APPROVALS
PROMOTER	N/A	61	N/A
REFEREE	N/A	43	N/A
TIMEKEEPER	N/A	12	N/A
PROFESSIONAL ATHLETE	N/A	887	N/A
JUDGE	N/A	40	N/A
MATCHMAKER	N/A	13	N/A
SECOND	N/A	1,761	N/A
MANAGER	N/A	77	N/A

Renewal and Continuing Education			
ТҮРЕ	FREQUENCY OF RENEWAL	NUMBER CE HOURS REQUIRED EACH CYCLE	
PROMOTER	EVERY YEAR	0	
REFEREE	EVERY YEAR	0	
TIMEKEEPR	EVERY YEAR	0	
PROFESSIONAL ATHLETE	EVERY YEAR	0	
JUDGE	EVERY YEAR	0	
MATCHMAKER	EVERY YEAR	0	
SECOND	EVERY YEAR	0	
MANAGER	EVERY YEAR	0	

Exams	
NOT APPLICABLE TO THI	S PROGRAM

#### **Summary of Enforcement Activity**

Consumer Complaints-Intake	
12	RECEIVED
12	CLOSED WITHOUT REFERRAL FOR INVESTIGATION
0	REFERRED FOR INVESTIGATION
0	PENDING

## Conviction/Arrest Notification Complaints NOT APPLICABLE TO THIS PROGRAM

## Inspections NOT APPLICABLE TO THIS PROGRAM

Investigations	
NOT APPLICABLE TO THIS PROGRAM	

## Number of Days to Complete Intake and Investigations NOT APPLICABLE TO THIS PROGRAM

Citations and Fines	
16	ISSUED
0	ISSUED WITH A FINE
0	WITHDRAWN
0	DISMISSED
0	AVERAGE NUMBER OF DAYS TO ISSUE A CITATION AND FINE

Total Amount of Fines	
\$0	ASSESSED
\$0	REDUCED
\$25,642	COLLECTED

Criminal/Civil Actions	
0	REFERRALS FOR CRIMINAL/CIVIL ACTION
0	CRIMINAL ACTIONS FILED
0	CIVIL ACTIONS FILED

Office of the Attorney General/Disciplinary Actions		
12	CASES OPENED/INITIATED	
12	CASES CLOSED	
0	CASES PENDING	

## Number of Days to Complete AG Cases NOT APPLICABLE TO THIS PROGRAM

## Formal Actions Filed/Withdrawn/Dismissed NOT APPLICABLE TO THIS PROGRAM

Administrative Outcomes/Final Orders	
1	LICENSE APPLICATIONS DENIED
0	REVOCATION
0	SURRENDER OF LICENSE
0	PROBATION WITH SUSPENSION
4	SUSPENSION ONLY
1	PROBATION ONLY
0	PUBLIC REPRIMAND
1	OTHER DECISIONS

## Petition for Modification or Termination of Probation NOT APPLICABLE TO THIS PROGRAM

Petition for Reinstatement of Revoked License/ Registration/Certification	
1	GRANTED
4	DENIED
5	TOTAL

#### **Cost Recovery to DCA**

NOT APPLICABLE TO THIS PROGRAM

Consumer Restitution to Consumers/Refunds/ Savings

NOT APPLICABLE TO THIS PROGRAM

#### BUREAU OF AUTOMOTIVE REPAIR

## **Auto Repair**

Licenses and regulates automotive repair dealers, brake and lamp adjusters and stations, and Smog Check stations and technicians; administers Consumer Assistance Program.

#### STAFF:

### 624.7 civil service positions; 2 exempt

LICENSES, REGISTRATIONS, AND PERMITS:

64,350

EDUCATIONAL ADVISORY COMMITTEE:

13

STRATEGIC PLAN ADOPTED:

**July 2012** 

www.bar.ca.gov www.smogcheck.ca.gov



#### **MAJOR ACCOMPLISHMENTS**

- Made significant progress in implementing Assembly Bill 2289, Eng (Chapter 258, Statutes of 2010), which requires the use of technology to improve the overall effectiveness and efficiency of the Smog Check Program. The newly created STAR Program creates incentives for licensed stations and inspectors to conduct vehicle inspections correctly.
- Developed specifications for equipment manufacturers to build the new On-Board Diagnostic (OBD) inspection system required under AB 2289. Also initiated development of a Web-based application that will determine the inspection result for a vehicle using OBD thus reducing an inspector's ability to manipulate the test.
- Retired 39,413 vehicles under the Consumer Assistance Program and provided financial assistance toward the repair of 23,511 vehicles.
- Adopted regulations for administrative citation and abatement orders and fines for unlicensed activity.
- Suspended 91 Smog Check licenses for clean piping or clean plugging (i.e., using a surrogate vehicle or simulator to produce passing test results for vehicles that would otherwise fail).
- Revoked 416 individual licenses and registrations for violations such as sales of unnecessary parts and labor or improper Smog Check inspections.

#### MAJOR NEW LEGISLATION OR REGULATIONS

Senate Bill 869, Yee (Chapter 430, Statutes of 2011) makes it a
misdemeanor, punishable by a fine of \$5,000 and/or up to one year in
county jail, for an automotive repair dealer who fails to properly repair and
restore an airbag to its original operating condition.

Initial Licenses/Certificates/Permits			
ТҮРЕ	APPS RECEIVED	ISSUED	RENEWED
AUTOMOTIVE REPAIR DEALER	4,104	3,884	32,798
SMOG CHECK TEST AND REPAIR STATION	369	375	4,520
SMOG CHECK TEST ONLY STATION	494	483	1,936
SMOG CHECK GOLD SHIELD	125	57	N/A
BRAKE AND LAMP STATION	294	251	1,921
SMOG CHECK ADVANCED EMISSION SPECIALIST	2,150	1,129	5,696
SMOG CHECK BASIC AREA TECHNICIAN	29	19	230
SMOG CHECK INTERN TECHNICIAN	29	19	N/A
BRAKE AND LAMP ADJUSTER	2,224	838	N/A

Licensing Population by Type			
TYPE	CERTIFICA- TIONS/PERMITS	LICENSES/REG- ISTRATIONS	APPROVALS
AUTOMOTIVE REPAIR DEALER	N/A	35,717	N/A
SMOG CHECK TEST AND REPAIR STATION	N/A	4,787	N/A
SMOG CHECK TEST ONLY STATION	N/A	2,483	N/A
SMOG CHECK GOLD SHIELD	534	N/A	N/A
BRAKE AND LAMP STATION	N/A	2,115	N/A
SMOG CHECK ADVANCED EMISSION SPECIALIST	N/A	14,865	N/A
SMOG CHECK BASIC AREA TECHNICIAN	N/A	611	N/A
SMOG CHECK INTERN TECHNICIAN	N/A	35	N/A
BRAKE AND LAMP ADJUSTER	N/A	3,203	N/A

Renewal and Continuing Education		
TYPE	FREQUENCY OF RENEWAL	NUMBER CE HOURS REQUIRED EACH CYCLE
AUTOMOTIVE REPAIR DEALER	EVERY YEAR	0
SMOG CHECK TEST AND REPAIR STATION	EVERY YEAR	0
SMOG CHECK TEST ONLY STATION	EVERY YEAR	0
SMOG CHECK GOLD SHIELD	EVERY YEAR	0
BRAKE AND LAMP STATION	EVERY YEAR	0
SMOG CHECK ADVANCED EMISSION SPECIALIST	EVERY 2 YEARS	16
SMOG CHECK BASIC AREA TECHNICIAN	EVERY 2 YEARS	16
SMOG CHECK INTERN TECHNICIAN	0	0
BRAKE AND LAMP ADJUSTER	EVERY 4 YEARS	0

Exam Results			
EXAM TITLE	PASS	FAIL	TOTAL
ADVANCED EMISSION SPECIALIST TECHNICIAN	1,129	766	1,895
BASIC AREA TECHNICIAN	19	13	32
BRAKE ADJUSTER	450	153	303
LAMP ADJUSTER	388	329	717
TOTALS	1,986	1,261	2,947

Consumer Complaints-Intake	
19,064	RECEIVED
474	CLOSED WITHOUT REFERRAL FOR INVESTIGATION
18,608	REFERRED FOR INVESTIGATION
145	PENDING

Conviction/Arrest Notification Complaints	
0	RECEIVED
0	CLOSED/REFERRED FOR INVESTIGATION
0	PENDING

Inspections	
18,450	INSPECTIONS CONDUCTED
1,062	INSPECTIONS CITATIONS ISSUED

Investigations	
18,608	OPENED
18,101	CLOSED
2,481	PENDING

Number of I	Number of Days to Complete Intake and Investigations		
17,026	UP TO 90 DAYS		
859	91 TO 180 DAYS		
153	181 DAYS TO 1 YEAR		
62	1 TO 2 YEARS		
1	2 TO 3 YEARS		
0	OVER 3 YEARS		
45	AVERAGE NUMBER OF DAYS TO COMPLETE INTAKE AND INVESTIGATIONS		

Citations and Fines		
2,204	ISSUED	
580	ISSUED WITH A FINE	
1	WITHDRAWN	
4	DISMISSED	
23	AVERAGE NUMBER OF DAYS TO ISSUE A CITATION AND FINE	

Total Amount of Fines		
\$584,500	ASSESSED*	
\$1,500	REDUCED	
\$727,500	COLLECTED	
* Assessed does not include fines currently under appeal		

Criminal/Civil Actions		
186	REFERRALS FOR CRIMINAL/CIVIL ACTION	
N/A	CRIMINAL ACTIONS FILED	
N/A	CIVIL ACTIONS FILED	

Office of the Attorney General/Disciplinary Action		
282	CASES OPENED/INITIATED	
214	CASES CLOSED*	
327	CASES PENDING	

\* Cases closed do not match the number of outcomes against licenses. BAR has multiple licenses listed on a single case/accusation.

Number of Days to Complete AG Cases		
28	1 YEAR	
105	1 TO 2 YEARS	
62	2 TO 3 YEARS	
6	3 TO 4 YEARS	
4	OVER 4 YEARS	
652	AVERAGE NUMBER OF DAYS TO IMPOSE DISCIPLINE	

Formal Actions Filed/Withdrawn/Dismissed		
25	STATEMENTS OF ISSUES FILED	
234	ACCUSATIONS FILED	
91	RESTRAINING/RESTRICTION/SUSPENSION ORDERS GRANTED	
5	STATEMENTS OF ISSUES WITHDRAWN/DISMISSED	
2	ACCUSATIONS WITHDRAWN/DISMISSED	

Administrative Outcomes/Final Orders		
LICENSE APPLICATIONS DENIED		
REVOCATION		
SURRENDER OF LICENSE		
PROBATION WITH SUSPENSION		
SUSPENSION ONLY		
PROBATION ONLY		
PUBLIC REPRIMAND		
OTHER DECISIONS		

BAR has multiple licenses listed on a single case/accusation. Therefore, cases closed will not match the number of outcomes against licenses.

Petition for Modification or Termination of Probation		
0	GRANTED	
0	DENIED	
0	TOTAL	

Petition for Reinstatement of Revoked License/ Registration/Certification		
0	GRANTED	
0	DENIED	
0	TOTAL	

Cost Recovery to DCA	
\$783,066	ORDERED
\$285,701	COLLECTED

Consumer Restitution to Consumers/Refunds/Savings		
\$23,093	RESTITUTION ORDERED	
\$2,343,839	AMOUNT REFUNDED	
\$1,273,702	REWORK AT NO CHARGE	
\$826,299	ADJUSTMENTS IN MONEY OWED/PRODUCT RETURNED/EXCHANGED	
\$4,443,839	TOTAL SAVINGS ACHIEVED FOR CONSUMERS	

BOARD OF BARBERING AND COSMETOLOGY

## Cosmetology

Licenses and regulates barbers, cosmetologists, manicurists, estheticians, electrologists, and the establishments they work in.

STAFF:

91.1 civil service; 1 exempt

LICENSES:

548,466

**BOARD MEMBERSHIP:** 

4 licensees, 5 public representatives

STRATEGIC PLAN ADOPTED:

January 2006

www.barbercosmo.ca.gov

#### **MAJOR ACCOMPLISHMENTS**

- Implemented the national practical examination. The Board now administers both the practical and written national exams.
- Eliminated the use of models in the examination process, and required mannequins instead. The change eliminates disqualifications for model-related problems including inability to find a suitable model, late arrival, and inappropriate coaching.

#### **MAJOR NEW LEGISLATION OR REGULATIONS**

- Title 16, California Code of Regulations 974 revised the Board's administrative fine schedule. The revisions included lowering some of the fines and restoring a three-tiered progressive discipline system in which fines increase according to the number of previous offenses.
- Title 16, California Code of Regulations 972 revised the Board's Disciplinary Guidelines Handbook which administrative law that judges use when imposing penalties on licensees.



Initial Licenses/Certificates/Permits			
TYPE	APPS RECEIVED	ISSUED	RENEWED
BARBER	2,016	1,209	8,486
BARBER APPRENTICE	291	265	N/A
COSMETOLOGIST	24,676	11,970	114,389
COSMETOLOGY APPRENTICE	537	508	N/A
ELECTROLOGIST	37	22	765
ELECTROLOGY APPRENTICE	1	1	N/A
ESTABLISHMENT	6,567	6,706	17,067
ESTHETICIAN	7,286	4,567	24,386
MANICURIST	8,008	4,939	45,011
MOBILE UNIT	6	4	3

Licensing Population by Type			
ТҮРЕ	CERTIFICATES/ PERMITS	LICENSES/ REGISTRATIONS	APPROVALS
BARBER	N/A	23,097	N/A
BARBER APPRENTICE	N/A	683	N/A
COSMETOLOGIST	N/A	286,925	N/A
COSMETOLOGY APPRENTICE	N/A	1,072	N/A
ELECTROLOGIST	N/A	2,156	N/A
ELECTROLOGY APPRENTICE	N/A	2	N/A
ESTABLISHMENT	N/A	50,103	N/A
ESTHETICIAN	N/A	63,178	N/A
MANICURIST	N/A	121,226	N/A
MOBILE UNIT	N/A	24	N/A

Renewal and Continuing Education		
ТҮРЕ	FREQUENCY OF RENEWAL	NUMBER CE HOURS REQUIRED EACH CYCLE
BARBER	EVERY 2 YEARS	0
BARBER APPRENTICE	NONE	0
COSMETOLOGIST	EVERY 2 YEARS	0
COSMETOLOGY APPRENTICE	NONE	0
ELECTROLOGIST	EVERY 2 YEARS	0
ELECTROLOGY APPRENTICE	NONE	0
ESTABLISHMENT	EVERY 2 YEARS	0
ESTHETICIAN	EVERY 2 YEARS	0
MANICURIST	EVERY 2 YEARS	0
MOBILE UNIT	EVERY 2 YEARS	0

Exams		
PASS	FAIL	TOTAL
47,041	15,868	62,909

#### **Summary of Enforcement Activity**

Consumer Complaints-Intake	
3,580	RECEIVED
0	CLOSED WITHOUT REFERRAL FOR INVESTIGATION
3,580	REFERRED FOR INVESTIGATION
13	PENDING

Conviction/Arrest Notification Complaints	
1,887	RECEIVED
1,889	CLOSED/REFERRED FOR INVESTIGATION
0	PENDING

Inspections	
14,006	INSPECTIONS CONDUCTED
10,547	INSPECTION CITATIONS ISSUED

Investigations	
5,468	OPENED
5,700	CLOSED
864	PENDING

Number of I	Number of Days to Complete Intake and Investigations	
4,043	UP TO 90 DAYS	
1,074	91 TO 180 DAYS	
479	181 DAYS TO 1 YEAR	
96	1 TO 2 YEARS	
8	2 TO 3 YEARS	
0	OVER 3 YEARS	
73	AVERAGE NUMBER OF DAYS TO COMPLETE INTAKE AND INVESTIGATION	

Citations and Fines	
18,231	ISSUED
14,534	ISSUED WITH A FINE
0	WITHDRAWN
0	DISMISSED
45-60	AVERAGE NUMBER OF DAYS TO ISSUE A CITATION AND FINE

Total Amount of Fines	
\$11,048,151	ASSESSED
\$1,484,867	REDUCED
\$5,670,728	COLLECTED

Criminal/Civil Actions	
30	REFERRALS FOR CRIMINAL/ CIVIL ACTION
7	CRIMINAL ACTIONS FILED
0	CIVIL ACTIONS FILED

Office of the Attorney General/Disciplinary Actions	
113	CASES OPENED/INITIATED
56	CASES CLOSED
80	CASES PENDING

Number of Days to Complete AG Cases	
4	1 YEAR
21	1 TO 2 YEARS
19	2 TO 3 YEARS
7	3 TO 4 YEARS
5	OVER 4 YEARS
861	AVERAGE NUMBER OF DAYS TO IMPOSE DISCIPLINE

Formal Actions Filed/Withdrawn/Dismissed	
4	STATEMENTS OF ISSUES FILED
58	ACCUSATIONS FILED
0	RESTRAINING/RESTRICTION/SUSPENSION ORDERS GRANTED
0	STATEMENTS OF ISSUES WITHDRAWN/DISMISSED
6	ACCUSATIONS WITHDRAWN/DISMISSED

Administrative Outcomes/Final Orders	
3	LICENSE APPLICATIONS DENIED
44	REVOCATION
5	SURRENDER OF LICENSE
32	PROBATION WITH SUSPENSION
0	SUSPENSION ONLY
11	PROBATION ONLY
0	PUBLIC REPRIMAND
2	OTHER DECISIONS

## Petitions to Revoke Probation Filed Petitions and Accusations to Revoke Probation Filed 8 TOTAL NUMBER FILED

Subsequent Disciplinary—Administrative Outcomes/ Final Orders	
12	REVOCATION
2	SURRENDER OF LICENSE
0	PROBATION WITH SUSPENSION
0	SUSPENSION ONLY
6	PROBATION ONLY
0	PUBLIC REPRIMAND
0	OTHER DECISIONS

Petition for Modification or Termination of Probation		
0	GRANTED	
0	DENIED	
0	TOTAL	

Petition for Reinstatement of Revoked License/ Registration/Certification	
6	GRANTED
2	DENIED
8	TOTAL

Cost Recovery to DCA	
\$176,075	ORDERED
\$96,733	COLLECTED

Consumer Restitution to Consumers/Refunds/Savings	
0	RESTITUTION ORDERED
0	AMOUNT REFUNDED
0	REWORK AT NO CHARGE
0	ADJUSTMENTS IN MONEY OWED/PRODUCT RETURNED/EXCHANGED
0	TOTAL SAVINGS ACHIEVED FOR CONSUMERS





### BOARD OF BEHAVIORAL SCIENCES

### **Behavioral Sciences**

Licenses and regulates marriage and family therapists and interns; clinical social workers and associates; educational psychologists; professional clinical counselors and interns; and referral services.

STAFF:

45.6 civil service; 1 exempt

LICENSES:

82,048

**BOARD MEMBERSHIP:** 

7 licensees, 7 public representatives

STRATEGIC PLAN ADOPTED:

January 2010

www.bbs.ca.gov

#### **MAJOR ACCOMPLISHMENTS**

- Collaborated with the Association of Marriage and Family Therapy Regulatory Boards to participate in the Association's occupational analysis. The data from the analysis will be used in the upcoming national examination.
- Completed the notification and fingerprinting of 34,665 licensees who had not previously submitted fingerprints.

### **MAJOR NEW LEGISLATION OR REGULATIONS**

- Senate Bill 274, Wyland (Chapter 148, Statutes of 2011) extends the Licensed Professional Clinical Counselor (LPCC) grandparent application period from June 20, 2011, to December 31, 2011, and removes the annual renewal requirement.
- Senate Bill 363, Emmerson (Chapter 384, Statutes of 2011) clarifies
  the law as it relates to Marriage and Family Therapist (MFT) Interns
  and trainees. Permits trainees to counsel clients while not enrolled in a
  practicum course only if the lapse in enrollment is less than 90 days and
  is immediately preceded and immediately followed by enrollment in a
  practicum course. Permits LPCCs to supervise MFT Interns if they meet
  the additional training and education requirements.



Initial Licenses/Ce	ertificates/Per	rmits	,
TYPE	APPS RECEIVED	ISSUED	RENEWED
MARRIAGE AND FAMILY THERAPIST	2,230	1,540	15,758
MARRIAGE AND FAMILY INTERN	4,205	4,096	11,420
MFT REFERRAL SERVICE	N/A	N/A	N/A
LICENSED CLINICAL SOCIAL WORKER	1,454	1,117	9,231
ASSOCIATE SOCIAL WORKER	2,916	2,681	7,534
LICENSED EDUCATIONAL PSYCHOLOGIST	106	90	869
PROVIDER CONTINUING EDUCATION	265	249	1,118
LICENSED PROFESSIONAL CLINICAL COUNSELOR	3,773	61	N/A
LICENSED PROFESSIONAL CLINICAL COUNSELOR INTERN	187	41	N/A

Licensing Population by Type			
ТҮРЕ	CERTIFICATES/ PERMITS	LICENSES/ REGISTRATIONS	APPROVALS
MARRIAGE AND FAMILY THERAPIST	N/A	32,546	N/A
MARRIAGE AND FAMILY INTERN	N/A	15,358	N/A
MFT REFERRAL SERVICE	N/A	25	N/A
LICENSED CLINICAL SOCIAL WORKER	N/A	19,470	N/A
ASSOCIATE SOCIAL WORKER	N/A	10,139	N/A
LICENSED EDUCATIONAL PSYCHOLOGIST	N/A	1,821	N/A
PROVIDER CONTINUING EDUCATION	N/A	2,587	N/A
LICENSED PROFESSIONAL CLINICAL COUNSELOR	N/A	61	N/A
LICENSED PROFESSIONAL CLINICAL COUNSELOR INTERN	N/A	41	N/A

Renewal and Continuing Education		
TYPE	FREQUENCY OF RENEWAL	NUMBER CE HOURS REQUIRED EACH CYCLE
MARRIAGE AND FAMILY THERAPIST	EVERY 2 YEARS	36
MARRIAGE AND FAMILY INTERN	EVERY YEAR	N/A
MFT REFERRAL SERVICE	N/A	N/A
LICENSED CLINICAL SOCIAL WORKER	EVERY 2 YEARS	36
ASSOCIATE SOCIAL WORKER	EVERY YEAR	N/A
LICENSED EDUCATIONAL PSYCHOLOGIST	EVERY 2 YEARS	18*
PROVIDER CONTINUING EDUCATION	EVERY 2 YEARS	N/A
PROVIDER CONTINUING EDUCATION	EVERY 2 YEARS	36
PROVIDER CONTINUING EDUCATION	EVERY YEAR	N/A

<sup>\*</sup> LEP licenses renewing between 1/1/12 and 12/31/12 must complete at least 18 hours of continuing education. LEP licensees renewing on 1/1/13 and thereafter must complete at least 36 hours of continuing education.

Exam Results			
EXAM TITLE	PASS	FAIL	TOTAL
LICENSED CLINICAL SOCIAL WORKER STANDARD	1,218	1,108	2,326
LICENSED CLINICAL SOCIAL WORKER CV	1,301	365	1,666
LICENSED EDUCATIONAL PSYCHOLOGIST	107	55	162
MARRIAGE AND FAMILY THERAPIST STANDARD	1,675	1,243	2,918
MARRIAGE AND FAMILY THERAPIST CV	1,890	569	2,459
LICENSED PROFESSIONAL CLINICAL COUNSELOR LAW AND ETHICS	2	1	3
LICENSED PROFESSIONAL CLINICAL COUNSELOR GP LAW AND ETHICS	72	21	93
LICENSED PROFESSIONAL CLINICAL COUNSELOR GAP LCSW	3	0	3
LICENSED PROFESSIONAL CLINICAL COUNSELOR GAP MFT	117	0	117
TOTALS	6,385	3,362	9,747

### **Summary of Enforcement Activity**

Consumer Complaints-Intake	
986	RECEIVED
0	CLOSED WITHOUT REFERRAL FOR INVESTIGATION
949	REFERRED FOR INVESTIGATION
37	PENDING

Conviction/Arrest/Notification Complaints	
966	RECEIVED
967	CLOSED/REFERRED FOR INVESTIGATION
0	PENDING

### Inspections NOT APPLICABLE TO THIS PROGRAM

Investigations	
1,916	OPENED
1,967	CLOSED
641	PENDING

Number of I	Number of Days to Complete Intake and Investigations		
1,026	UP TO 90 DAYS		
410	91 TO 180 DAYS		
344	181 DAYS TO 1 YEAR		
175	1 TO 2 YEARS		
9	2 TO 3 YEARS		
3	OVER 3 YEARS		
142	AVERAGE NUMBER OF DAYS TO COMPLETE INTAKE AND INVESTIGATION		

Citations and Fines		
92	ISSUED	
82	ISSUED WITH A FINE	
34	WITHDRAWN	
0	DISMISSED	
177	AVERAGE NUMBER OF DAYS TO ISSUE A CITATION AND FINE	

Total Amount of Fines	
\$111,850	ASSESSED
\$15,000	REDUCED
\$38,000	COLLECTED

Criminal/Civil Actions	
0	REFERRALS FOR CRIMINAL/CIVIL ACTION
0	CRIMINAL ACTIONS FILED
0	CIVIL ACTIONS FILED

Office of the Attorney General/Disciplinary Actions		
140	CASES OPENED/INITIATED	
105	CASES CLOSED	
186	CASES PENDING	

Number of Days to Complete AG Cases		
3	1 YEAR	
31	1 TO 2 YEARS	
37	2 TO 3 YEARS	
13	3 TO 4 YEARS	
0	OVER 4 YEARS	
872	872 AVERAGE NUMER OF DAYS TO IMPOSE DISCIPLINE	

Formal Actions Filed/Withdrawn/Dismissed		
25	STATEMENTS OF ISSUES FILED	
83	ACCUSATIONS FILED	
4	RESTRAINING/RESTRICTION/SUSPENSION ORDERS GRANTED	
2	STATEMENTS OF ISSUES WITHDRAWN/DISMISSED	
15	ACCUSATIONS WITHDRAWN/DISMISSED	

Administrative Outcomes/Final Orders		
42	LICENSE APPLICATIONS DENIED	
17	REVOCATION	
17	SURRENDER OF LICENSE	
0	PROBATION WITH SUSPENSION	
0	SUSPENSION ONLY	
44	PROBATION ONLY	
3	PUBLIC REPRIMAND	
0	OTHER DECISIONS	

Petitions to Revoke Probation Filed/Petitions and Accusations to Revoke Probation Filed		
7	TOTAL NUMBER FILED	

Subsequent Disciplinary—Administrative Outcomes/ Final Orders		
3	REVOCATION	
8	SURRENDER OF LICENSE	
0	PROBATION WITH SUSPENSION	
0	SUSPENSION ONLY	
0	PROBATION ONLY	
0	PUBLIC REPRIMAND	
0	OTHER DECISIONS	

Petition for Modification or Termination of Probation			
4	GRANTED		
2	DENIED		
6	TOTAL		

Petition for Reinstatement of Revoked License/ Registration/Certification		
0	GRANTED	
0	DENIED	
0	TOTAL	

Cost Recovery to DCA		
\$117,457	ORDERED	
\$71,244	COLLECTED	

Consumer Restitution to Consumers/Refunds/Savings		
0	RESTITUTION ORDERED	
0	AMOUNT REFUNDED	
0	REWORK AT NO CHARGE	
0	ADJUSTMENTS IN MONEY OWED/PRODUCT RETURNED/EXCHANGED	
0	TOTAL SAVINGS ACHIEVED FOR CONSUMERS	

CEMETERY AND FUNERAL BUREAU

# **Cemetery/Funeral**

Licenses and regulates funeral establishments and funeral directors; embalmers and apprentices; cemetery brokers, sales people, and managers; cremated remains disposers, crematories and crematory managers; and privately owned cemeteries in California.

STAFF:

23.5 civil service; 1 exempt

LICENSES AND CERTIFICATIONS:

9,687

ADVISORY COMMITTEE MEMBERSHIP:

4 licensees, 3 public representatives

STRATEGIC PLAN ADOPTED:

2011

www.cfb.ca.gov



### **MAJOR ACCOMPLISHMENTS**

- Developed a new brochure titled Peace of Mind: Funeral and Cemetery Arrangements, which covers the advantages of planning ahead, the choices in funeral and cemetery providers and arrangement options when planning ahead, and tips for consumers to keep in mind when making plans.
- Began the formal rulemaking process for the Cemetery Maintenance Standards regulation, which will ensure that California-licensed cemeteries are adequately maintained.
- Began a comprehensive review and update of the Bureau's probation monitoring standards to ensure that licensees placed on probation comply with the terms and conditions of their probation and that cost recovery payments are submitted promptly.

### **MAJOR NEW LEGISLATION OR REGULATIONS**

Senate Bill 658, Negrete McLeod (Chapter 386, Statutes of 2011)
requires a funeral establishment that maintains a Web site to post on its
Web site the funeral establishment's list of funeral goods and services
and prices.

Initial Licenses/Certificates/Permits			
TYPE	APPS RECEIVED	ISSUED	RENEWED
CEMETERY BROKER	26	17	239
CEMETERY MANAGER	20	10	277
CREMATORY MANAGER	29	27	453
EMBALMER	30	35	1,752
FUNERAL DIRECTOR	140	123	2,098
APPRENTICE EMBALMER	52	54	N/A
FUNERAL ESTABLISHMENT	33	30	981
CERTIFICATE OF AUTHORITY (CEMETERY)	8	8	187
CREMATORY	15	12	206
CEMETERY SALESPERSON	1,723	1,325	2,638
CREMATED REMAINS DISPOSER	14	13	159

Licensing Population by Type			
ТҮРЕ	CERTIFICATES/ PERMITS	LICENSES/ REGISTRATIONS	APPROVALS
CEMETERY BROKER	N/A	244	N/A
CEMETERY MANAGER	N/A	282	N/A
CREMATORY MANAGER	N/A	465	N/A
EMBALMER	N/A	1,734	N/A
FUNERAL DIRECTOR	N/A	2,178	N/A
APPRENTICE EMBALMER	263	N/A	N/A
FUNERAL ESTABLISHMENT	N/A	991	N/A
CERTIFICATE OF AUTHORITY (CEMETERY)	N/A	192	N/A
CREMATORY	N/A	216	N/A
CEMETERY SALESPERSON	N/A	2,970	N/A
CREMATED REMAINS DISPOSER	N/A	152	N/A

Renewal and Continuing Education				
ТҮРЕ	FREQUENCY OF RENEWAL	NUMBER CE HOURS REQUIRED EACH CYCLE		
CEMETERY BROKER	EVERY YEAR	0		
CEMETERY MANAGER	EVERY YEAR	0		
CREMATORY MANAGER	EVERY YEAR	0		
EMBALMER	EVERY YEAR	0		
FUNERAL DIRECTOR	EVERY YEAR	0		

Exams		
PASS	FAIL	TOTAL
198	65	263

Consumer Complaints-Intake	
673	RECEIVED
21	CLOSED WITHOUT REFERRAL FOR INVESTIGATION
645	REFERRED FOR INVESTIGATION
7	PENDING

Conviction/Arrest Notification Complaints	
72	RECEIVED
72	CLOSED/REFERRED FOR INVESTIGATION
0	PENDING

Inspections	
1,461	INSPECTIONS CONDUCTED
122	INSPECTION CITATIONS ISSUED

Investigations	
717	OPENED
745	CLOSED
70	PENDING

Number of I	Number of Days to Complete Intake and Investigations	
628	UP TO 90 DAYS	
80	91 TO 180 DAYS	
33	181 DAYS TO 1 YEAR	
4	1 TO 2 YEARS	
0	2 TO 3 YEARS	
0	OVER 3 YEARS	
47	AVERAGE NUMBER OF DAYS TO COMPLETE INTAKE AND INVESTIGATION	

Citations and Fines	
191	ISSUED
97	ISSUED WITH A FINE
1	WITHDRAWN
1	DISMISSED
38	AVERAGE NUMBER OF DAYS TO ISSUE A CITATION AND FINE

Total Amount of Fines	
\$99,155	ASSESSED
\$1,901	REDUCED
\$80,096	COLLECTED

Criminal/Civil Actions	
0	REFERRALS FOR CRIMINAL/CIVIL ACTION
0	CRIMINAL ACTIONS FILED
0	CIVIL ACTIONS FILED

Office of the Attorney General/Disciplinary Actions	
11	CASES OPENED/INITIATED
16	CASES CLOSED
17	CASES PENDING

Number of Days to Complete AG Cases	
1	1 YEAR
11	1 TO 2 YEARS
4	2 TO 3 YEARS
0	3 TO 4 YEARS
0	OVER 4 YEARS
564	AVERAGE NUMBER OF DAYS TO IMPOSE DISCIPLINE

Formal Actions Filed/Withdrawn/Dismissed	
2	STATEMENTS OF ISSUES FILED
8	ACCUSATIONS FILED
0	RESTRAINING/RESTRICTION/SUSPENSION ORDERS GRANTED
0	STATEMENTS OF ISSUES WITHDRAWN/DISMISSED
0	ACCUSATIONS WITHDRAWN/DISMISSED

Administrat	Administrative Outcomes/Final Orders	
12	LICENSE APPLICATIONS DENIED	
9	REVOCATION	
2	SURRENDER OF LICENSE	
0	PROBATION WITH SUSPENSION	
0	SUSPENSION ONLY	
3	PROBATION ONLY	
0	PUBLIC REPRIMAND	
0	OTHER DECISIONS	

Petition for Modification or Termination of Probation		
0	GRANTED	
0	DENIED	
0	TOTAL	

Petition for Reinstatement of Revoked License/ Registration/Certification		
<b>O</b> GRANTED		
1	1 DENIED	
1	1 TOTAL	

Cost Recovery to DCA		
\$13,539	ORDERED	
\$7,812	\$7,812 COLLECTED	

Consumer I	Consumer Restitution to Consumers/Refunds/Savings		
\$0	RESTITUTION ORDERED		
\$34,145	AMOUNT REFUNDED		
\$22	REWORK AT NO CHARGE		
\$15,312	ADJUSTMENTS IN MONEY OWED/PRODUCT RETURNED/EXCHANGED		
\$49,479	TOTAL SAVINGS ACHIEVED FOR CONSUMERS		



### CONTRACTORS STATE LICENSE BOARD

## Contractors

Licenses and regulates contractors in 43 classifications.

#### STAFF:

400.6 civil service positions; 1 exempt

LICENSES, REGISTRATIONS, PERMITS, AND CERTIFICATIONS:

242,446

**BOARD MEMBERSHIP:** 

7 representing the profession, consumer group, or government entity; 8 public representatives

STRATEGIC PLAN ADOPTED:

June 2012

www.cslb.ca.gov www.ChecktheLicenseFirst.com



### **MAJOR ACCOMPLISHMENTS**

- Began processing applications for limited liability companies, authorized under Senate Bill 392, Florez (Statutes of 2010, Chapter 698). In the first six months of offering this new license type, CSLB received 421 applications.
- Implemented Labor Enforcement Task Force, a coalition of State and Federal agencies to combat the underground construction economy.
- Took part in Multi-State Online Bulletin Board Sting Operation with state contracting boards of Arizona, Nevada, and Oregon, as well as the National Association of State Contractors Licensing Agencies, in issuing a nationwide consumer alert about rampant illegal and deceptive ads placed on Internet bulletin board sites. Held a news conference at the State Capitol in Sacramento to promote the operation.
- Participated in a news conference with the San Francisco District Attorney's Office about the arrest of an unlicensed operator who victimized Chinese-speaking and Spanish-speaking day laborers and consumers in the Bay Area.
- Continued to promote Senior Scam Stopper seminars. Sent a letter to each State legislator providing information on construction-related scams and how seniors can protect themselves when hiring a contractor. Interest in the Senior Scam Stopper seminars grew as a result of the letters.
- Expanded the Board's electronic payment project at the headquarters office to include all 11 renewal and reactivation fee transactions.
   Individuals now can make their payment on a computer adjacent to the public counter.

### **MAJOR NEW LEGISLATION OR REGULATIONS**

NONE

Initial Licenses/Certificates/Permits			
TYPE	APPS RECEIVED	ISSUED	RENEWED
ORIGINAL CONTRACTOR LICENSE	17,680	11,838	121,598
HOME IMPROVEMENT SALESMAN REGISTRATION	6,906	3,723	1,247

Licensing Population by Type			
ТҮРЕ	CERTIFICATES/ PERMITS	LICENSES/ REGISTRATIONS	APPROVALS
ORIGINAL CONTRACTOR LICENSE	3,298	230,469	N/A
HOME IMPROVEMENT SALESMAN REGISTRATION	N/A	8,679	N/A

Renewal and Continuing Education		
ТҮРЕ	FREQUENCY OF RENEWAL	NUMBER CE HOURS REQUIRED EACH CYCLE
ORIGINAL CONTRACTOR LICENSE	EVERY 2 YEARS	0
HOME IMPROVEMENT SALESMAN REGISTRATION	EVERY 2 YEARS	0

Exam Results			
EXAM TITLE	PASS	FAIL	TOTAL
LAW AND BUSINESS	8,623	5,884	14,507
GENERAL ENGINEERING (A)	547	530	987
GENERAL CONTRACTOR (B)	3,427	5,136	8,563
ASBESTOS CERTIFICATION	75	41	116
HAZARDOUS CERTIFICATION	72	33	105
INSULATION AND ACOUSTICAL (C-2)	42	43	85
BOILER, HOT-WATER HEATING AND STEAM FITTING (C-4)	23	19	42
FRAMING AND ROUGH CARPENTRY (C-5)	15	19	34
CABINET, MILLWORK AND FINISH CARPENTRY (C-6)	161	194	355
LOW VOLTAGE SYSTEMS (C-7)	226	99	325
CONCRETE (C-8)	161	229	390
DRYWALL (C-9)	120	296	416
ELECTRICAL (C-10)	916	965	1,881
ELEVATOR (C-11)	15	19	34
EARTHWORK AND PAVING (C-12)	71	151	222
FENCING (C-13)	73	71	144
FLOORING (C-15)	262	296	558
FIRE PROTECTION (C-16)	92	151	243
GLAZING (C-17)	108	114	222
WARM-AIR HEATING, VENTILATING, AND AIR COND. (C-20)	469	441	910
BUILDING MOVING/ DEMOLITION (C-21)	69	50	119
ORNAMENTAL METAL (C-23)	39	65	104
LANDSCAPING (C-27)	433	832	1,265
LOCK AND SECURITY EQUIPMENT (C-28)	31	19	50
MASONRY (C-29)	65	144	209
CONSTRUCTION ZONE TRAFFIC CONTROL (C-31)	15	25	40
PARKING AND HIGHWAY IMPROVEMENT (C-32)	14	19	33

Exam Results (continued)			
EXAM TITLE	PASS	FAIL	TOTAL
PAINTING AND DECORATING (C-33)	563	592	1,155
PIPELINE (C-34)	11	6	17
LATHING AND PLASTERING (C-35)	63	83	146
PLUMBING (C-36)	583	623	1,206
REFRIGERATION (C-38)	74	64	138
ROOFING (C-39)	198	221	419
SANITATION SYSTEM (C-42)	15	30	45
SHEET METAL (C-43)	39	27	66
SIGN (C-45)	39	64	103
SOLAR (C-46)	96	136	232
MANUFACTURED HOUSING (C-47)	8	40	48
REINFORCING STEEL (C-50)	13	14	27
STRUCTURAL STEEL (C-51)	45	49	94
SWIMMING POOL (C-53)	93	97	190
TILE (C-54)	215	242	457
WATER CONDITIONING (C-55)	12	21	33
WELL DRILLIING (C-57)	23	13	36
WELDING (C-60)	43	50	93
TOTAL	18,207	18,257	36,464

### **Summary of Enforcement Activity**

Consumer Complaints-Intake	
18,961	RECEIVED
88	CLOSED WITHOUT REFERRAL FOR INVESTIGATION
19,104	REFERRED FOR INVESTIGATION
959	PENDING

Conviction/Arrest Notification Complaints		
437	RECEIVED	
700	CLOSED/REFERRED FOR INVESTIGATION	
210 PENDING		

### Inspections NOT APPLICABLE TO THIS PROGRAM

Investigations	
19,239	OPENED
20,366	CLOSED
3,901	PENDING

Number of Days to Complete Intake and Investigations	
15,399	UP TO 90 DAYS
2,289	91 TO 180 DAYS
2,503	181 DAYS TO 1 YEAR
72	1 TO 2 YEARS
2	2 TO 3 YEARS
1	OVER 3 YEARS
138	AVERAGE NUMBER OF DAYS TO COMPLETE INTAKE AND INVESTIGATION

Citations and Fines	
1,582	ISSUED
1,582	ISSUED WITH A FINE
59	WITHDRAWN
6	DISMISSED
164	AVERAGE NUMBER OF DAYS TO ISSUE A CITIATION AND FINE

Total Amount of Fines	
\$2,688,050	ASSESSED
\$222,150	REDUCED
\$966,344	COLLECTED

Criminal /Civil Actions	
1,192	REFERRALS FOR CRIMINAL/CIVIL ACTION .
494	CRIMINAL ACTIONS FILED
0	CIVIL ACTIONS FILED

Office of the Attorney General/Disciplinary Actions	
406	CASES OPENED/INITIATED
347	CASES CLOSED
700	CASES PENDING

Number of Days to Complete AG Cases	
55	1 YEAR
154	1 TO 2 YEARS
84	2 TO 3 YEARS
36	3 TO 4 YEARS
18	OVER 4 YEARS
722	AVERAGE NUMBER OF DAYS TO IMPOSE DISCIPLINE

Formal Actions Filed/Withdrawn/Dismissed	
38	STATEMENTS OF ISSUES FILED
160	ACCUSATIONS FILED
7	RESTRAINING/RESTRICTION/SUSPENSION ORDERS GRANTED
5	STATEMENTS OF ISSUES WITHDRAWN/DISMISSED
20	ACCUSATIONS WITHDRAWN/DISMISSED

Administrative Outcomes/Final Orders	
50	LICENSE APPLICATIONS DENIED
330	REVOCATION
0	SURRENDER OF LICENSE
0	PROBATION WITH SUSPENSION
8	SUSPENSION ONLY
62	PROBATION ONLY
0	PUBLIC REPRIMAND
33	OTHER DECISIONS

Petition for Modification or Termination of Probation	
0	GRANTED
0	DENIED
0	TOTAL

Petition for Reinstatement of Revoked License/ Registration/Certification	
0	GRANTED
0	DENIED
0	TOTAL

Cost Recovery to DCA	
\$258,982	ORDERED
\$470,476	COLLECTED

Consumer Restitution to Consumers/Refunds/Savings	
\$282,375	RESTITUTION ORDERED
N/A	AMOUNT REFUNDED
\$1,082,747	REWORK AT NO CHARGE
N/A	ADJUSTMENTS IN MONEY OWED/PRODUCT RETURNED/EXCHANGED
\$11,375,346	TOTAL SAVINGS ACHIEVED FOR CONSUMERS

COURT REPORTERS BOARD OF CALIFORNIA

# **Court Reporters**

Licenses and regulates certified shorthand reporters, also known as court reporters, and oversees California's schools of court reporting. Also manages the Transcript Reimbursement Fund, which provides free or low-cost transcripts to low-income people.

STAFF:

3.5 civil service; 1 exempt

LICENSES:

7,260

**BOARD MEMBERSHIP:** 

2 licensees; 3 public representatives

STRATEGIC PLAN ADOPTED:

**April 2012** 

www.courtreportersboard.ca.gov

### **MAJOR ACCOMPLISHMENTS**

- Helped transition to the privatization of courts. In several counties, parties in civil matters must pay for the services of a court reporter.
   Worked extensively with industry associations, licensees, and attorneys to transition to this privatization.
- · Redesigned and updated student career brochure.
- Developed a Transcript Reimbursement Fund brochure describing the application process and requirements. The aim is to maximize use of this fund by consumers.
- Developed a complaint process postcard for consumers to advise them
  of industry standards, where to obtain additional information on those
  standards, and the complaint process.

### **MAJOR NEW LEGISLATION OR REGULATIONS**

 Restructured license examination fees as set out in California Code of Regulations, Title 16, Division 24, section 2450. The new structure allows for greater accuracy of exam statistics, improving the Board's ability to analyze efficacy of the exam as well as predict revenue, thus increasing efficiency. It also corrects a flaw in the current data system that could inadvertently allow a candidate to repeat an exam.



Initial Licenses/Certificates/Permits			
TYPE	APPS RECEIVED	ISSUED	RENEWED
CERTIFIED SHORTHAND REPORTER	96	96	7,260

Licensing Population by Type			
ТҮРЕ	CERTIFICATES/ PERMITS	LICENSES/ REGISTRATIONS	APPROVALS
CERTIFIED SHORTHAND REPORTER	N/A	7,260	N/A

Renewal and Continuing Education		
ТҮРЕ	FREQUENCY OF RENEWAL	NUMBER CE HOURS REQUIRED EACH CYCLE
CERTIFIED SHORTHAND REPORTER	EVERY YEAR	0

Exam Results			
EXAM TITLE	PASS	FAIL	TOTAL
DICTATION	76	274	350
ENGLISH	96	153	249
PROFESSIONAL PRACTICE	108	98	206
TOTALS	280	525	805

### **Summary of Enforcement Activity**

Consumer Complaints-Intake	
120	RECEIVED
1	CLOSED WITHOUT REFERRAL FOR INVESTIGATION
119	REFERRED FOR INVESTIGATION
0	PENDING

Conviction/Arrest Notification Complaints	
6	RECEIVED
6	CLOSED/REFERRED FOR INVESTIGATION
0	PENDING

Inspections	
NOT APPLICA	ABLE TO THIS PROGRAM

Investigations	
119	OPENED
121	CLOSED
28	PENDING

Number of	Number of Days to Complete Intake and Investigations	
83	UP TO 90 DAYS	
24	91 TO 180 DAYS	
12	181 DAYS TO 1 YEAR	
2	1 TO 2 YEARS	
0	2 TO 3 YEARS	
0	OVER 3 YEARS	
74	AVERAGE NUMBER OF DAYS TO COMPLETE INTAKE AND INVESTIGATION	

Citations and Fines	
36	ISSUED
36	ISSUED WITH A FINE
0	WITHDRAWN
5	DISMISSED
52	AVERAGE NUMBER OF DAYS TO ISSUE A CITATION AND FINE

Total Amount of Fines	
\$45,500	ASSESSED
\$4,625	REDUCED
\$9,600	COLLECTED

Criminal/Civil Actions		
0	REFERRALS FOR CRIMINAL/CIVIL ACTION .	
0	CRIMINAL ACTIONS FILED	
0	CIVIL ACTIONS FILED	

Office of the Attorney General/Disciplinary Actions		
8	CASES OPENED/INITIATED	
5	CASES CLOSED	
8	CASES PENDING	

Number of Days to Complete AG Cases		
1	1 YEAR	
4	1 TO 2 YEARS	
0	2 TO 3 YEARS	
0	3 TO 4 YEARS	
0	OVER 4 YEARS	
492	AVERAGE NUMBER DAYS TO IMPOSE DISCIPLINE	

Formal Actions Filed/Withdrawn/Dismissed		
0	STATEMENTS OF ISSUES FILED	
2	ACCUSATIONS FILED	
0	RESTRAINING/RESTRICTION/SUSPENSION ORDERS GRANTED	
0	STATEMENTS OF ISSUES WITHDRAWN/DISMISSED	
0	ACCUSATIONS WITHDRAWN/DISMISSED	

Administrative Outcomes/Final Orders		
0	LICENSE APPLICATIONS DENIED	
2	REVOCATION	
1	SURRENDER OF LICENSE	
0	PROBATION WITH SUSPENSION	
0	SUSPENSION ONLY	
2	PROBATION ONLY	
0	PUBLIC REPRIMAND	
0	OTHER DECISIONS	

Petition for Modification or Termination of Probation			
0	GRANTED		
0	DENIED		
0	TOTAL		

Petition for Reinstatement of Revoked License/ Registration/Certification		
0	GRANTED	
0	DENIED	
0	TOTAL	

Cost Recovery to DCA		
\$3,000	ORDERED	
\$500	COLLECTED .	

Consumer Restitution to Consumers/Refunds/Savings		
\$0	RESTITUTION ORDERED	
\$905	AMOUNT REFUNDED	
\$0	REWORK AT NO CHARGE	
\$0	ADJUSTMENTS IN MONEY OWED/PRODUCT RETURNED/EXCHANGED	
\$905	TOTAL SAVINGS ACHIEVED FOR CONSUMERS	

### DENTAL BOARD OF CALIFORNIA

# **Dentistry**

Licenses and regulates dentists, registered dental assistants, registered dental assistants in extended functions, and holders of orthodontic assistant and dental sedation assistant permits.

STAFF:

70.3 civil service; 1 exempt

LICENSES AND PERMITS:

97,845

**BOARD MEMBERSHIP:** 

10 dental professionals, 4 public representatives

STRATEGIC PLAN ADOPTED:

2010

www.dbc.ca.gov



### **MAJOR ACCOMPLISHMENTS**

- Appointed a Dental Assisting Council to consider all matters relating to dental assistants in California and to make recommendations to the Board and its committees. Council members participated in their first Board meeting in May 2012.
- Granted reapproval of the University De La Salle, Bajio School of Dentistry in Leon, Guanajuato, Mexico in accordance with Business and Professions Code section 1636.4(g) for an additional seven years.
- Served seven search warrants resulting in the arrest of nine suspects for various unlicensed practices. Investigators, often working with the Los Angeles County Health Authority Law Enforcement Task Force (HALT) seized illegal prescription drugs, dentistry equipment, and contraband which resulted in 11 criminal filings.
- Donated in excess of \$8,000 worth of dental equipment seized during a criminal case to nonprofit organizations for underserved communities in Africa and Mexico.
- Provided educational presentations of the Board's licensing and enforcement roles to graduating dental students at four California universities.
- Revised the Registered Dental Assistant Written and Law and Ethics Examinations.
- Held two General Anesthesia/Conscious Sedation Evaluator Calibration courses, one in Northern California and one in Southern California, to ensure that the Board's evaluators are trained to assess the competency of general anesthesia and/or conscious sedation permit holders.

### **MAJOR NEW LEGISLATION OR REGULATIONS**

 Senate Bill 540, Price (Chapter 385, Statutes of 2011) extends the licensing, regulatory, and enforcement authority of the Board until January 1, 2016, changes the composition of the Board from 14 to 15, establishes a Dental Assisting Counsel, and makes several changes to the provisions of the Dental Practice Act.

Initial Licenses/Certificates/Permits				
			İ	
TYPE	APPS RECEIVED	ISSUED	RENEWED	
ADDITIONAL OFFICE PERMIT	247	238	886	
CONSCIOUS SEDATION PERMIT	62	56	210	
DENTIST LICENSE	1,070	1,031	17,426	
ELECTIVE FACIAL COSMETIC SURGERY	2	1	11	
FICTITIOUS NAME PERMIT	544	580	2,403	
GENERAL ANESTHESIA PERMIT	37	40	392	
MOBILE DENTAL CLINIC	3	3	10	
MEDICAL GENERAL ANESTHESIA PERMIT	17	17	20	
ORAL CONSCIOUS SEDATION CERTIFICATE	167	202	7,020	
ORAL AND MAXILLOFACIAL SURGERY PERMIT	6	4	38	
REGISTERED PROVIDER	139	127	562	
SPECIAL PERMIT	4	5	27	
REGISTERED DENTAL ASSISTANT (RDA)	2,842	1,767	15,745	
RDA IN EXTENDED FUNCTIONS (RDAEF)	100	65	622	
ORTHODONTIC ASSISTANT (OA)	54	18	6	
DENTAL SEDATION ASSISTANT (DSA)	8	9	0	

Licensing Populati	on by Type		
ТҮРЕ	CERTIFICATES/ PERMITS	LICENSES/ REGISTRATIONS	APPROVALS
ADDITIONAL OFFICE PERMIT	2,044	N/A	N/A
CONSCIOUS SEDATION PERMIT	483	N/A	N/A
DENTIST LICENSE	N/A	41,933	N/A
ELECTIVE FACIAL COSMETIC SURGERY	21	N/A	N/A
FICTITIOUS NAME PERMIT	5,309	N/A	N/A
GENERAL ANESTHESIA PERMIT	825	N/A	N/A
MOBILE DENTAL CLINIC	23	N/A	N/A
MEDICAL GENERAL ANESTHESIA PERMIT	64	N/A	N/A
ORAL CONSCIOUS SEDATION CERTIFICATE	2,240	N/A	N/A
ORAL AND MAXILLOFACIAL SURGERY PERMIT	33	83	N/A
REGISTERED PROVIDER	33	1,321	N/A
SPECIAL PERMIT	33	N/A	N/A
REGISTERED DENTAL ASSISTANT (RDA)	33	43,997	N/A
RDA IN EXTENDED FUNCTIONS (RDAEF)	33	1,444	N/A
ORTHODONTIC ASSISTANT (OA)	29	N/A	N/A
DENTAL SEDATION ASSISTANT (DSA)	12	N/A	N/A

Renewal and Continuing Education				
TYPE	FREQUENCY OF RENEWAL	NUMBER CE HOURS REQUIRED EACH CYCLE		
ADDITIONAL OFFICE PERMIT	EVERY 2 YEARS	0		
CONSCIOUS SEDATION PERMIT	EVERY 2 YEARS	15		
DENTIST LICENSE	EVERY 2 YEARS	50		
ELECTIVE FACIAL COSMETIC SURGERY	EVERY 2 YEARS	0		
FICTITIOUS NAME PERMIT	EVERY 2 YEARS	0		
GENERAL ANESTHESIA PERMIT	EVERY 2 YEARS	24		
MOBILE DENTAL CLINIC	EVERY 2 YEARS	0		
MEDICAL GENERAL ANESTHESIA PERMIT	EVERY 2 YEARS	24		
ORAL CONSCIOUS SEDATION CERTIFICATE	EVERY 2 YEARS	7		
ORAL AND MAXILLOFACIAL SURGERY PERMIT	EVERY 2 YEARS	50		
REGISTERED PROVIDER	EVERY 2 YEAR	0		
SPECIAL PERMIT	EVERY YEAR	25		
REGISTERED DENTAL ASSISTANT (RDA)	EVERY 2 YEAR	25		
RDA IN EXTENDED FUNCTIONS (RDAEF)	EVERY 2 YEAR	25		
ORTHODONTIC ASSISTANT (OA)	EVERY 2 YEAR	25		
DENTAL SEDATION ASSISTANT	EVERY 2 YEAR	25		

Exams			
TYPE	PASS	FAIL	TOTAL
*DDS	N/A	N/A	N/A
RDA AND RDAEF	2,273	433	2,706
TOTALS	2,273	433	2,706

<sup>\*</sup>SEE SECTION 139 REPORT, PAGE 152

Consumer Complaints-Intake	
2,808	RECEIVED
4	CLOSED WITHOUT REFERRAL FOR INVESTIGATION
2,796	REFERRED FOR INVESTIGATION
33	PENDING

Conviction/Arrest Notification Complaints	
742	RECEIVED
775	CLOSED/REFERRED FOR INVESTIGATION
2	PENDING

Inspections	
151	INSPECTIONS CONDUCTED
5	INSPECTION CITATIONS ISSUED

Investigations	
3,569	OPENED
3,505	CLOSED
1,565	PENDING

Number of	Number of Days to Complete Intake and Investigations	
1,819	UP TO 90 DAYS	
839	91 TO 180 DAYS	
351	181 DAYS TO 1 YEAR	
287	1 TO 2 YEARS	
178	2 TO 3 YEARS	
31	OVER 3 YEARS	
156	AVERAGE NUMBER OF DAYS TO COMPLETE INTAKE AND INVESTIGATION	

Citations and Fines	
15	ISSUED
13	ISSUED WITH A FINE
4	WITHDRAWN
1	DISMISSED
339	AVERAGE NUMBER OF DAYS TO ISSUE A CITATION AND FINE

Total Amount of Fines	
\$23,000	ASSESSED
\$0	REDUCED
\$10,469	COLLECTED

Criminal/Civil Actions	
11	REFERRALS FOR CRIMINAL/CIVIL ACTION
11	CRIMINAL ACTIONS FILED
0	CIVIL ACTIONS FILED

Office of the Attorney General/Disciplinary Actions	
173	CASES OPENED/INITIATED
114	CASES CLOSED
229	CASES PENDING

Number of [	Number of Days to Complete AG Cases	
18	1 YEAR	
26	1 TO 2 YEARS	
23	2 TO 3 YEARS	
27	3 TO 4 YEARS	
20	OVER 4 YEARS	
950	AVERAGE NUMBER OFDAYS TO IMPOSE DISCIPLINE	

Formal Actions Filed/Withdrawn/Dismissed	
39	STATEMENTS OF ISSUES FILED
99	ACCUSATIONS FILED
6	RESTRAINING/RESTRICTION/SUSPENSION ORDERS GRANTED
0	STATEMENTS OF ISSUES WITHDRAWN/DISMISSED
8	ACCUSATIONS WITHDRAWN/DISMISSED

Administrat	Administrative Outcomes/Final Orders	
7	LICENSE APPLICATIONS DENIED	
30	REVOCATION	
6	SURRENDER OF LICENSE	
57	PROBATION WITH SUSPENSION	
2	SUSPENSION ONLY	
6	PROBATION ONLY	
13	PUBLIC REPRIMAND	
8	OTHER DECISIONS	

### Petitions to Revoke Probation Filed/Petitions and Accusations to Revoke Probation Filed 16 TOTAL NUMBER FILED

Subsequent Disciplinary—Administrative Outcomes/ Final Orders	
8	REVOCATION
2	SURRENDER OF LICENSE
0	PROBATION WITH SUSPENSION
0	SUSPENSION ONLY
2	PROBATION ONLY
0	PUBLIC REPRIMAND
0	OTHER DECISIONS

Petition for Modification or Termination of Probation		
7	GRANTED	
1	DENIED	
8	TOTAL	

Petition for Reinstatement of Revoked License/ Registration/Certification	
3	GRANTED
4	DENIED
7	TOTAL

Cost Recovery to DCA	
\$457,929	ORDERED
\$217,304	COLLECTED

Consumer Restitution to Consumers/Refunds/Savings	
\$27,774	RESTITUTION ORDERED .
N/A	AMOUNT REFUNDED
N/A	REWORK AT NO CHARGE
N/A	ADJUSTMENTS IN MONEY OWED/PRODUCT RETURNED/EXCHANGED
N/A	TOTAL SAVINGS ACHIEVED FOR CONSUMERS





DENTAL HYGIENE COMMITTEE OF CALIFORNIA

# Dental Hygiene

Licenses and regulates dentists, registered dental assistants, registered dental assistants in extended functions, and holders of orthodontic assistant and dental sedation assistant permits.

STAFF:

7.2 civil service; 1 exempt

LICENSES AND PERMITS:

30,385

ADVISORY COMMITTEE MEMBERSHIP:

5 dental professionals; 4 public representatives

STRATEGIC PLAN ADOPTED:

September 2010

www.dhcc.ca.gov

### **MAJOR ACCOMPLISHMENTS**

- Filled staff positions for examination analyst, enforcement analyst, and administrative analyst positions.
- Continued development of the Registered Dental Hygienist in Alternative Practice law and ethic examination.

### **MAJOR NEW LEGISLATION OR REGULATIONS**

Senate Bill 1202, Leno (Chapter 331, Statutes of 2012) provides mobile
dental hygiene clinics to underserved areas, establishes permits for
out-of-state licensees to teach in California dental hygiene schools, and
adds provisions for California dental hygiene schools to create extramural
dental facilities to enhance students' clinical experience.

Initial Licenses/Certificates/Permits			
TYPE	APPS RECEIVED	ISSUED	RENEWED
RDH	858	779	9,870
RDHEF	0	0	16
RDHAP	61	62	220
FNP	52	51	43

RDH - Registered Dental Hygienist

RDHAP - Registered Registered Dental Hygienist in Extended Functions

RDHEF - Registered Dental Hygienist in Alternative Practice

FNP - Fictitious Name Permit

Licensing Population by Type			
ТҮРЕ	CERTIFICATES/ PERMITS	LICENSES/ REGISTRATIONS	APPROVALS
RDH	N/A	29,828	N/A
RDHAP	N/A	431	N/A
RDHEF	N/A	38	N/A
FNP	88	N/A	N/A

Renewal and Continuing Education		
ТҮРЕ	FREQUENCY OF RENEWAL	NUMBER CE HOURS REQUIRED EACH CYCLE
RDH	EVERY 2 YEARS	25
RDHAP	EVERY 2 YEARS	35
RDHEF	EVERY 2 YEARS	25

Exams		
PASS	FAIL	TOTAL
526	85	611

### **Summary of Enforcement Activity**

Consumer Complaints-Intake	
10	RECEIVED
0	CLOSED WITHOUT REFERRAL FOR INVESTIGATION
10	REFERRED FOR INVESTIGATION
0	PENDING

Conviction/Arrest Notification Complaints	
205	RECEIVED
212	CLOSED/REFERRED FOR INVESTIGATION
0	PENDING

### Inspections NOT APPLICABLE TO THIS PROGRAM

Investigations	
222	OPENED
224	CLOSED
26	PENDING

Number of I	Number of Days to Complete Intake and Investigations	
185	UP TO 90 DAYS	
18	91 TO 180 DAYS	
15	181 DAYS TO 1 YEAR	
5	1 TO 2 YEARS	
1	2 TO 3 YEARS	
0	OVER 3 YEARS	
49	AVERAGE NUMBER OF DAYS TO COMPLETE INTAKE AND INVESTIGATION	

Citations and Fines	
0	ISSUED
0	ISSUED WITH A FINE
0	WITHDRAWN
0	DISMISSED
0	AVERAGE NUMBER OF DAYS TO ISSUE A CITATION AND FINE

Total Amount of Fines	
\$0	ASSESSED
\$0	REDUCED
\$0	COLLECTED

Criminal/Civil Actions	
0	REFERRALS FOR CRIMINAL/CIVIL ACTION
0	CRIMINAL ACTIONS FILED
0	CIVIL ACTIONS FILED

Office of the Attorney General/Disciplinary Actions	
4	CASES OPENED/INITIATED
3	CASES CLOSED
4	CASES PENDING

Number of Days to Complete AG Cases	
0	1 YEAR
1	1 TO 2 YEARS
1	2 TO 3 YEARS
0	3 TO 4 YEARS
0	OVER 4 YEARS
785	AVERAGE NUMBER OF DAYS TO IMPOSE DISCIPLINE

Formal Actions Filed/Withdrawn/Dismissed	
0	STATEMENTS OF ISSUES FILED
1	ACCUSATIONS FILED
0	RESTRAINING/RESTRICTION/SUSPENSION ORDERS GRANTED
0	STATEMENTS OF ISSUES WITHDRAWN/DISMISSED
0	ACCUSATIONS WITHDRAWN/DISMISSED

Administrative Outcomes/Final Orders	
0	LICENSE APPLICATIONS DENIED
1	REVOCATION
0	SURRENDER OF LICENSE
0	PROBATION WITH SUSPENSION

0	SUSPENSION ONLY
2	PROBATION ONLY
0	PUBLIC REPRIMAND
0	OTHER DECISIONS

Petition for Modification or Termination of Probation	
0	GRANTED
0	DENIED
0	TOTAL

Petition for Reinstatement of Revoked License/ Registration/Certification	
0	GRANTED
1	DENIED
1	TOTAL

	Cost Recovery to DCA	
ľ	\$19,433	ORDERED
	\$0	COLLECTED

Consumer Restitution to Consumers/Refund /Savings		
\$10,000	RESTITUTION ORDERED	
\$0	AMOUNT REFUNDED	
\$0	REWORK AT NO CHARGE	
\$0	ADJUSTMENTS IN MONEY OWED/PRODUCT RETURNED/EXCHANGED	
\$0	TOTAL SAVINGS ACHIEVED FOR CONSUMERS	

BUREAU OF ELECTRONIC & APPLIANCE REPAIR, HOME FURNISHINGS & THERMAL INSULATION

## BEARHFTI

Licenses and registers electronic and appliance repair businesses and has jurisdiction over sale and administration of service contracts on various consumer products. Regulates the manufacture and sale of upholstered furniture, bedding, and thermal insulation products; tests for flammability and sanitization.

STAFF:

41.9 civil service, 1 exempt

LICENSES AND

REGISTRATIONS:

BUREAU ADVISORY COUNCILS:

11 industry representatives; 1 public representatives

STRATEGIC PLAN ADOPTED:

2007

40,437

www.bearhfti.ca.gov



- Relocated to a new office after more than 30 years in the prior location.
   The new facility includes a full-scale test laboratory and meets State Fire Marshal and Cal-OSHA requirements.
- Implemented an online credit card payment system for licensees to use when paying their fees.
- Began efforts to revise the Bureau's nearly 40-year-old upholstered furniture flammability standard, known as Technical Bulletin 117.

### **MAJOR NEW LEGISLATION OR REGULATIONS**

NONE



Initial Licenses/Certificates/Permits			
initial Licenses/Ce	ertificates/ Per	mits	ı
TYPE	APPS RECEIVED	ISSUED	RENEWED
BEDDING RETAILER	286	265	661
CUSTOM UPHOLSTERER	22	13	224
FURNITURE AND BEDDING MANUFACTURER	134	122	602
FURNITURE AND BEDDING RETAILER	853	1,032	5,680
FURNITURE AND BEDDING WHOLESALER	27	21	78
FURNITURE RETAILER	130	99	819
IMPORTER	669	639	1,155
SANITIZER	11	7	4
SUPPLY DEALER	5	3	62
THERMAL INSULATION	9	9	118
APPLIANCE SERVICE DEALER	244	225	2,152
COMBINATION SERVICE DEALER	89	88	460
ELECTRONIC SERVICE DEALER	872	798	4,626
SERVICE CONTRACT ADMINISTRATOR	10	9	29
SERVICE CONTRACT SELLER	1,523	1,474	7,700

Licensing by Population Type			
ТҮРЕ	CERTIFICATES/ PERMITS	LICENSES/ REGISTRATIONS	APPROVALS
BEDDING RETAILER	N/A	1,954	N/A
CUSTOM UPHOLSTERER	N/A	493	N/A
FURNITURE AND BEDDING MANUFACTURER	N/A	1,415	N/A
FURNITURE AND BEDDING RETAILER	N/A	11,258	N/A
FURNITURE AND BEDDING WHOLESALER	N/A	189	N/A
FURNITURE RETAILER	N/A	3,578	N/A
IMPORTER	N/A	3,584	N/A
SANITIZER	N/A	15	N/A
SUPPLY DEALER	N/A	132	N/A
THERMAL INSULATION	N/A	125	N/A
APPLIANCE SERVICE DEALER	N/A	2,396	N/A
COMBINATION SERVICE DEALER	N/A	524	N/A
ELECTRONIC SERVICE DEALER	N/A	5,400	N/A
SERVICE CONTRACT ADMINISTRATOR	N/A	39	N/A
SERVICE CONTRACT SELLER	N/A	9,335	N/A

Renewal and Continuing Education			
ТҮРЕ	FREQUENCY OF RENEWAL	NUMBER CE HOURS REQUIRED EACH CYCLE	
BEDDING RETAILER	EVERY 2 YEARS	0	
CUSTOM UPHOLSTERER	EVERY 2 YEARS	0	
FURNITURE AND BEDDING MANUFACTURER	EVERY 2 YEARS	0	
FURNITURE AND BEDDING RETAILER	EVERY 2 YEARS	0	
FURNITURE AND BEDDING WHOLESALER	EVERY 2 YEARS	0	
FURNITURE RETAILER	EVERY 2 YEARS	0	
IMPORTER	EVERY 2 YEARS	0	
SANITIZER	EVERY 2 YEARS	0	
SUPPLY DEALER	EVERY 2 YEARS	0	
THERMAL INSULATION	EVERY 2 YEARS	0	
APPLIANCE SERVICE DEALER	EVERY YEAR	0	
COMBINATION SERVICE DEALER	EVERY YEAR	0	
ELECTRONIC SERVICE DEALER	EVERY YEAR	0	
SERVICE CONTRACT ADMINISTRATOR	EVERY YEAR	0	
SERVICE CONTRACT SELLER	EVERY YEAR	0	

### **Summary of Enforcement Activity**

Exams	
NOT APPLICABLE TO THIS PROGRAM	И

Consumer Complaints-Intake	
1,889	RECEIVED
6	CLOSED WITHOUT REFERRAL FOR INVESTIGATION
1,906	REFERRED FOR INVESTIGATION
9	PENDING

Conviction/Arrest Notification Complaints	
0	RECEIVED
0	CLOSED/REFERRED FOR INVESTIGATION
0	PENDING

Inspections	
4,498	INSPECTIONS CONDUCTED
35	INSPECTIONS CITATIONS ISSUED

Investigations	
1,905	OPENED
1,858	CLOSED
335	PENDING

Number of	Number of Days to Complete Intake and Investigations		
1,441	UP TO 90 DAYS		
243	91 TO 180 DAYS		
98	181 DAYS TO 1 YEAR		
76	1 TO 2 YEARS		
0	2 TO 3 YEARS		
0	OVER 3 YEARS		
66	AVERAGE NUMBER OF DAYS TO COMPLETE INTAKE AND INVESTIGATION		

Citations and Fines		
119	ISSUED	
112	ISSUED WITH A FINE	
33	WITHDRAWN	
2	DISMISSED	
110	AVERAGE NUMBER OF DAYS TO ISSUE A CITATION AND FINE	

Total Amount of Fines		
\$39,350	ASSESSED	
\$0	REDUCED	
\$18,000	COLLECTED	

Criminal/Civil Actions	
NOT APPLICABLE TO THIS PROGRAM	

Office of the Attorney General/Disciplinary Actions		
11	CASES OPENED/INITIATED	
8	CASES CLOSED	
18	CASES PENDING	

Number of Days to Complete AG Cases			
0	1 YEAR		
0	1 TO 2 YEARS		
0	2 TO 3 YEARS		
0	3 TO 4 YEARS		
0	OVER 4 YEARS		
0	AVERAGE NUMBER OF DAYS TO IMPOSE DISCIPLINE		

Formal Actions Filed/Withdrawn/Dismissed		
10	STATEMENTS OF ISSUES FILED	
1	ACCUSATIONS FILED	
0	RESTRAINING/RESTRICTION/SUSPENSION ORDERS GRANTED	
0	STATEMENTS OF ISSUES WITHDRAWN/DISMISSED	
0	ACCUSATIONS WITHDRAWN/DISMISSED	

Administrative Outcomes/Final Orders				
4	LICENSE APPLICATIONS DENIED			
2	REVOCATION			
0	SURRENDER OF LICENSE			
0	PROBATION WITH SUSPENSION			
0	SUSPENSION ONLY			
1	PROBATION ONLY			
0	PUBLIC REPRIMAND			
0	OTHER DECISIONS			

Petition for Modification or Termination of Probation			
0	GRANTED		
0	DENIED		
0	TOTAL		

Petition for Reinstatement of Revoked License/ Registration/Certification		
0	GRANTED	
0	DENIED	
0	TOTAL	

Cost Recovery to DCA		
\$0	ORDERED	
\$0	COLLECTED	

Consumer Restitution to Consumers/Refunds/Savings			
\$0	RESTITUTION ORDERED		
\$191,124	AMOUNT REFUNDED		
\$43,666	REWORK AT NO CHARGE		
\$73,609	ADJUSTMENTS IN MONEY OWED/PRODUCT RETURNED/EXCHANGED		
\$308,399	TOTAL SAVINGS ACHIEVED FOR CONSUMERS		

STATE BOARD OF GUIDE DOGS FOR THE BLIND

# **Guide Dogs**

Licenses and regulates schools and instructors that train and supply guide dogs for the blind.

#### STAFF:

1.7 civil service, 1 exempt

LICENSES AND APPROVALS:

115

**BOARD MEMBERSHIP:** 

2 guide dog users; 5 public representatives

STRATEGIC PLAN ADOPTED:

**November 2009** 

www.guidedogboard.ca.gov

guide dog board

### MAJOR ACCOMPLISHMENTS

- Posted tip sheets for consumers, first responders, and veterinarians to the Guide Dog Board Web site.
- Continued work on occupational analysis for the guide dog instructor application and licensing processes.

#### MAJOR NEW LEGISLATION OR REGULATIONS

- Amended the following sections of Title 16, California Code of Regulations: 2252 (Definitions), 2275 (Sterilization of Dogs), 2284 (Instructor - When License Required), 2295 (Issuance of Citations and Fines), 2295.1 (Criteria to Be Considered), 2295.2 (Contested Citations), 2295.3 (Citations for Unlicensed Practice). The changes do the following:
  - Better define what is a "guide dog," "client," "guide dog team," "apprentice," and "instruction."
  - Clarify the level of supervision required for an apprentice.
  - Clarify that a blind person receiving a guide dog will also receive a certificate stating that the dog has been spayed or neutered.
  - Adopt regulations to implement a cite-and-fine program for licensees as well as the ability to cite person who are acting in the capacity of a licensee without a license.
- Senate Bill 944, Committee on Business, Professions and Economic Development (Chapter 432, Statutes of 2011) clarifies that the Executive Officer keeps all the records of the Board; clarifies that the Board should receive instructor license applications and fees; repeals the reference to seeing-eye dog; clarifies that no person shall sell, give, or furnish any guide dog that is not spayed or neutered; and amends delivery of verification from veterinarian that the immunizations, sterilization and examination of health to "when the dog is assigned to the client."
- SB 543, Steinberg (Chapter 448, Statutes of 2011) allows the Board to continue providing consumer protection and gives the Legislature time to review the Board's operations during a future sunset review hearing.

Initial Licenses/Certificates/Permits			
TYPE	APPS RECEIVED	ISSUED	RENEWED
GUIDE DOG INSTRUCTOR	7	7	102
GUIDE DOG SCHOOL	0	0	3
FUNDRAISING LICENSE	0	0	0
INACTIVE INSTRUCTOR	2	2	1

Licensing Population by Type			
ТҮРЕ	CERTIFICATES/ PERMITS	LICENSES/ REGISTRATIONS	APPROVALS
GUIDE DOG INSTRUCTOR	0	102	7
GUIDE DOG SCHOOL	0	3	0
FUNDRAISING LICENSE	0	0	0
INACTIVE INSTRUCTOR	0	1	2

Renewal and Continuing Education		
ТҮРЕ	FREQUENCY OF RENEWAL	NUMBER CE HOURS REQUIRED EACH CYCLE
GUIDE DOG INSTRUCTOR	EVERY YEAR	8
GUIDE DOG SCHOOL	EVERY YEAR	N/A
FUNDRAISING LICENSE	N/A	N/A
INACTIVE INSTRUCTOR	EVERY YEAR	N/A

Exams		
PASS	FAIL	TOTAL
7	0	7

Consumer Complaints-Intake	
2	RECEIVED
2	CLOSED WITHOUT REFERRAL FOR INVESTIGATION
0	REFERRED FOR INVESTIGATION
0	PENDING

Conviction/Arrest Notification Complaints	
0	RECEIVED
0	CLOSED/REFERRED FOR INVESTIGATION
0	PENDING

Inspections	
3	INSPECTIONS CONDUCTED
0	INSPECTION CITATIONS ISSUED

Investigations	
0	OPENED
0	CLOSED
0	PENDING

Number of Days to Complete Intake and Investigations	
0	UP TO 90 DAYS
0	91 TO 180 DAYS
0	181 DAYS TO 1 YEAR
0	1 TO 2 YEARS
0	2 TO 3 YEARS
0	OVER 3 YEARS
0	AVERAGE NUMBER OF DAYS TO COMPLETE INTAKE AND INVESTIGATION

Citations and Fines	
0	ISSUED
0	ISSUED WITH A FINE
0	WITHDRAWN
0	DISMISSED
0	AVERAGE NUMBER OF DAYS TO ISSUE A CITATION AND FINE

Total Amount of Fines	
0	ASSESSED
0	REDUCED
0	COLLECTED

Criminal/Civil Actions	
0	REFERRALS FOR CRIMINAL/CIVIL ACTION
0	CRIMINAL ACTIONS FILED
0	CIVIL ACTIONS FILED

Office of the Attorney General/Disciplinary Actions	
0	CASES OPENED/INITIATED
0	CASES CLOSED
0	CASES PENDING

Number of Days to Complete AG Cases	
0	1 YEAR
0	1 TO 2 YEARS
0	2 TO 3 YEARS
0	3 TO 4 YEARS
0	OVER 4 YEARS
0	AVERAGE NUMBER OF DAYS TO IMPOSE DISCIPLINE

Formal Action	Formal Actions Filed/Withdrawn/Dismissed		
0	STATEMENTS OF ISSUES FILED		
0	ACCUSATIONS FILED		
0	RESTRAINING/RESTRICTION/SUSPENSION ORDERS GRANTED		
0	STATEMENTS OF ISSUES WITHDRAWN/DISMISSED		
0	ACCUSATIONS WITHDRAWN/DISMISSED		

Administrative Outcomes/Final Orders		
0	LICENSE APPLICATIONS DENIED	
0	REVOCATION	
0	SURRENDER OF LICENSE	
0	PROBATION WITH SUSPENSION	
0	SUSPENSION ONLY	
0	PROBATION ONLY	
0	PUBLIC REPRIMAND	
0	OTHER DECISIONS	

Petition for Modification or Termination of Probation		
0	GRANTED	
0	DENIED	
0	TOTAL	

Petition for Reinstatement of Revoked License/ Registration/Certification	
0	GRANTED
0	DENIED
0	TOTAL

Cost Recovery to DCA	
\$0	ORDERED .
\$0	COLLECTED

Consumer Restitution to Consumers/Refunds/Savings		
\$0	RESTITUTION ORDERED	
\$0	AMOUNT REFUNDED	
\$0	REWORK AT NO CHARGE	
\$0	ADJUSTMENTS IN MONEY OWED/PRODUCT RETURNED/EXCHANGED	
\$0	TOTAL SAVINGS ACHIEVED FOR CONSUMERS	

LANDSCAPE ARCHITECTS TECHNICAL COMMITTEE

# LandscapeArchitects

Licenses and regulates landscape architects.

#### STAFF:

### 5.2 civil service

LICENSES AND APPROVALS:

3,503

**COMMITTEE MEMBERSHIP:** 

5 licensees

STRATEGIC PLAN ADOPTED:

June 2012

www.latc.ca.gov

### **MAJOR ACCOMPLISHMENTS**

- Completed Sunset Review with no findings or recommendations from the Legislature. The Committee's Sunset date was extended to 2016.
- Convened an Exceptions and Exemptions Task Force to determine how the Committee can ensure clarity about Business and Professions Code Division 3, Chapter 3.5, Article 3, section 5641 Chapter Exceptions, Exemptions and ensure that these provisions adequately protect the public health, safety, and welfare.
- Convened a University of California Extension Certificate Program Task
  Force to review and develop the standards and procedures for approval of
  the extension certificate programs and conduct reviews of the programs
  using the new procedures.
- Developed a new California Supplemental Examination to ensure that candidates are tested on critical California-specific issues and that other issues on the national examination are covered sufficiently.
- Improved enforcement program caseload statistics by 55 percent.

### **MAJOR NEW LEGISLATION OR REGULATIONS**

- Obtained approval of regulations to allow a candidate who has a Boardapproved degree in landscape architecture or an extension certificate in landscape architecture from a Board-approved school to take the multiple-choice sections of the Landscape Architect Registration Examination early.
- Obtained approval of regulations to allow one year of education credit for a degree in architecture which consists of at least a four-year curriculum that has been accredited by the National Architectural Accrediting Board or partial completion of either a degree in landscape architecture from an approved school or an extension certificate in landscape architecture from an approved school.

Initial Licenses/Certificates/Permits			
TYPE	APPS RECEIVED	ISSUED	RENEWED
APPLICATION FOR ELIGIBILITY	105	N/A	N/A
APPLICATION FOR INITIAL LICENSE	90	90	1.696

Licensing Population by Type			
ТҮРЕ	CERTIFICATES/ PERMITS	LICENSES/ REGISTRATIONS	APPROVALS
LANDSCAPE ARCHITECT LICENSE	N/A	3,503	N/A

Renewal and Continuing Education		
ТҮРЕ	FREQUENCY OF RENEWAL	NUMBER CE HOURS REQUIRED EACH CYCLE
LANDSCAPE ARCHITECT LICENSE RENEWAL	EVERY 2 YEARS	0

Exam Results			
EXAM TITLE	PASS	FAIL	TOTAL
LANDSCAPE ARCHITECT REGISTRATION EXAMINATION (LARE)	462	294	756
CALIFORNIA SUPPLEMENTAL EXAMINATION (CSE)	94	10	104
TOTALS	556	304	860

### **Summary of Enforcement Activity**

Consumer Complaints-Intake		
28 RECEIVED		
0	CLOSED WITHOUT REFERRAL FOR INVESTIGATION	
28	28 REFERRED FOR INVESTIGATION	
0	PENDING	

Conviction/Arrest Notification Complaints		
<b>o</b> received		
0	O CLOSED/REFERRED FOR INVESTIGATION	
O PENDING		

### Inspections NOT APPLICABLE TO THIS PROGRAM

Investigations	
28	OPENED
59	CLOSED
26	PENDING

Number of	Number of Days to Complete Intake and Investigations	
7	UP TO 90 DAYS	
5	91 TO 180 DAYS	
1	181 DAYS TO 1 YEAR	
38	1 TO 2 YEARS	
8	2 TO 3 YEARS	
0	OVER 3 YEARS	
516	AVERAGE NUMBER OF DAYS TO COMPLETE INTAKE AND INVESTIGATION	

Citations and Fines	
0	ISSUED
0	ISSUED WITH A FINE
2	WITHDRAWN
0	DISMISSED
0	AVERAGE NUMBER OF DAYS TO ISSUE A CITATION AND FINE

Total Amount of Fines	
\$0	ASSESSED
\$3,200	REDUCED
\$300	COLLECTED

Criminal/Civil Actions	
0	REFERRALS FOR CRIMINAL/CIVIL ACTION
0	CRIMINAL ACTIONS FILED
0	CIVIL ACTIONS FILED

Office of the Attorney General/Disciplinary Actions	
0	CASES OPENED/INITIATED
0	CASES CLOSED
0	CASES PENDING

Number of Days to Complete AG Cases	
0	1 YEAR
0	1 TO 2 YEARS
0	2 TO 3 YEARS
0	3 TO 4 YEARS
0	OVER 4 YEARS
0	AVERAGE NUMBER OF DAYS TO IMPOSE DISCIPLINE

Formal Actions Filed/Withdrawn/Dismissed	
0	STATEMENTS OF ISSUES FILED
0	ACCUSATIONS FILED
0	RESTRAINING/RESTRICTION/SUSPENSION ORDERS GRANTED
0	STATEMENTS OF ISSUES WITHDRAW /DISMISSED
1	ACCUSATIONS WITHDRAWN /DISMISSED

Administrative Outcomes/Final Orders	
0	LICENSE APPLICATIONS DENIED
0	REVOCATION
0	SURRENDER OF LICENSE
0	PROBATION WITH SUSPENSION
0	SUSPENSION ONLY
0	PROBATION ONLY
0	PUBLIC REPRIMAND
0	OTHER DECISIONS

Petition for Modification or Termination of Probation	
0	GRANTED
0	DENIED
0	TOTAL

Petitions to Revoke Probation Filed/Petitions and Accusations to Revoke Probation Filed	
0	TOTAL NUMBER FILED

Subsequent Disciplinary—Administrative Outcomes/ Final Orders	
0	REVOCATION
0	SURRENDER OF LICENSE
0	PROBATION WITH SUSPENSION
0	SUSPENSION ONLY
0	PROBATION ONLY
0	PUBLIC REPRIMAND
0	OTHER DECISIONS

Petition for Reinstatement of Revoked License/ Registration/Certification	
0	GRANTED
0	DENIED
0	TOTAL

Cost Recovery to DCA	
\$0	ORDERED
\$0	COLLECTED

Consumer Restitution to Consumers/Refunds/Savings	
\$0	RESTITUTION ORDERED
\$0	AMOUNT REFUNDED
\$0	REWORK AT NO CHARGE
\$0	ADJUSTMENTS IN MONEY OWED/PRODUCT RETURNED/EXCHANGED
\$0	TOTAL SAVINGS ACHIEVED FOR CONSUMERS





### MEDICAL BOARD OF CALIFORNIA

## **Medical Board**

Licenses and regulates physicians and certain allied healthcare professionals.

STAFF:

282.2 civil service; 1 exempt

LICENSES AND PERMITS:

150,264

**BOARD MEMBERSHIP:** 

8 licensed physicians; 7 public representatives

STRATEGIC PLAN ADOPTED:

2012

www.mbc.ca.gov



### **MAJOR ACCOMPLISHMENTS**

- Constructed and launched on the Board's Web site the Outpatient Surgery Setting Database, which allows consumers to research outpatient surgery settings. The search results will show which agency has accredited the facility, the date of first accreditation, when the accreditation expires, the setting type, the location and phone number, and specialties.
- Established regulations to authorize healthcare practitioners who are licensed outside California to provide short-term, voluntary healthcare services to uninsured Californians.
- Expanded the Board's newsletter by adding audio and video links to news from the U.S. Centers for Disease Control and Prevention, U.S. Health and Human Services Agency, and others. Additionally, the Board has switched to an online version of the newsletter, although printed copies will still be mailed out if requested.
- Implemented a new, interactive Expert Reviewer Training program to enhance the quality of the opinions rendered by Expert Reviewers. More than 100 Expert Reviewers participated in the first training session.

#### MAJOR NEW LEGISLATION OR REGULATIONS

- Assembly Bill 415, Logue (Chapter 547, Statutes of 2011) repeals
  existing law related to telemedicine and replaces it with the Telehealth
  Advancement Act of 2011, to facilitate the advancement of telehealth in
  managed care and the Medi-Cal Program.
- Senate Bill 541, Price (Chapter 339, Statutes of 2011), co-sponsored with the Contractors State License Board, enables all entities of the Department of Consumer Affairs to use a simplified contract and an expedited contracting process when contracting with expert consultants.
- Assembly Bill 1127, Brownley (Chapter 115, Statutes of 2011) makes it
  a violation and unprofessional conduct for a physician who is the subject
  of an investigation by the Medical Board to repeatedly fail, without good
  cause, to attend and participate in an interview scheduled by mutual
  agreement of the physician and the Board.

#### MEDICAL BOARD OF CALIFORNIA

CONTINUED

- Assembly Bill 1267, Halderman (Chapter 169, Statutes of 2011) authorizes the Board to automatically place a physician's license on inactive status when a physician is jailed after the conviction of a misdemeanor. This bill allows the Board to disclose the reason for the inactive status on the Board's Web site and requires the Board to change the physician's license status back to its prior or appropriate status within five business days of receiving notice that the physician is no longer being held in jail.
- Assembly Joint Resolution 13, Lara (Chapter 85, Statutes of 2012) urges the President and U.S.
   Congress to continue to provide funding to increase the physician supply in California and encourages consideration of solutions in order to increase the number of graduate medical education slots in California.
- Senate Bill 100, Price (Chapter 645, Statutes of 2011) requires the Board to adopt regulations on or before January 1, 2013, on the appropriate level of physician availability necessary within clinics or other settings using laser or intense pulse light devices for elective cosmetic surgery; revises the existing definition of "outpatient settings" to include fertility clinics that offer in vitro fertilization; and requires the Board to obtain and maintain a listing of specified information on outpatient settings on its Web site. Also makes a number of changes regarding the approval, oversight, and inspection of outpatient settings by the Board and accreditation agencies approved by the Board; requires all outpatient settings with multiple service locations to have all sites inspected; provides that all final inspection reports, which include the lists of deficiencies, plans of correction or requirements for improvements and correction, and corrective action completed, are public records open to public inspection; and requires, when an accrediting agency denies an accreditation and the outpatient setting applies to a different accrediting agency, the new accrediting agency to ensure that all previous deficiencies have been corrected and a new onsite inspection conducted.
- Senate Bill 380, Wright (Chapter 236, Statutes of 2011) authorizes the Board to set content standards for any educational activity concerning a chronic disease that includes appropriate information on the impact, prevention, and cure of the chronic disease by changes in nutrition and lifestyle behavior. This bill requires the Board to periodically disseminate information and educational material regarding the prevention and treatment of chronic disease by the application of changes in nutrition and lifestyle behavior to each licensed physician and surgeon and to each general acute care hospital in California. This bill also requires the Board to convene a working group of interested parties to discuss nutrition and lifestyle behavior for the prevention and treatment of chronic disease at a quarterly Board meeting within three years of the effective date of this bill.
- Senate Bill 824, Negrete McLeod (Chapter 389, Statutes of 2011) requires a registered dispensing optician (RDO) assuming ownership of a business and the RDO selling or transferring ownership of a business to both file the notice with the Board within 10 days of the completion of the transfer of ownership.
- Senate Bill 943, Senate Business, Professions and Economic Development Committee (Chapter 350, Statutes of 2011) clarifies the grandfathering provisions in existing law related to polysomnographic technologists. The grandfathering provision language would allow current practitioners three years to meet the new requirements for certification as a polysomnographic technologist, and requires the Board to report on the number of reports received pursuant to Section 805.01 of the Business and Professions Code in its Annual Report.
- Polysomnographic Regulations. In order to comply with SB 943, regulations were required to be written that would provide a means for registration of Polysomnographic Technologists, Polysomnographic Technicians, and Polysomnographic Trainees.

Initial Licenses/Certificates/Permits			
TYPE	APPS RECEIVED	ISSUED	RENEWED
FICTITIOUS NAME PERMIT	1,424	1,410	5.294
LICENSED MIDWIFE	33	31	125
DISPENSING OPTICIAN	66	49	582
CONTACT LENS DISPENSER	92	85	420
SPECTACLE LENS DISPENSER	211	192	991
OUT-OF-STATE OPTICIAN	2	1	3
RESEARCH PSYCHOANALYST	2	4	80
SPECIAL FACULTY PERMIT	5	2	4
PHYSICIAN AND SURGEON	6,623	5,351	64,351
*POLYSOMNOGRAPHIC TRAINEEE	0	0	0
*POLYSOMNOGRAPHIC TECHNICIAN	1	0	0
*POLYSOMNOGRAPHIC TECHNOLOGIST	40	0	0

<sup>\*</sup>Program began accepting applications in April 2012

Licensing Population by Type			
ТҮРЕ	CERTIFICATES/ PERMITS	LICENSES/ REGISTRATIONS	APPROVALS
FICTITIOUS NAME PERMIT	13,726	N/A	N/A
LICENSED MIDWIFE	N/A	270	N/A
DISPENSING OPTICIAN	N/A	1,170	N/A
CONTACT LENS DISPENSER	N/A	948	N/A
SPECTACLE LENS DISPENSER	N/A	2,258	N/A
OUT-OF-STATE OPTICIAN	N/A	10	N/A
RESEARCH PSYCHOANALYST	N/A	87	N/A
SPECIAL FACULTY PERMIT	N/A	15	N/A
PHYSICIAN AND SURGEON	N/A	132,842	N/A
POLYSOMNOGRAPHIC TRAINEEE	0	0	0
POLYSOMNOGRAPHIC TECHNICIAN	0	0	0
POLYSOMNOGRAPHIC TECHNOLOGIST	0	0	0

<sup>\*</sup>Program began accepting applications in April 2012

Renewal and Continuing Education		
ТҮРЕ	FREQUENCY OF RENEWAL	NUMBER CE HOURS REQUIRED EACH CYCLE
FICTITIOUS NAME PERMIT	EVERY 2 YEARS	N/A
LICENSED MIDWIFE	EVERY 2 YEARS	36
DISPENSING OPTICIAN	EVERY 2 YEARS	N/A
CONTACT LENS DISPENSER	EVERY 2 YEARS	N/A
SPECTACLE LENS DISPENSER	EVERY 2 YEARS	N/A
OUT-OF-STATE OPTICIAN	EVERY 2 YEARS	N/A
RESEARCH PSYCHOANALYST	EVERY 2 YEARS	N/A
SPECIAL FACULTY PERMIT	EVERY 2 YEARS	50
PHYSICIAN AND SURGEON	EVERY 2 YEARS	50
POLYSOMNOGRAPHIC TRAINEEE	EVERY 2 YEARS	N/A
POLYSOMNOGRAPHIC TECHNICIAN	EVERY 2 YEARS	N/A
POLYSOMNOGRAPHIC TECHNOLOGIST	EVERY 2 YEARS	N/A

Exams		
	NOT APPLICABLE TO THIS PROGRAM	

SEE SECTION 139 REPORT, PAGE 152

# **Summary of Enforcement Activity LICENSED MIDWIFE**

Consumer Complaints-Intake	
22	RECEIVED
0	CLOSED WITHOUT REFERRAL FOR INVESTIGATION
22	REFERRED FOR INVESTIGATION
0	PENDING

Conviction/Arrest Notification Complaints	
4	RECEIVED
4	CLOSED/REFERRED FOR INVESTIGATION
0	PENDING

Inspections	
	NOT APPLICABLE TO THIS PROGRAM

# **Summary of Enforcement Activity LICENSED MIDWIFE**

Investigations	
26	OPENED
25	CLOSED
7	PENDING

Number of I	Number of Days to Complete Intake and Investigations		
11	UP TO 90 DAYS		
6	91 TO 180 DAYS		
2	181 DAYS TO 1 YEAR		
4	1 TO 2 YEARS		
2	2 TO 3 YEARS		
0	OVER 3 YEARS		
210	AVERAGE NUMBER OF DAYS TO COMPLETE INTAKE AND INVESTIGATIONS		

Citations and Fines	
0	ISSUED
0	ISSUED WITH A FINE
0	WITHDRAWN
0	DISMISSED
0	AVERAGE NUMBER OF DAYS TO ISSUE A CITATION AND FINE

Total Amount of Fines	
\$0	ASSESSED
\$0	REDUCED .
\$0	COLLECTED

Criminal/Civil Actions	
1	REFERRALS FOR CRIMINAL/CIVIL ACTION
1	CRIMINAL ACTIONS FILED
0	CIVIL ACTIONS FILED

Office of the Attorney General/Disciplinary Actions	
2	CASES OPENED/INITIATED
1	CASES CLOSED
3	CASES PENDING

Number of Days to Complete AG Cases	
0	1 YEAR
0	1 TO 2 YEARS
1	2 TO 3 YEARS
0	3 TO 4 YEARS
0	OVER 4 YEARS
878	AVERAGE NUMBER OF DAYS TO IMPOSE DISCIPLINE

Formal Actions Filed/Withdrawn/Dismissed	
0	STATEMENTS OF ISSUES FILED
3	ACCUSATIONS FILED
1	RESTRAINING/RESTRICTION/SUSPENSION ORDERS GRANTED*
0	STATEMENTS OF ISSUES WITHDRAWN/DISMISSED
0	ACCUSATIONS WITHDRAWN/DISMISSED

\*PC23

Administrative Outcomes/Final Orders	
0	LICENSE APPLICATIONS DENIED
1	REVOCATION
0	SURRENDER OF LICENSE
0	PROBATION WITH SUSPENSION
0	SUSPENSION ONLY
0	PROBATION ONLY
0	PUBLIC REPRIMAND
0	OTHER DECISIONS

Petition for Modification or Termination of Probation	
0	GRANTED
0	DENIED
0	TOTAL

Petition for Reinstatement of Revoked License/ Registration/Certification	
0	GRANTED
0	DENIED
0	TOTAL

# **Summary of Enforcement Activity LICENSED MIDWIFE**

Cost Recovery to DCA	
\$12,530	ORDERED
\$5,880	COLLECTED

Consumer Restitution to Consumers/Refunds/Savings	
\$18,356	RESTITUTION ORDERED
\$1,620	AMOUNT REFUNDED
\$0	REWORK AT NO CHARGE
\$0	ADJUSTMENTS IN MONEY OWED/PRODUCT RETURNED/EXCHANGED
\$19,976	TOTAL SAVINGS ACHIEVED FOR CONSUMERS

# **Summary of Enforcement Activity DISPENSING OPTICIANS**

Consumer Complaints-Intake	
24	RECEIVED
0	CLOSED WITHOUT REFERRAL FOR INVESTIGATION
24	REFERRED FOR INVESTIGATION
1	PENDING

Conviction/Arrest Notification Complaints	
21	RECEIVED
22	CLOSED/REFERRED FOR INVESTIGATION
0	PENDING

Inspections	
	NOT APPLICABLE TO THIS PROGRAM

Investigations	
46	OPENED
54	CLOSED
26	PENDING

# Summary of Enforcement Activity DISPENSING OPTICIANS

Number of I	Number of Days to Complete Intake and Investigations	
18	UP TO 90 DAYS	
15	91 TO 180 DAYS	
15	181 DAYS TO 1 YEAR	
5	1 TO 2 YEARS	
1	2 TO 3 YEARS	
0	OVER 3 YEARS	
177	AVERAGE NUMBER OF DAYS TO COMPLETE INTAKE AND INVESTIGATIONS	

Citations and Fines	
4	ISSUED
4	ISSUED WITH A FINE
1	WITHDRAWN
0	DISMISSED
434	AVERAGE NUMBER OF DAYS TO ISSUE A CITATION AND FINE

Total Amount of Fines	
\$10,500	FINES ASSESSED
\$4,500	REDUCED
\$1,253	COLLECTED

Criminal/Civil Actions	
1	REFERRALS FOR CRIMINAL/CIVIL ACTION .
0	CRIMINAL ACTIONS FILED
0	CIVIL ACTIONS FILED

Office of the Attorney General/Disciplinary Actions	
2	CASES OPENED/INITIATED
3	CASES CLOSED
1	CASES PENDING

Number of Days to Complete AG Cases	
0	1 YEAR
1	1 TO 2 YEARS
0	2 TO 3 YEARS
2	3 TO 4 YEARS
0	OVER 4 YEARS
1,025	AVERAGE NUMBER OF DAYS TO IMPOSE DISCIPLINE

# Summary of Enforcement Activity DISPENSING OPTICIANS

Formal Actions Filed/Withdrawn/Dismissed	
0	STATEMENTS OF ISSUES FILED
0	ACCUSATIONS FILED
1	RESTRAINING/RESTRICTION/SUSPENSION ORDERS GRANTED*
0	STATEMENTS OF ISSUES WITHDRAWN/DISMISSED
0	ACCUSATIONS WITHDRAWN/DISMISSED

#### \*PC23

Administrat	Administrative Outcomes/Final Orders	
0	LICENSE APPLICATIONS DENIED	
1	REVOCATION	
1	SURRENDER OF LICENSE	
0	PROBATION WITH SUSPENSION	
0	SUSPENSION ONLY	
1	PROBATION ONLY	
0	PUBLIC REPRIMAND	
0	OTHER DECISIONS	

Petition for Modification or Termination of Probation	
0	GRANTED
0	DENIED
0	TOTAL

Petition for Reinstatement of Revoked License/ Registration/Certification	
0	GRANTED
0	DENIED
0	TOTAL

Cost Recovery to DCA	
\$0	ORDERED
\$0	COLLECTED

Consumer Restitution to Consumers/Refunds/Savings	
\$0	RESTITUTION ORDERED
\$0	AMOUNT REFUNDED
\$0	REWORK AT NO CHARGE
\$0	ADJUSTMENTS IN MONEY OWED/PRODUCT RETURNED/EXCHANGED
\$0	TOTAL SAVINGS ACHIEVED FOR CONSUMERS

# Summary of Enforcement Activity RESEARCH PSYCHOANALYST

Consumer Complaints-Intake	
3	RECEIVED
0	CLOSED WITHOUT REFERRAL FOR INVESTIGATION
3	REFERRED FOR INVESTIGATION
0	PENDING

Conviction/Arrest Notification Complaints	
0	RECEIVED
0	CLOSED/REFERRED FOR INVESTIGATION
0	PENDING

Inspections	
	NOT APPLICABLE TO THIS PROGRAM

Investigations	
3	OPENED
3	CLOSED
0	PENDING

Number of Days to Complete Intake and Investigations	
3	UP TO 90 DAYS
0	91 TO 180 DAYS
0	181 DAYS TO 1 YEAR
0	1 TO 2 YEARS
0	2 TO 3 YEARS
0	OVER 3 YEARS
61	AVERAGE NUMBER OF DAYS TO COMPLETE INTAKE AND INVESTIGATIONS

Citations and Fines	
0	ISSUED
0	ISSUED WITH A FINE
0	WITHDRAWN
0	DISMISSED
0	AVERAGE NUMBER OF DAYS TO ISSUE A CITATION AND FINE

Total Amount of Fines	
\$0	ASSESSED
\$0	REDUCED
\$0	COLLECTED

# Summary of Enforcement Activity RESEARCH PSYCHOANALYST

Criminal/Civil Actions	
0	REFERRALS FOR CRIMINAL/CIVIL ACTION
0	CRIMINAL ACTIONS FILED
0	CIVIL ACTIONS FILED

Office of the Attorney General/Disciplinary Actions	
0	CASES OPENED/INITIATED
0	CASES CLOSED
0	CASES PENDING

Number of Days to Complete AG Cases	
0	1 YEAR
0	1 TO 2 YEARS
0	2 TO 3 YEARS
0	3 TO 4 YEARS
0	OVER 4 YEARS
0	AVERAGE NUMBER OF DAYS TO IMPOSE DISCIPLINE

Formal Actions Filed/Withdrawn/Dismissed	
0	STATEMENTS OF ISSUES FILED
0	ACCUSATIONS FILED
0	RESTRAINING/RESTRICTION/SUSPENSION ORDERS GRANTED
0	STATEMENTS OF ISSUES WITHDRAWN/DISMISSED
0	ACCUSATIONS WITHDRAWN/DISMISSED

Administrative Outcomes/Final Orders	
0	LICENSE APPLICATIONS DENIED
0	REVOCATION
0	SURRENDER OF LICENSE
0	PROBATION WITH SUSPENSION
0	SUSPENSION ONLY
0	PROBATION ONLY
0	PUBLIC REPRIMAND
0	OTHER DECISIONS

Petition for Modification or Termination of Probation	
0	GRANTED
0	DENIED
0	TOTAL

Petition for Reinstatement of Revoked License/ Registration/Certification	
0	GRANTED
0	DENIED
0	TOTAL

Cost Recovery to DCA	
\$0	ORDERED
\$0	COLLECTED

Consumer Restitution to Consumers/Refunds/Savings	
\$0	RESTITUTION ORDERED
\$0	AMOUNT REFUNDED
\$0	REWORK AT NO CHARGE
\$0	ADJUSTMENTS IN MONEY OWED/PRODUCT RETURNED/EXCHANGED
\$0	TOTAL SAVINGS ACHIEVED FOR CONSUMERS

# Summary of Enforcement Activity PHYSICIANS AND SURGEONS

Consumer Complaints-Intake	
6,473	RECEIVED
0	CLOSED WITHOUT REFERRAL FOR INVESTIGATION
6,471	REFERRED FOR INVESTIGATION
151	PENDING

Conviction/Arrest Notification Complaints	
450	RECEIVED
463	CLOSED/REFERRED FOR INVESTIGATION
4	PENDING

Inspections	
	NOT APPLICABLE TO THIS PROGRAM

Investigations	
6,923	OPENED
7,206	CLOSED
2,295	PENDING

# Summary of Enforcement Activity PHYSICIANS AND SURGEONS

Number of Days to Complete Intake and Investigations	
3,621	UP TO 90 DAYS
1,905	91 TO 180 DAYS
996	181 DAYS TO 1 YEAR
595	1 TO 2 YEARS
89	2 TO 3 YEARS
0	OVER 3 YEARS
141	AVERAGE NUMBER OF DAYS TO COMPLETE INTAKE AND INVESTIGATIONS

Citations and Fines	
139	ISSUED
127	ISSUED WITH A FINE
29	WITHDRAWN
0	DISMISSED
232	AVERAGE NUMBER OF DAYS TO ISSUE A CITATION AND FINE

Total Amount of Fines	
\$148,800	ASSESSED
\$45,000	REDUCED
\$58,852	COLLECTED

Criminal/Civil Actions	
112	REFERRALS FOR CRIMINAL/CIVIL ACTION
25	CRIMINAL ACTIONS FILED
3	CIVIL ACTIONS FILED

Office of the Attorney General/Disciplinary Actions	
485	CASES OPENED/INITIATED
298	CASES CLOSED*
515	CASES PENDING

\*In addition to these closed disciplinary actions, the Board closed 93 cases – see Administrative Outcomes/Final Orders charts.

Number of Days to Complete AG Cases	
60	1 YEAR
59	1 TO 2 YEARS
76	2 TO 3 YEARS
72	3 TO 4 YEARS
31	OVER 4 YEARS
863	AVERAGE NUMBER OF DAYS TO IMPOSE DISCIPLINE

Formal Actions Filed/Withdrawn/Dismissed	
11	STATEMENTS OF ISSUES FILED
312	ACCUSATIONS FILED
64	RESTRAINING/RESTRICTION/SUSPENSION ORDERS GRANTED*
4	STATEMENTS OF ISSUES WITHDRAWN/DISMISSED
21	ACCUSATIONS WITHDRAWN/DISMISSED

\*28 ISO;10 PC23; out-of-state suspension orders five automatic suspensionsorders; four suspension/cease practicce orders issued by Chief of Enforcement

Administrat	Administrative Outcomes/Final Orders	
1	LICENSE APPLICATIONS DENIED	
35	REVOCATION	
61	SURRENDER OF LICENSE	
12	PROBATION WITH SUSPENSION	
0	SUSPENSION ONLY	
107	PROBATION ONLY	
121	PUBLIC REPRIMAND	
1	OTHER DECISIONS	
23	PROBATIONARY LICENSES ISSUED	

Petitions to Revoke Probation Filed/Petitions and Accusations to Revoke Probation Filed	
34	TOTAL NUMBER FILED

# Summary of Enforcement Activity PHYSICIANS AND SURGEONS

Subsequent Disciplinary—Administrative Outcomes/ Final Orders	
11	REVOCATION
10	SURRENDER OF LICENSE
1	PROBATION WITH SUSPENSION
0	SUSPENSION ONLY
8	PROBATION ONLY
0	PUBLIC REPRIMAND
0	OTHER DECISIONS

Petition for Modification or Termination of Probation	
36	GRANTED
10	DENIED
46	TOTAL

Petition for Reinstatement of Revoked License/ Registration/Certification	
6	GRANTED
11	DENIED
7	TOTAL

Cost Recovery to DCA	
\$10,000	ORDERED
\$56,360	COLLECTED

Consumer F	Consumer Restitution to Consumers/Refunds/Savings	
\$42,748	RESTITUTION ORDERED	
\$16,887	AMOUNT REFUNDED	
\$0	REWORK AT NO CHARGE	
\$0	ADJUSTMENTS IN MONEY OWED/PRODUCT RETURNED/EXCHANGED	
\$59,635	TOTAL SAVINGS ACHIEVED FOR CONSUMERS	

# Summary of Enforcement Activity POLYSOMNOGRAPHIC PROGRAM

Consumer Complaints-Intake	
7	RECEIVED
0	CLOSED WITHOUT REFERRAL FOR INVESTIGATION
7	REFERRED FOR INVESTIGATION
0	PENDING

Conviction/Arrest Notification Complaints	
0	RECEIVED
0	CLOSED/REFERRED FOR INVESTIGATION
0	PENDING

Inspections	
	NOT APPLICABLE TO THIS PROGRAM

Investigations	
7	OPENED
7	CLOSED
0	PENDING

Number of Days to Complete Intake and Investigations	
7	UP TO 90 DAYS
0	91 TO 180 DAYS
0	181 DAYS TO 1 YEAR
0	1 TO 2 YEARS
0	2 TO 3 YEARS
0	OVER 3 YEARS
1	AVERAGE NUMBER OF DAYS TO COMPLETE INTAKE AND INVESTIGATIONS

Citations and Fines	
0	ISSUED
0	ISSUED WITH A FINE
0	WITHDRAWN
0	DISMISSED
0	AVERAGE NUMBER OF DAYS TO ISSUE A CITATION AND FINE

# Summary of Enforcement Activity POLYSOMNOGRAPHIC PROGRAM

Total Amount of Fines	
\$0	ASSESSED
\$0	REDUCED .
\$0	COLLECTED

Criminal/Civil Actions	
0	REFERRALS FOR CRIMINAL/CIVIL ACTION
0	CRIMINAL ACTIONS FILED
0	CIVIL ACTIONS FILED

Office of the Attorney General/Disciplinary Actions	
0	CASES OPENED/INITIATED
0	CASES CLOSED
0	CASES PENDING

Number of Days to Complete AG Cases	
0	1 YEAR
0	1 TO 2 YEARS
0	2 TO 3 YEARS
0	3 TO 4 YEARS
0	OVER 4 YEARS
0	AVERAGE NUMBER OF DAYS TO IMPOSE DISCIPLINE

Formal Actions Filed/Withdrawn/Dismissed	
0	STATEMENTS OF ISSUES FILED
0	ACCUSATIONS FILED
0	RESTRAINING/RESTRICTION/SUSPENSION ORDERS GRANTED
0	STATEMENTS OF ISSUES WITHDRAWN/DISMISSED
0	ACCUSATIONS WITHDRAWN/DISMISSED

Administrative Outcomes/Final Orders	
0	LICENSE APPLICATIONS DENIED
1	REVOCATION
0	SURRENDER OF LICENSE
0	PROBATION WITH SUSPENSION
0	SUSPENSION ONLY
0	PROBATION ONLY
0	PUBLIC REPRIMAND
0	OTHER DECISIONS

Petition for Modification or Termination of Probation	
0	GRANTED
0	DENIED
0	TOTAL

Petition for Reinstatement of Revoked License/ Registration/Certification	
0	GRANTED
0	DENIED
0	TOTAL

Cost Recovery to DCA	
\$0	ORDERED
\$0	COLLECTED

Consumer Restitution to Consumers/Refunds/Savings		
\$0	RESTITUTION ORDERED	
\$0	AMOUNT REFUNDED	
\$0	REWORK AT NO CHARGE	
\$0	ADJUSTMENTS IN MONEY OWED/PRODUCT RETURNED/EXCHANGED	
\$0	TOTAL SAVINGS ACHIEVED FOR CONSUMERS	

# Naturopathic

Licenses and regulates naturopathic doctors.

STAFF:

0 civil service; 1 exempt

LICENSES:

533

COMMITTEE MEMBERS:

5 naturopathic doctors; 2 physicians; 2 public representatives

STRATEGIC PLAN ADOPTED:

**November 2010** 

www.naturopathic.ca.gov



#### MAJOR ACCOMPLISHMENTS

- Participated in process, implementation, and testing for the Department of Consumer Affairs' new licensing and enforcement system, BreEZe. The Committee will be part of the first rollout of the BreEZe system, which is scheduled for early 2013.
- Supported Bastyr University's efforts to open the first accredited naturopathic medical college in California. Approval for the college came from the Council on Naturopathic Medical Education, the required approver of California naturopathic medical programs, and DCA's Bureau for Private Postsecondary Education.
- Implemented the new Faculty Certification Program for health professionals not licensed by the Committee who teach at approved California naturopathic medical schools and who might practice naturopathic medicine incidental to their role as a faculty member.

#### MAJOR NEW LEGISLATION OR REGULATIONS

Senate Bill 1446, Negrete McLeod (Chapter 333, Statutes of 2012) clarifies sections of the Naturopathic Doctors Act pertaining to administration of natural substances. With this language clarification and the establishment of training requirements, licensees can provide comprehensive naturopathic care consistent with their training and the original intent of the Act. In addition, it will assure consumers, pharmacies, and other healthcare professionals that naturopathic doctors are sufficiently trained to perform certain therapies.

Initial Licenses/Certificates/Permits			
TYPE	APPS RECEIVED	ISSUED	RENEWED
NATUROPATHIC DOCTOR	65	64	153

Licensing Population by Type			
ТҮРЕ	CERTIFICATES/ PERMITS	LICENSES/ REGISTRATIONS	APPROVALS
NATUROPATHIC DOCTOR	0	533	0

Renewal and Continuing Education			
ТҮРЕ	FREQUENCY OF RENEWAL	NUMBER CE HOURS REQUIRED EACH CYCLE	
NATUROPATHIC DOCTOR	EVERY 2 YEARS	60	

Exams	
	NOT APPLICABLE TO THIS PROGRAM*

\*SEE SECTION 139 REPORT, PAGE 152

## **Summary of Enforcement Activity**

Consumer Complaints-Intake		
87	RECEIVED	
3	CLOSED WITHOUT REFERRAL FOR INVESTIGATION	
84	REFERRED FOR INVESTIGATION	
1	PENDING	

Conviction/Arrest Notification Complaints		
0	RECEIVED	
0	CLOSED/REFERRED FOR INVESTIGATION	
0	PENDING	

# Inspections NOT APPLICABLE TO THIS PROGRAM

Investigations	
84	OPENED
83	CLOSED
1	PENDING

Number of I	Number of Days to Complete Intake and Investigations		
85	UP TO 90 DAYS		
0	91 TO 180 DAYS		
1	181 DAYS TO 1 YEAR		
0	1 TO 2 YEARS		
0	2 TO 3 YEARS		
0	OVER 3 YEARS		
0	AVERAGE NUMBER OF DAYS TO COMPLETE INTAKE AND INVESTIGATIONS		

Citations and Fines		
19	ISSUED	
17	ISSUED WITH A FINE	
0	WITHDRAWN	
7	DISMISSED	
217	AVERAGE NUMBER OF DAYS TO ISSUE A CITATION AND FINE	

Total Amount of Fines	
\$44,500	ASSESSED
\$11,250	REDUCED
\$3,500	COLLECTED

Criminal/Civil Actions		
0	REFERRALS FOR CRIMINAL/CIVIL ACTION	
0	CRIMINAL ACTIONS FILED	
0	CIVIL ACTIONS FILED	

Office of the Attorney General/Disciplinary Actions		
0	CASES OPENED/INITIATED	
0	CASES CLOSED	
0	CASES PENDING	

Number of Days to Complete AG Cases		
0	1 YEAR	
0	1 TO 2 YEARS	
0	2 TO 3 YEARS	
0	3 TO 4 YEARS	
0	OVER 4 YEARS	
0	AVERAGE NUMBER OF DAYS TO IMPOSE DISCIPLINE	

Formal Actions Filed/Withdrawn/Dismissed		
0	STATEMENTS OF ISSUES FILED	
0	ACCUSATIONS FILED	
0	RESTRAINING/RESTRICTION/SUSPENSION ORDERS GRANTED	
0	STATEMENTS OF ISSUES WITHDRAWN/DISMISSED	
0	ACCUSATIONS WITHDRAWN/DISMISSED	

Administrative Outcomes/Final Orders		
1	LICENSE APPLICATIONS DENIED	
0	REVOCATION	
0	SURRENDER OF LICENSE	
0	PROBATION WITH SUSPENSION	
0	SUSPENSION ONLY	
0	PROBATION ONLY	
0	PUBLIC REPRIMAND	
0	OTHER DECISIONS	

Petition for Modification or Termination of Probation			
0	GRANTED		
0	DENIED		
0	TOTAL		

Petition for Reinstatement of Revoked License/ Registration/Certification		
0	GRANTED	
0	DENIED	
0	TOTAL	

Cost Recovery to DCA		
\$0	ORDERED	
\$0	COLLECTED	

Consumer Restitution to Consumers/Refunds/Savings		
\$0	RESTITUTION ORDERED	
\$0	AMOUNT REFUNDED	
\$0	REWORK AT NO CHARGE	
\$0	ADJUSTMENTS IN MONEY OWED/PRODUCT RETURNED/EXCHANGED	
\$0	TOTAL SAVINGS ACHIEVED FOR CONSUMERS	



CALIFORNIA BOARD OF OCCUPATIONAL THERAPY

# Occupational Therapy

Licenses and regulates occupational therapists and occupational therapy assistants.

#### STAFF:

11.9 civil service; 1 exempt

LICENSES:

13,447

**BOARD MEMBERSHIP:** 

4 licensees; 3 public representatives

STRATEGIC PLAN ADOPTED:

2011

www.bot.ca.gov

#### **MAJOR ACCOMPLISHMENTS**

- Developed a Disciplinary Process Resource Manual for Board members to reference when making disciplinary decisions.
- Immediately suspended the practice of licensees placed on probation for acts or offenses involving drugs or alcohol who tested positive for a banned substance while on probation, pursuant to Business and Professions Code section 315.
- Worked more closely and collaboratively with several State departments, including Aging, Developmental Services, Education, Healthcare Services, Public Health, and Social Services in providing notification of disciplinary action and working on issues surrounding unlicensed practice.
- Reported disciplinary action taken against applicants and licensees to the Health Integrity Practitioner Data Bank and National Practitioner Data Bank and enrolled and queried both data banks for applicants who possess an out-of-state license and/or disclose a criminal history.
- Held 12 teleconference committee meetings on enforcement, practice, legislation, education/outreach, and disaster preparedness, to encourage active participation by all stakeholders and improve access to the Board.

#### **MAJOR NEW LEGISLATION OR REGULATIONS**

- The Board was the first agency to adopt regulations incorporating the Uniform Standards for Substance-Abusing Healing Arts Licensees.
- The Board amended regulations pertaining to the application and qualification process for licensees to obtain approval to provide services identified as advanced practice.

Initial Licenses/Certificates/Permits			
TYPE	APPS RECEIVED	ISSUED	RENEWED
OCCUPATIONAL THERAPIST	826	790	4,757
OCCUPATIONAL THERAPY ASSISTANT	180	185	789

Licensing Population by Type			
ТҮРЕ	CERTIFICATES/ PERMITS	LICENSES/ REGISTRATIONS	APPROVALS
OCCUPATIONAL THERAPIST	80	10,517	N/A
OCCUPATIONAL THERAPY ASSISTANT	20	1,836	N/A

Renewal and Continuing Education			
ТҮРЕ	FREQUENCY OF RENEWAL	NUMBER CE HOURS REQUIRED EACH CYCLE	
OCCUPATIONAL THERAPIST	EVERY 2 YEARS	24	
OCCUPATIONAL THERAPY ASSISTANT	EVERY 2 YEARS	24	

Exams	
	NOT APPLICABLE TO THIS PROGRAM*

<sup>\*</sup>SEE SECTION 139 REPORT, PAGE 152

## **Summary of Enforcement Activity**

Consumer Complaints-Intake	
443	RECEIVED
0	CLOSED WITHOUT REFERRAL FOR INVESTIGATION
442	REFERRED FOR INVESTIGATION
1	PENDING

Conviction/Arrest Notification Complaints	
100	RECEIVED
99	CLOSED/REFERRED FOR INVESTIGATION
1	PENDING

Inspections	
0	INSPECTIONS CONDUCTED
0	INSPECTION CITATIONS ISSUED

Investigations	
541	OPENED
565	CLOSED
126	PENDING

Number of	Number of Days to Complete Intake and Investigations	
387	UP TO 90 DAYS	
133	91 TO 180 DAYS	
32	181 DAYS TO 1 YEAR	
8	1 TO 2 YEARS	
2	2 TO 3 YEARS	
3	OVER 3 YEARS	
79	AVERAGE NUMBER OF DAYS TO COMPLETE INTAKE AND INVESTIGATIONS	

Citations and Fines	
173	ISSUED
173	ISSUED WITH A FINE
9	WITHDRAWN
10	98
98	AVERAGE NUMBER OF DAYS TO ISSUE A CITATION AND FINE

Total Amount of Fines	
\$31,025	ASSESSED
\$1,600	REDUCED
\$20,655	COLLECTED

Criminal/Civil Actions	
0	REFERRALS FOR CRIMINAL/CIVIL ACTION
0	CRIMINAL ACTIONS FILED
0	CIVIL ACTIONS FILED

Office of the Attorney General/Disciplinary Actions	
11	CASES OPENED/INITIATED
17	CASES CLOSED
8	CASES PENDING

Number of Days to Complete AG Cases	
4	1 YEAR
7	1 TO 2 YEARS
5	2 TO 3 YEARS
1	3 TO 4 YEARS
0	OVER 4 YEARS
637	AVERAGE NUMBER OF DAYS TO IMPOSE DISCIPLINE

Formal Actions Filed/Withdrawn/Dismissed	
3	STATEMENTS OF ISSUES FILED
3	ACCUSATIONS FILED
2	RESTRAINING/RESTRICTION/SUSPENSION ORDERS GRANTED
0	STATEMENTS OF ISSUES WITHDRAWN/DISMISSED
1	ACCUSATIONS WITHDRAWN/DISMISSED

Administrative Outcomes/Final Orders	
1	LICENSE APPLICATIONS DENIED
2	REVOCATION
0	SURRENDER OF LICENSE
0	PROBATION WITH SUSPENSION
0	SUSPENSION ONLY
11	PROBATION ONLY
0	PUBLIC REPRIMAND
3	OTHER DECISIONS

Petition for Modification or Termination of Probation		
0	GRANTED	
0	DENIED	
O TOTAL		

Petitions to Revoke Probation Filed/Petitions and Accusations to Revoke Probation Filed	
4 TOTAL NUMBER FILED	

Subsequent Disciplinary—Administrative Outcomes/ Final Orders	
1	REVOCATION
5	SURRENDER OF LICENSE
1	PROBATION WITH SUSPENSION
0	SUSPENSION ONLY
0	PROBATION ONLY
0	PUBLIC REPRIMAND
0	OTHER DECISIONS

Petition for Reinstatement of Revoked License/ Registration/Certification	
0	GRANTED
0	DENIED
0	TOTAL

Cost Recovery to DCA	
\$32,510	ORDERED
\$19,866	COLLECTED

Consumer Restitution to Consumers/Refunds/Savings		
\$0	RESTITUTION ORDERED	
\$0	AMOUNT REFUNDED	
\$0	REWORK AT NO CHARGE	
\$0	ADJUSTMENTS IN MONEY OWED/PRODUCT RETURNED/EXCHANGED	
\$0	TOTAL SAVINGS ACHIEVED FOR CONSUMERS	

#### CALIFORNIA STATE BOARD OF OPTOMETRY

# **Optometry**

#### Licenses and regulates optometrists.

STAFF:

9.4 civil service; 1 exempt

LICENSES AND PERMITS:

24,315

**BOARD MEMBERSHIP:** 

6 licensees; 5 public representatives

STRATEGIC PLAN ADOPTED:

January 2010

www.optometry.ca.gov



#### MAJOR ACCOMPLISHMENTS

- Created a *Board Member Handbook*, which includes an updated version of the Board's Administrative Procedures Manual.
- Updated and re-designed Focus on Your Eyes consumer brochure, and created two new brochures, Focus on Consumer Protection and Cosmetic Contact Lenses.
- Established a social media presence with the creation of Facebook and Twitter accounts to highlight pertinent information about optometry.
- Enhanced outreach program for California optometry students by working with the schools and colleges of optometry to present an overview of the Board's functions to third-year students, instead of fourth-year students.
- Completed training of enforcement staff on the entire enforcement process. Staff completed the three-day Advanced Investigative Training by the Council for Licensing, Enforcement and Regulation (CLEAR) and the Department of Consumer Affairs' Enforcement Academy.
- Updated the Board's Retention Schedule, which had not been updated since 2002.

#### **MAJOR NEW LEGISLATION OR REGULATIONS**

- Senate Bill 1215, Emmerson (Chapter 359, Statutes of 2012) creates a retired license and a retired license with a volunteer designation, and defines what constitutes "temporary practice."
- Began the regulatory process to update the Board's Disciplinary Guidelines, which have not been updated since 1999, and also add the Uniform Standards Related to Substance-Abusing Healing Arts Licensees (Business and Professions Code section 315).

Initial Licenses/Certificates/Permits			
TYPE	APPS RECEIVED	ISSUED	RENEWED
BRANCH OFFICE LICENSE	63	94	423
FICTITIOUS NAME PERMIT	153	147	1,305
STATEMENT OF LICENSURE	257	252	473
OPTOMETRY APPLICATION	273	765	3,559
THERAPEUTIC PHARMACEUTICAL AGENTS CERTIFICATION	266	266	N/A
LACRIMAL IRRIGATION AND DILATION	286	286	421
GLAUCOMA	952	952	767

Licensing Population by Type			
ТҮРЕ	CERTIFICATES/ PERMITS	LICENSES/ REGISTRATIONS	APPROVALS
BRANCH OFFICE LICENSE	N/A	94	N/A
FICTITIOUS NAME PERMIT	158	N/A	N/A
STATEMENT OF LICENSURE	N/A	1,555	N/A
OPTOMETRY APPLICATION	N/A	12,290	N/A
OPTOMETRY APPLICATION - THERAPEUTIC PHARMACEUTICAL AGENTS	7,442	N/A	N/A
LACRIMAL IRRIGATION AND DILATION	421	N/A	N/A
GLAUCOMA	952	N/A	N/A

Renewal and Continuing Education			
ТҮРЕ	FREQUENCY OF RENEWAL	NUMBER CE HOURS REQUIRED EACH CYCLE	
BRANCH OFFICE LICENSE	EVERY YEAR	NONE	
FICTITIOUS NAME PERMIT	EVERY YEAT	NONE	
STATEMENT OF LICENSURE	EVERY 2 YEARS	NONE	
OPTOMETRY APPLICATION	EVERY 2 YEARS	40-50	
OPTOMETRY APPLICATION - THERAPEUTIC PHARMACEUTICAL AGENTS	EVERY 2 YEARS	N/A	
LACRIMAL IRRIGATION AND DILATION	EVERY 2 YEARS	0	
GLAUCOMA	-EVERY 2 YEARS	10	

Exam	
	NOT APPLICABLE TO THIS PROGRAM*

\*SEE SECTION 139 REPORT, PAGE 152

## **Summary of Enforcement Activity**

Consumer Complaints-Intake	
224	RECEIVED
22	CLOSED WITHOUT REFERRAL FOR INVESTIGATION
201	REFERRED FOR INVESTIGATION
2	PENDING

Conviction/Arrest Notification Complaints	
92	RECEIVED
128	CLOSED/REFERRED FOR INVESTIGATION
2	PENDING

# Inspections NOT APPLICABLE TO THIS PROGRAM

Investigations	
329	OPENED
257	CLOSED
167	PENDING

Number of I	Number of Days to Complete Intake and Investigations	
97	UP TO 90 DAYS	
59	91 TO 180 DAYS	
62	181 DAYS TO 1 YEAR	
35	1 TO 2 YEARS	
4	2 TO 3 YEARS	
0	OVER 3 YEARS	
191	AVERAGE NUMBER OF DAYS TO COMPLETE INTAKE AND INVESTIGATIONS	

Citations and Fines	
2	ISSUED
2	ISSUED WITH A FINE
0	WITHDRAWN
0	DISMISSED
292	AVERAGE NUMBER OF DAYS TO ISSUE A CITATION AND FINE

Total Amount of Fines	
\$15,501	ASSESSED
\$0	REDUCED
\$5,501	COLLECTED

Criminal/Civil Actions	
2	REFERRALS FOR CRIMINAL/CIVIL ACTION
2	CRIMINAL ACTIONS FILED
1	CIVIL ACTIONS FILED

Office of the Attorney General/Disciplinary Actions	
14	CASES OPENED/INITIATED
7	CASES CLOSED
16	CASES PENDING

Number of Days to Complete AG Cases	
0	1 YEAR
3	1 TO 2 YEARS
2	2 TO 3 YEARS
2	3 TO 4 YEARS
0	OVER 4 YEARS
879	AVERAGE NUMBER OF DAYS TO IMPOSE DISCIPLINE

Formal Actions Filed/Withdrawn/Dismissed	
0	STATEMENTS OF ISSUES FILED
5	ACCUSATIONS FILED
0	RESTRAINING/RESTRICTION/SUSPENSION ORDERS GRANTED
0	STATEMENTS OF ISSUES WITHDRAWN/DISMISSED
2	ACCUSATIONS WITHDRAWN/DISMISSED

Administrat	Administrative Outcomes/Final Orders	
0	LICENSE APPLICATIONS DENIED	
1	REVOCATION	
1	SURRENDER OF LICENSE	
1	PROBATION WITH SUSPENSION	
0	SUSPENSION ONLY	
4	PROBATION ONLY	
0	PUBLIC REPRIMAND	
0	OTHER DECISIONS	

Petitions to Revoke Probation Filed/Petitions and Accusations to Revoke Probation Filed	
2	TOTAL NUMBER FILED

Subsequent Disciplinary—Administrative Outcomes/ Final Orders	
0	REVOCATION
1	SURRENDER OF LICENSE
0	PROBATION WITH SUSPENSION
0	SUSPENSION ONLY
0	PROBATION ONLY
0	PUBLIC REPRIMAND
0	OTHER DECISIONS

Petition for Modification or Termination of Probation		
4	GRANTED	
0	DENIED	
4	TOTAL	

Petition for Reinstatement of Revoked License/ Registration/Certification	
0	GRANTED
0	DENIED
0	TOTAL

Cost Recovery to DCA	
\$40,090	ORDERED
\$14,875	COLLECTED

Consumer Restitution to Consumers/Refunds/Savings		
\$0	RESTITUTION ORDERED	
\$0	AMOUNT REFUNDED	
\$0	REWORK AT NO CHARGE	
\$0	ADJUSTMENTS IN MONEY OWED/PRODUCT RETURNED/EXCHANGED	
\$0	TOTAL SAVINGS ACHIEVED FOR CONSUMERS	

OSTEOPATHIC MEDICAL BOARD OF CALIFORNIA

# **Osteopathic Doctors**

Licenses and regulates osteopathic physicians and surgeons.

STAFF:

6 civil service; 1 exempt

LICENSES AND PERMITS:

6,969

**BOARD MEMBERSHIP:** 

8 licensees; 2 naturopathic physicians; 3 public representatives

STRATEGIC PLAN ADOPTED:

**April 2012** 

www.ombc.ca.gov

#### **MAJOR ACCOMPLISHMENTS**

- Completed all licensures and re-licensures within the required time frames despite personnel shortages.
- Received approval to proceed with hiring of additional staff.
- · Completed strategic plan.
- Completed a major enforcement case which resulted in revocation of a license. The case has been referred to the local District Attorney, where murder charges are being pursued.

#### MAJOR NEW LEGISLATION OR REGULATIONS

NONE

Initial Licenses/Certificates/Permits			
TYPE	APPS RECEIVED	ISSUED	RENEWED
OSTEOPATHIC PHYSICIANS AND SURGEONS	551	518	2,973
FICTITIOUS NAME PERMIT	123	108	488

Licensing Population by Type			
ТҮРЕ	CERTIFICATES/ PERMITS	LICENSES/ REGISTRATIONS	APPROVALS
OSTEOPATHIC PHYSICIANS AND SURGEONS	N/A	6,462	N/A
FICTITIOUS NAME PERMIT	507	N/A	N/A

Renewal and Continuing Education			
ТҮРЕ	FREQUENCY OF RENEWAL	NUMBER CE HOURS REQUIRED EACH CYCLE	
OSTEOPATHIC PHYSICIANS AND SURGEONS	EVERY 2 YEARS	150 HOURS 3 Year Reporting Cycle	
FICTITIOUS NAME PERMIT	EVERY YEAR	0	

Exams	
	NOT APPLICABLE TO THIS PROGRAM*

<sup>\*</sup> SEE SECTION 139 REPORT, PAGE 152

Consumer Complaints-Intake	
336	RECEIVED
0	CLOSED WITHOUT REFERRAL FOR INVESTIGATION
341	REFERRED FOR INVESTIGATION
3	PENDING

Conviction/Arrest Notification Complaints	
21	RECEIVED
21	CLOSED/REFERRED FOR INVESTIGATION
0	PENDING

Inspections	
NOT APPLICABLE TO THIS PROGRAM	

Investigations	
362	OPENED
432	CLOSED
254	PENDING

Number of I	Days to Complete Intake and Investigations
107	UP TO 90 DAYS
106	91 TO 180 DAYS
135	181 DAYS TO 1 YEAR
75	1 TO 2 YEARS
6	2 TO 3 YEARS
3	OVER 3 YEARS
234	AVERAGE NUMBER OF DAYS TO COMPLETE INTAKE AND INVESTIGATIONS

Citations and Fines	
6	ISSUED
6	ISSUED WITH A FINE
0	WITHDRAWN
0	DISMISSED
609	AVERAGE NUMBER OF DAYS TO ISSUE A CITATION AND FINE

Total Amou	nt of Fines
\$7,500	ASSESSED
\$0	REDUCED
\$7,500	COLLECTED

Criminal/Civil Actions	
21	REFERRALS FOR CRIMINAL/CIVIL ACTION
21	CRIMINAL ACTIONS FILED
0	CIVIL ACTIONS FILED

Office of the Attorney General/Disciplinary Actions	
19	CASES OPENED/INITIATED
16	CASES CLOSED
23	CASES PENDING

Number of I	Days to Complete AG Cases
2	1 YEAR
6	1 TO 2 YEARS
2	2 TO 3 YEARS
6	3 TO 4 YEARS
0	OVER 4 YEARS
931	AVERAGE NUMBER OF DAYS TO IMPOSE DISCIPLINE

Formal Actions Filed/Withdrawn/Dismissed	
2	STATEMENTS OF ISSUES FILED
11	ACCUSATIONS FILED
2	RESTRAINING/RESTRICTION/SUSPENSION ORDERS GRANTED
0	STATEMENTS OF ISSUES WITHDRAWN/DISMISSED
0	ACCUSATIONS WITHDRAWN/DISMISSED

Administrative Outcomes/Final Orders	
1	LICENSE APPLICATIONS DENIED
3	REVOCATION
4	SURRENDER OF LICENSE
0	PROBATION WITH SUSPENSION
2	SUSPENSION ONLY
6	PROBATION ONLY
0	PUBLIC REPRIMAND
1	OTHER DECISIONS

Petition for Modification or Termination of Probation	
1	GRANTED
0	DENIED
1	TOTAL

Petition for Reinstatement of Revoked License/ Registration/Certification	
0	GRANTED
2	DENIED
2	TOTAL

Cost Recovery to DCA	
\$90,910	ORDERED
\$58,361	COLLECTED

Consumer Restitution to Consumers/Refunds/Savings	
NOT APPLICABLE TO THIS PROGRAM	

CALIFORNIA STATE BOARD OF PHARMACY

# Pharmacy

Licenses and regulates pharmacies, pharmacists, pharmacist interns and technicians, and drug wholesalers.

STAFF:

79.8 civil service; 1 exempt

LICENSES:

134,643

**BOARD MEMBERSHIP:** 

7 pharmacists; 6 public

STRATEGIC PLAN ADOPTED:

May 2012

www.pharmacy.ca.gov



#### **MAJOR ACCOMPLISHMENTS**

- Completed a 900-page Sunset Review report and submitted it to the Senate Committee on Business, Professions and Economic Development. Legislation was passed to extend the Board for four more years.
- Began enforcement of California's new strict regulations for pharmacies that compound medication for patients or for prescriber office use.
- Reaffirmed the Board's support of Federal legislation that will secure
  the U.S. drug supply similar to legislation enacted in California which
  will take effect in 2015-17. Throughout the year, the Board held
  public meetings with the pharmaceutical industry to implement these
  e-pedigree requirements. Additionally, the Board provided technical
  expertise to Federal authorities about the components needed for a
  system to safeguard the nation's drug supply.
- Became the first state to develop and enforce requirements for patient-centered prescription drug container labels, ensuring that patients are able to easily identify essential information on prescription drug container labels. The Board developed a new Notice to Consumers that must be posted in all pharmacies to advise patients about their rights and the information needed to understand their prescription medication regimens. As an alternative method to convey this information to patients, the Board developed requirements for a video notice to consumers that could be used instead. Finally, the Board implemented requirements to ensure notice that interpreter services are available through California pharmacies at the time a medication is dispensed.
- Took action against pharmacies and wholesalers involved in profiteering
  from drugs in short supply, resulting in penalties against those involved.
  As a national leader in this area, the Board provided congressional
  testimony and received accolades on its actions to prevent manipulations
  that increase the scarcity of a pharmaceutical already in short supply.
- Was the first in the nation to to issue a cease and desist order to stop shipments into California from a pharmacy that compounded a ophthalmic medication that injured several people. The Board later sought discipline of the pharmacy.
- Joined with the U.S. Drug Enforcement Administration to provide daylong training to pharmacists on how to prevent prescription drug thefts and diversion.

CONTINUED

#### **MAJOR NEW LEGISLATION OR REGULATIONS**

- Senate Bill 1575, Committee on Business, Professions and Economic Development (Chapter 799, Statutes of 2012) ensures that the Board can put discipline of a license on record even after the license is canceled, expired, suspended, voluntarily surrendered, or placed in a retired status. Also allows certification of pharmacist intern experience hours earned in another state by the licensing agency of that state.
- Assembly Bill 377, Solorio (Chapter 687, Statutes of 2012) allows for the barcoding of unit-dose medication produced from a centralized pharmacy location for hospitals under common ownership. Bar-coded medications can be verified at a patient's bedside as the right medication and dose, thus reducing the risk of medication errors.
- SB 1095, Rubio (Chapter 454, Statutes of 2012) authorizes the Board to license specified surgical clinics to enable a centralized drug supply for use by healthcare providers in the clinic.
- SB 1301, Hernandez (Chapter 455, Statutes of 2012) allows a pharmacist to dispense a 90-day supply of a dangerous drug when the prescription meets certain criteria.
- SB 1481, Negrete McLeod (Chapter 874, Statutes of 2012) authorizes a pharmacist to assist a patient with certain over-the-counter FDA approved tests, thereby providing consumers with greater access to safe, simple, and economic tests.

- AB 2570, Hill (Chapter 561, Statutes of 2012)
   authorizes the Board to take disciplinary action against
   a licensee who includes a provision in a civil settlement
   that prohibits the other party from filing a complaint or
   cooperating with the Board.
- AB 1904, Block (Chapter 399, Statutes of 2012)
   authorizes the Board to expedite the licensure of a
   spouse or domestic partner, or person in other legal
   union with an active duty member of the U.S. Armed
   Forces serving in California.
- Promulgated regulations to revise the Board's notice-toconsumer poster that pharmacies must post.
- Developed the proposed text of the first two regulations needed to effect California's e-pedigree requirements.
- Secured regulatory enhancements to require pharmacist exam applicants, and pharmacist intern applicants to submit a self-query report from the National Practitioner Data Bank-Healthcare Integrity and Protection Data Bank to enable the Board to identify those applicants who have been disciplined by a regulator in another state.

Initial Licenses/Certificates/Permits			
			İ
TYPE	APPS RECEIVED	ISSUED	RENEWED
PHARMACIST (EXAM APPLICATIONS)	2,480	N/A	N/A
PHARMACIST (INITIAL LICENSING APPLICATIONS)	1,615	1,609	18,205
INTERN PHARMACIST	2,003	1,904	N/A
PHARMACY TECHNICIAN	9,518	10,000	28,635
PHARMACY	349	239	3,982
HOSPITAL	7	5	514
STERILE COMPOUNDING	55	32	243
CLINIC	85	48	1,076
NONRESIDENT PHARMACY	123	47	323
LICENSED CORRECTIONAL FACILITY	0	0	50
HYPODERMIC NEEDLE AND SYRINGE	22	13	249
NONRESIDENT WHOLESALER	118	78	534
WHOLESALER	114	70	444
VETERINARY FOOD-ANIMAL DRUG RETAILER	7	2	23
DESIGNATED REPRESENTATIVE	511	504	2,622
NONRESIDENT STERILE COMPOUNDING (NSC)	13	105	73

Licensing Population by Type			
ТҮРЕ	CERTIFICATES/ PERMITS	LICENSES/ REGISTRATIONS	APPROVALS
PHARMACIST	N/A	41,064	N/A
INTERN PHARMACIST	N/A	5.926	N/A
PHARMACY TECHNICIAN	N/A	73,360	N/A
PHARMACY	N/A	6,274	N/A
HOSPITAL	N/A	533	N/A
STERILE COMPOUNDING	N/A	278	N/A
CLINIC	N/A	1,297	N/A
NONRESIDENT PHARMACY	N/A	456	N/A
LICENSED CORRECTIONAL FACILITY	N/A	51	N/A
HYPODERMIC NEEDLE AND SYRINGE	N/A	341	N/A
NONRESIDENT WHOLESALER	N/A	756	N/A
WHOLESALER	N/A	616	N/A
VERTERINARY FOOD- ANIMAL DRUG RETAILER	N/A	28	N/A
DESIGNATED REPRESENTATIVE	N/A	4,573	N/A
NONRESIDENT STERILE COMPOUNDING (NSC)	N/A	93	N/A

Renewal and Continuing Education		
ТҮРЕ	FREQUENCY OF RENEWAL	NUMBER CE HOURS REQUIRED EACH CYCLE
PHARMACIST	EVERY 2 YEARS	30
INTERN PHARMACIST	NONE	N/A
PHARMACY TECHNICIAN	EVERY 2 YEARS	N/A
PHARMACY	EVERY YEAR	N/A
HOSPITAL	EVERY YEAR	N/A
STERILE COMPOUNDING	EVERY YEAR	N/A
CLINIC	EVERY YEAR	N/A
NONRESIDENT PHARMACY	EVERY YEAR	NA
LICENSED CORRECTIONAL FACILITY	EVERY YEAR	N/A
HYPODERMIC NEEDLE AND SYRINGE	EVERY YEAR	N/A
NONRESIDENT WHOLESALER	EVERY YEAR	N/A
WHOLESALER	EVERY YEAR	N/A
VETERINARY FOOD-ANIMAL DRUG RETAILER	EVERY YEAR	N/A
DESIGNATED REPRESENTATIVE	EVERY YEAR	N/A
NONRESIDENT STERILE COMPOUNDING (NSC)	EVERY YEAR	N/A

Exams			
TYPE	PASS	FAIL	TOTAL
CPJE	1,677	408	2,085
NAPLEX	1,967	63	2,030

Consumer Complaints-Intake	
1,638	RECEIVED
228	CLOSED WITHOUT REFERRAL FOR INVESTIGATION
1,380	REFERRED FOR INVESTIGATION
124	PENDING

Conviction/Arrest Notification Complaints	
2,059	RECEIVED
2,066	CLOSED/REFERRED FOR INVESTIGATION
22	PENDING

Inspections	
2,488	INSPECTIONS CONDUCTED
65	INSPECTION CITATIONS ISSUED

Investigations	
3,351	OPENED
2,729	CLOSED
2,132	PENDING

Number of Days to Complete Intake and Investigations		
648	UP TO 90 DAYS	
866	91 TO 180 DAYS	
804	181 DAYS TO 1 YEAR	
380	1 TO 2 YEARS	
21	2 TO 3 YEARS	
10	OVER 3 YEARS	
210	AVERAGE NUMBER OF DAYS TO COMPLETE INTAKE AND INVESTIGATIONS	

Citations ar	Citations and Fines	
997	ISSUED	
841	ISSUED WITH A FINE	
77	WITHDRAWN	
8	DISMISSED	
306	AVERAGE NUMBER OF DAYS TO ISSUE A CITATION AND FINE	

Total Amount of Fines	
\$116,424,025	ASSESSED
\$277,205,080*	REDUCED
\$1,269,242	COLLECTED

<sup>\*</sup>Fines reduced include reductions from fines assessed in previous years that were deemed as uncollectable this fiscal year.

# Criminal/Civil Actions NOT APPLICABLE TO THIS PROGRAM

Office of the Attorney General/Disciplinary Actions	
246	CASES OPENED/INITIATED
263	CASES CLOSED
389	CASES PENDING

Number of Days to Complete AG Cases		
7	1 YEAR	
96	1 TO 2 YEARS	
81	2 TO 3 YEARS	
36	3 TO 4 YEARS	
43	OVER 4 YEARS	
931	931 AVERAGE NUMBER OF DAYS TO IMPOSE DISCIPLINE	

Formal Actions Filed/Withdrawn/Dismissed			
62	STATEMENTS OF ISSUES FILED		
169	ACCUSATIONS FILED		
11	RESTRAINING/RESTRICTION/SUSPENSION ORDERS GRANTED		
12	STATEMENTS OF ISSUES WITHDRAWN/DISMISSED		
25	ACCUSATIONS WITHDRAWN/DISMISSED		

Administrative Outcomes/Final Orders*		
15	LICENSE APPLICATIONS DENIED	
115	REVOCATION	
49	SURRENDER OF LICENSE	
20	PROBATION WITH SUSPENSION	
0	SUSPENSION ONLY	
79	PROBATION ONLY	
2	PUBLIC REPRIMAND	
0	OTHER DECISIONS	

 $<sup>{}^\</sup>star\text{Cases}$  may include multiple respondents with multiple outcomes.

Petitions to Revoke Probation Filed/Petitions and Accusations to Revoke Probation Filed		
11	TOTAL NUMBER FILED	


Subsequent Disciplinary—Administrative Outcomes/ Final Orders		
2	REVOCATION	
1	SURRENDER OF LICENSE	
0	PROBATION WITH SUSPENSION	
0	SUSPENSION ONLY	
0	PROBATION ONLY	
0	PUBLIC REPRIMAND	
0	OTHER DECISIONS	

Petition for Modification or Termination of Probation			
3	GRANTED		
0	DENIED		
3	TOTAL		

Petition for Reinstatement of Revoked License/ Registration/Certification		
2	GRANTED	
1	DENIED	
3	TOTAL	

Cost Recovery to DCA		
\$1,080,107	ORDERED	
\$394,726	COLLECTED	

Consumer Restitution to Consumers/Refunds/Savings		
\$0	RESTITUTION ORDERED	
\$0	AMOUNT REFUNDED	
\$0	REWORK AT NO CHARGE	
\$0	ADJUSTMENTS IN MONEY OWED/PRODUCT RETURNED/EXCHANGED	
\$0	TOTAL SAVINGS ACHIEVED FOR CONSUMERS	







PHYSICAL THERAPY BOARD OF CALIFORNIA

# **Physical Therapy**

Licenses and regulates physical therapists and physical therapist assistants.

STAFF:

17 civil service; 1 exempt

LICENSES AND CERTIFICATIONS:

42,799

**BOARD MEMBERSHIP:** 

4 licensees; 3 public representatives

STRATEGIC PLAN ADOPTED:

August 2009

www.ptbc.ca.gov



#### **MAJOR ACCOMPLISHMENTS**

- Consistently achieved enforcement performance measure goals, which were established in accordance with the Department of Consumer Affairs' Consumer Protection Enforcement Initiative.
- Submitted a Sunset Review Report to the Senate Committee on Business, Professions and Economic Development.
- Received a favorable review by the Bureau of State Audits in a report issued June 26, 2012.
- Employed technology to increase efficiency and communication. Specifically,
  the Board developed electronic agenda books, which are available on the
  Board's Web site before all Board meetings, and changed to an online
  newsletter instead of mailing printed copies. The Board has proposed
  revisions to California Code of Regulations (CCR) section 1398.6 which
  would require all applicants to file and maintain a current e-mail address
  with the Board.
- Boosted its outreach program by using Facebook, Twitter, and YouTube.
  The Board held successful webinars to share application, licensing,
  and enforcement information, and provide news updates to current and
  future licensees.
- Proposed a regulatory change that would require licensees to provide a
  notice to consumers that physical therapists and physical therapist assistants
  are licensed and regulated by the Physical Therapy Board of California.

#### **MAJOR NEW LEGISLATION OR REGULATIONS**

- Enacted revisions to CCR sections 1398.13, Patient Records; 1398.44, Adequate Supervision Defined; and 1399, Requirements for Use of Aides. The changes clarify the physical therapist is responsible for all patient treatment and treatment documentation provided by the physical therapist, the physical therapist assistant, and the physical therapist aide. Major revisions include the identification of the "physical therapist of record," a requirement to establish a "written system of transfer," and removal of physical therapists' obligation to co-sign all documentation completed by a physical therapist assistant.
- Enacted revisions to CCR 1398.26.1 requiring foreign-educated applicants to have their credentials evaluated using the Federation of State Boards of Physical Therapy's Coursework Tool.

Initial Licenses/Certificates/Permits			
TYPE	APPS RECEIVED	ISSUED	RENEWED
PT	1,218	1,078	10,546
PTA	327	318	2,640
FOREIGN APPLICATIONS	472	-	-
EK/EN	2	2	31

PT - Physical therapist

AT - Physical therapist assistant

 ${\sf EK/EN-Kinesiological\ electromyographer/Electroneuromyographer}$ 

Licensing Population by Type			
ТҮРЕ	CERTIFICATES/ PERMITS	LICENSES/ REGISTRATIONS	APPROVALS
PT	N/A	34,210	N/A
PTA	N/A	8,497	N/A
EK/EN	N/A	47/45	N/A

Renewal and Continuing Education				
ТҮРЕ	FREQUENCY OF RENEWAL	NUMBER CE HOURS REQUIRED EACH CYCLE		
PT	EVERY 2 YEARS	30		
PTA	EVERY 2 YEARS	30		
EK/EN	EVERY 2 YEARS	N/A		

Exam Results			
EXAM TITLE	PASS	FAIL	TOTAL
NATIONAL PT EXAM	476	391	867
NATIONAL PTA EXAM	181	114	295
CALIFORNIA LAW EXAM	1,529	71	1,600
TOTALS	2,186	576	2,762

Consumer Complaints-Intake	
1,586	RECEIVED
10	CLOSED WITHOUT REFERRAL FOR INVESTIGATION
1,576	REFERRED FOR INVESTIGATION
12	PENDING

Conviction/Arrest Notification Complaints	
228	RECEIVED
230	CLOSED/REFERRED FOR INVESTIGATION
2	PENDING

Inspections	
	NOT APPLICABLE TO THIS PROGRAM

Investigations	
1,802	OPENED
1,686	CLOSED
546	PENDING

Number of	Number of Days to Complete Intake and Investigations	
1,454	UP TO 90 DAYS	
159	91 TO 180 DAYS	
73	181 DAYS TO 1 YEAR	
31	1 TO 2 YEARS	
12	2 TO 3 YEARS	
7	OVER 3 YEARS	
71	AVERAGE NUMBER OF DAYS TO COMPLETE INTAKE AND INVESTIGATIONS	

Citations and Fines	
613	ISSUED
611	ISSUED WITH A FINE
63	WITHDRAWN
0	DISMISSED
74	AVERAGE NUMBER OF DAYS TO ISSUE A CITATION AND FINE

Total Amount of Fines	
\$121,950	ASSESSED
\$26	REDUCED
\$103,945	COLLECTED

Criminal/Civil Actions	
0	REFERRALS FOR CRIMINAL/CIVIL ACTION
0	CRIMINAL ACTIONS FILED
0	CIVIL ACTIONS FILED

Office of the Attorney General/Disciplinary Actions	
69	CASES OPENED/INITIATED
33	CASES CLOSED
86	CASES PENDING

Number of	Number of Days to Complete AG Cases	
5	1 YEAR	
13	1 TO 2 YEARS	
7	2 TO 3 YEARS	
8	3 TO 4 YEARS	
0	OVER 4 YEARS	
746	AVERAGE NUMBER OF DAYS TO IMPOSE DISCIPLINE	

Formal Actions Filed/Withdrawn/Dismissed	
6	STATEMENTS OF ISSUES FILED
43	ACCUSATIONS FILED
1	RESTRAINING/RESTRICTION/SUSPENSION ORDERS GRANTED
1	STATEMENTS OF ISSUES WITHDRAWN/DISMISSED
2	ACCUSATIONS WITHDRAWN/DISMISSED

Administrative Outcomes/Final Orders	
2	LICENSE APPLICATIONS DENIED
11	REVOCATION
3	SURRENDER OF LICENSE
0	PROBATION WITH SUSPENSION
0	SUSPENSION ONLY
13	PROBATION ONLY
8	PUBLIC REPRIMAND
6	OTHER DECISIONS

Petition for Modification or Termination of Probation		
1	GRANTED	
1	DENIED	
2	TOTAL	

Petitions to Revoke Probation Filed/Petitions and Accusations to Revoke Probation Filed	
5 TOTAL NUMBER FILED	

Subsequent Disciplinary—Administrative Outcomes/ Final Orders	
2	REVOCATION
1	SURRENDER OF LICENSE
0	PROBATION WITH SUSPENSION
0	SUSPENSION ONLY
0	PROBATION ONLY
0	PUBLIC REPRIMAND
0	OTHER DECISIONS

Petition for Reinstatement of Revoked License/ Registration/Certification	
0	GRANTED
0	DENIED
0	TOTAL

Cost Recovery to DCA	
\$36,504	ORDERED
\$27,698	COLLECTED

Consumer Restitution to Consumers/Refunds/Savings	
\$0	RESTITUTION ORDERED
\$250	AMOUNT REFUNDED
\$0	REWORK AT NO CHARGE
\$0	ADJUSTMENTS IN MONEY OWED/PRODUCT RETURNED/EXCHANGED
\$0	TOTAL SAVINGS ACHIEVED FOR CONSUMERS

PHYSICIAN ASSISTANT COMMITTEE

# Physician Assistants

Licenses and regulates physician assistants.

#### STAFF:

3.5 civil service; 1 exempt

LICENSES AND PERMITS:

8,646

**BOARD MEMBERSHIP:** 

3 licensees, 1 member of the Medical Board of California, 1 educator, 2 physicians, 2 public representatives

STRATEGIC PLAN ADOPTED:

2009

www.pac.ca.gov

#### **MAJOR ACCOMPLISHMENTS**

- Implemented the Notification to Consumers requirement, which states that places that employ physician assistants must provide a notice in their locations informing consumers that the Physician Assistant Committee licenses physician assistants and how to contact the PAC.
- Began webcasting meetings to allow interested parties to watch them online. The webcasts are also on the PAC and DCA Web sites.
- Developed a PowerPoint presentation to help physician assistant students obtain and keep a physician assistant license.
- Submitted a Sunset Report to the Legislature.

#### MAJOR NEW LEGISLATION OR REGULATIONS

- Through Sunset Review, requested that physician assistants be added to the reporting requirements of Business and Professions Code section 800.
- Through Sunset Review, requested the addition of a retired status so that retiring licensees could maintain their license. Also requested a military status to allow active duty military to streamline their renewal process.
- Regulations to enhance consumer protection were enacted, including the following additions to the California Code of Regulations, Title 16, Division 13.8:
  - Section 1399.503 Allows the Executive Officer to accept default decisions and to approve settlement agreements for the surrender or suspension of a license.
  - Section 1399.507.5 Allows the PAC to require the applicant to submit to a physical and/or mental evaluation if it appears that he or she may be unable to perform as a PA due to an impairment.
  - Section 1399.521.5 Defines unprofessional conduct to include sexual abuse or misconduct, failure to provide documents for an investigation, failure to cooperate with the PAC in an investigations, and failure to report to the PAC arrests, convictions, disciplinary actions by other entities, and failure to comply with court orders.
  - Section 1399.523 Requires revocation of license if a licensee committed a sex offense.

Initial Licenses/Certificates/Permits			
TYPE	APPS RECEIVED	ISSUED	RENEWED
PHYSICIAN ASSISTANT	708	689	3,977

Licensing Population by Type			
ТҮРЕ	CERTIFICATES/ PERMITS	LICENSES/ REGISTRATIONS	APPROVALS
PHYSICIAN ASSISTANT	N/A	8,646	N/A

Renewal and Continuing Education		
ТҮРЕ	FREQUENCY OF RENEWAL	NUMBER CE HOURS REQUIRED EACH CYCLE
PHYSICIAN ASSISTANT	EVERY 2 YEARS	50

Exam Results	
NOT APPLICABLE TO THIS PROGRAM*	

<sup>\*</sup> SEE SECTION 139 REPORT, PAGE 152

### **Summary of Enforcement Activity**

Consumer Complaints-Intake	
231	RECEIVED
0	CLOSED WITHOUT REFERRAL FOR INVESTIGATION
239	REFERRED FOR INVESTIGATION
3	PENDING

Conviction/Arrest Notification Complaints	
37	RECEIVED
37	CLOSED/REFERRED FOR INVESTIGATION
0	PENDING

# Inspections NOT APPLICABLE TO THIS PROGRAM

Investigations	
276	OPENED
257	CLOSED
112	PENDING

Number of Days to Complete Intake and Investigations	
164	UP TO 90 DAYS
56	91 TO 180 DAYS
20	181 DAYS TO 1 YEAR
15	1 TO 2 YEARS
2	2 TO 3 YEARS
0	OVER 3 YEARS
100	AVERAGE NUMBER OF DAYS TO COMPLETE INTAKE AND INVESTIGATIONS

Citations and Fines	
1	ISSUED
1	ISSUED WITH A FINE
0	WITHDRAWN
0	DISMISSED
149	AVERAGE NUMBER OF DAYS TO ISSUE A CITATION AND FINE

Total Amount of Fines	
\$250	ASSESSED
\$0	REDUCED
\$2,750	COLLECTED

Criminal/Civil Actions	
0	REFERRALS FOR CRIMINAL/CIVIL ACTION
0	CRIMINAL ACTIONS FILED
0	CIVIL ACTIONS FILED

Office of the Attorney General/Disciplinary Actions	
23	CASES OPENED/INITIATED
20	CASES CLOSED
20	CASES PENDING

Number of I	Number of Days to Complete AG Cases	
11	1 YEAR	
2	1 TO 2 YEARS	
3	2 TO 3 YEARS	
4	3 TO 4 YEARS	
0	OVER 4 YEARS	
541	AVERAGE NUMBER OF DAYS TO IMPOSE DISCIPLINE	

Formal Actions Filed/Withdrawn/Dismissed	
1	STATEMENTS OF ISSUES FILED
12	ACCUSATIONS FILED
1	RESTRAINING/RESTRICTION/SUSPENSION ORDERS GRANTED
0	STATEMENTS OF ISSUES WITHDRAWN/DISMISSED
1	ACCUSATIONS WITHDRAWN/DISMISSED

Administrative Outcomes/Final Orders	
0	LICENSE APPLICATIONS DENIED
1	REVOCATION
3	SURRENDER OF LICENSE
1	PROBATION WITH SUSPENSION
0	SUSPENSION ONLY
15	PROBATION ONLY
0	PUBLIC REPRIMAND
0	OTHER DECISIONS

Petition for Modification or Termination of Probation	
1	GRANTED
0	DENIED
1	TOTAL

Petition for Reinstatement of Revoked License/ Registration/Certification	
1	GRANTED
1	DENIED
2	TOTAL

Cost Recovery to DCA		
\$16	66,081	ORDERED
\$5	0,618	COLLECTED

Consumer Restitution to Consumers/Refunds/Savings			
\$0	RESTITUTION ORDERED		
\$0	AMOUNT REFUNDED		
\$0	REWORK AT NO CHARGE		
\$0	ADJUSTMENTS IN MONEY OWED/PRODUCT RETURNED/EXCHANGED		
\$0	TOTAL SAVINGS ACHIEVED FOR CONSUMERS		

Petitions to Revoke Probation Filed/Petitions and Accusations to Revoke Probation Filed		
1	TOTAL NUMBER FILED	

Subsequent Disciplinary-Administrative Outcomes/ Final Orders		
0	REVOCATION	
0	SURRENDER OF LICENSE	
0	PROBATION WITH SUSPENSION	
0	SUSPENSION ONLY	
2	PROBATION ONLY	
0	PUBLIC REPRIMAND	
0	OTHER DECISIONS	

CALIFORNIA BOARD OF PODIATRIC MEDICINE

# **Podiatric Doctors**

Licenses and regulates doctors of podiatric medicine.

#### STAFF:

4 civil service; 1 exempt

LICENSES:

2,260

**BOARD MEMBERSHIP:** 

4 licensees; 3 public representatives

STRATEGIC PLAN ADOPTED:

February 2011

www.bpm.ca.gov

#### **MAJOR ACCOMPLISHMENTS**

- Maintained the nation's model Continuing Competence program, which continues reduces patient harm, complaints, and enforcement actions that contribute to higher licensing, medical care, and insurance costs.
- Found 95 percent compliance in the annual Continuing Competence audit. One doctor given a temporary waiver for hardship must make up the deficiencies and become current at the next renewal date or his license cannot be renewed.
- Worked with the DCA's Office of Publications, Design & Editing to design a new Board of Podiatric Medicine official seal, emphasizing the importance of Continuing Competence for patients, physicians, and the public.
- Initiated a new *In the Spotlight* news update on the Board's Web site.
- Implemented new Board policies for appointment and periodic training of the podiatric medical consultants and experts who advise Medical Board enforcement personnel on quality-of-care issues in patient complaints.

#### **MAJOR NEW LEGISLATION OR REGULATIONS**

• Submitted a Sunset Review Report to the Legislature, recommending further reforms for inclusion in Senate Bill 1236, Price (Chapter 332, Statutes of 2012).

Initial Licenses/Certificates/Permits			
TYPE	APPS RECEIVED	ISSUED	RENEWED
PERMANENT DOCTOR OF PODIATRIC MEDICINE	64	61	938
FEE-EXEMPT LICENSE	12	12	96
RESIDENT STATUS LICENSE	36	36	80

Licensing Population by Type			
ТҮРЕ	CERTIFICATES/ PERMITS	LICENSES/ REGISTRATIONS	APPROVALS
PERMANENT DOCTOR OF PODIATRIC MEDICINE	N/A	1,945	N/A
FEE-EXEMPT LICENSE	N/A	199	N/A
RESIDENT STATUS LICENSE	N/A	116	N/A

Renewal and Continuing Education			
ТҮРЕ	FREQUENCY OF RENEWAL	NUMBER CE HOURS REQUIRED EACH CYCLE	
PERMANENT DOCTOR OF PODIATRIC MEDICINE	EVERY 2 YEARS	50	
FEE-EXEMPT LICENSE	EVERY 2 YEARS	50 *Unless Waived	
RESIDENT STATUS LICENSE	EVERY 2 YEARS	N/A	

<sup>\*</sup> RETIRED/DISABLED: CE UNITS NOT REQUIRED

NOT	APPLICABLE TO THIS PROGRAM*

<sup>\*</sup> SEE SECTION 139 REPORT, PAGE 152

#### **Summary of Enforcement Activity**

Consumer Complaints-Intake	
125	RECEIVED
0	CLOSED WITHOUT REFERRAL FOR INVESTIGATION
125	REFERRED FOR INVESTIGATION
3	PENDING

Conviction/Arrest Notification Complaints	
10	RECEIVED
10	CLOSED/REFERRED FOR INVESTIGATION
0	PENDING

### Inspections NOT APPLICABLE TO THIS PROGRAM

Investigations	
130	OPENED
120	CLOSED
61	PENDING

Number of Days to Complete Intake and Investigations		
48	UP TO 90 DAYS	
39	91 TO 180 DAYS	
18	181 DAYS TO 1 YEAR	
15	1 TO 2 YEARS	
0	2 TO 3 YEARS	
0	OVER 3 YEARS	
159	AVERAGE NUMBER OF DAYS TO COMPLETE INTAKE AND INVESTIGATIONS	

Citations and Fines	
0	ISSUED
0	ISSUED WITH A FINE
0	WITHDRAWN
0	DISMISSED
0	AVERAGE NUMBER OF DAYS TO ISSUE A CITATION AND FINE

Total Amount of Fines	
\$0	ASSESSED
\$0	REDUCED
\$0	COLLECTED

Criminal/Civil Actions	
0	REFERRALS FOR CRIMINAL/CIVIL ACTION
0	CRIMINAL ACTIONS FILED
0	CIVIL ACTIONS FILED

Office of the Attorney General/Disciplinary Actions		
4	CASES OPENED/INITIATED	
7	CASES CLOSED	
6	CASES PENDING	

Number of Days to Complete AG Cases	
0	1 YEAR
1	1 TO 2 YEARS
3	2 TO 3 YEARS
3	3 TO 4 YEARS
0	OVER 4 YEARS
1,065	AVERAGE NUMBER OF DAYS TO IMPOSE DISCIPLINE

Formal Actions Filed/Withdrawn/Dismissed		
0	STATEMENTS OF ISSUES FILED	
5	ACCUSATIONS FILED	
7	RESTRAINING/RESTRICTION/SUSPENSION ORDERS GRANTED	
0	STATEMENTS OF ISSUES WITHDRAWN/DISMISSED	
2	ACCUSATIONS WITHDRAWN/DISMISSED	

Administrative Outcomes/Final Orders	
0	LICENSE APPLICATIONS DENIED
0	REVOCATION
1	SURRENDER OF LICENSE
0	PROBATION WITH SUSPENSION
0	SUSPENSION ONLY
5	PROBATION ONLY
1	PUBLIC REPRIMAND
0	OTHER DECISIONS

Petition for Modification or Termination of Probation		
1	GRANTED	
0	DENIED	
1	TOTAL	

Petition for Reinstatement of Revoked License/ Registration/Certification	
0	GRANTED
0	DENIED
0	TOTAL

Cost Recovery to DCA	
\$45,437	ORDERED
\$45,153	COLLECTED

Consumer Restitution to Consumers/Refunds/Savings		
\$0	RESTITUTION ORDERED	
\$0	AMOUNT REFUNDED	
\$0	REWORK AT NO CHARGE	
\$0	ADJUSTMENTS IN MONEY OWED/PRODUCT RETURNED/EXCHANGED	
\$0	TOTAL SAVINGS ACHIEVED FOR CONSUMERS	



#### BUREAU FOR PRIVATE POSTSECONDARY EDUCATION

## **Postsecondary Education**

Oversees and regulates private postsecondary educational institutions located in California.

#### STAFF:

57 civil service; 2 exempt

EDUCTIONAL INSTITUTIONS APPROVED:

1,876

BUREAU ADVISORY COMMITTEE:

10 professionals; 2 public representatives

STRATEGIC PLAN ADOPTED:

No Strategic Plan

www.bppe.ca.gov



#### **MAJOR ACCOMPLISHMENTS**

- Processed 1,099 applications for approval to operate and denied 13 for failing to meet statutory and regulatory requirements. The Bureau's Educational Specialists reviewed 25 licensing applications, conducted one applicant site visit, and provided a quality-of-education review at one compliance inspection.
- Conducted 185 compliance inspections, issued 53 notices to comply, and referred five cases for investigation and enforcement.
- Received 790 complaints and closed 513. Issued four citations and referred six cases for formal discipline.
- Received 1,023 claims for the Student Tuition Recovery Fund. Processed 596 claims and returned \$339,028 in tuition refunds to students.

#### MAJOR NEW LEGISLATION OR REGULATIONS

- Bureau regulations regarding emergency decisions, citations and fines, and reporting requirements were adopted on September 19, 2011, and became effective on October 19, 2011.
- Assembly Bill 611, Gordon (Chapter 103, Statutes of 2011) established certain disclosure requirements pertaining to accreditation status, licensure, and related limitations for unaccredited doctoral programs.

Initial Licenses/Certificates/Permits			
TYPE	APPS RECEIVED	ISSUED	DENIED
NON-ACCREDITED	102	77	9
ACCREDITED INSTITUTION	119	183	0
VERIFICATION OF EXEMPTION	154	242	N/A
RENEWAL	280	102	0
SUBSTANTIVE CHANGES	479	495	11

Licensing Population by Type			
TYPE	MAIN	BRANCH	SATELLITES
FULL APPROVAL	1,235	287	354

Renewal and Continuing Education		
ТҮРЕ	FREQUENCY OF RENEWAL	NUMBER CE HOURS REQUIRED EACH CYCLE
NON-ACCREDITED	EVERY 5 YEARS	N/A
ACCREDITED INSTITUTION	VARIABLE	N/A
VERIFICATION OF EXEMPTION	NONE	N/A

Exams	
	NOT APPLICABLE TO THIS PROGRAM

#### **Summary of Enforcement Activity**

Consumer Complaints-Intake		
819	9 RECEIVED	
0	CLOSED WITHOUT REFERRAL FOR INVESTIGATION	
980	REFERRED FOR INVESTIGATION	
0	PENDING	

Conviction/Arrest Notification Complaints	
2	RECEIVED
1	CLOSED/REFERRED FOR INVESTIGATION
1	PENDING

Inspections	
185	INSPECTIONS CONDUCTED
53	INSPECTIONS NOTICE TO COMPLY ISSUED
5	REFERRALS TO INVESTIGATIONS & DISCIPLINE
5	NOTICE OF DISAGREEMENT

Investigations	
819	OPENED
510	CLOSED
568	PENDING

Number of Days to Complete Intake and Investigations	
266	UP TO 90 DAYS
135	91 TO 180 DAYS
77	181 DAYS TO 1 YEAR
31	1 TO 2 YEARS
1	2 TO 3 YEARS
0	OVER 3 YEARS
122	AVERAGE NUMBER OF DAYS TO COMPLETE AN INVESTIGATION

Citations and Fines	
3	ISSUED
3	ISSUED WITH A FINE
0	WITHDRAWN
0	DISMISSED
130	AVERAGE NUMBER OF DAYS TO ISSUE A CITATION AND FINE

Total Amount of Fines	
\$100,050	ASSESSED
\$0	REDUCED
\$50	COLLECTED

Criminal/Civil Actions	
0	REFERRALS FOR CRIMINAL/CIVIL ACTION
0	CRIMINAL ACTIONS FILED
0	CIVIL ACTIONS FILED

Office of the Attorney General/Disciplinary Actions	
12	CASES OPENED/INITIATED
2	CASES CLOSED
7	CASES PENDING

Number of Days to Complete AG Cases	
1	1 YEAR
1	1 TO 2 YEARS
0	2 TO 3 YEARS
0	3 TO 4 YEARS
0	OVER 4 YEARS
268	AVERAGE NUMBER OF DAYS TO IMPOSE DISCIPLINE

Formal Actions Filed/Withdrawn/Dismissed	
3	STATEMENTS OF ISSUES FILED
5	ACCUSATIONS FILED
0	RESTRAINING/RESTRICTION/SUSPENSION ORDERS GRANTED
3	STATEMENTS OF ISSUES WITHDRAWN/DISMISSED
1	ACCUSATIONS WITHDRAWN/DISMISSED

Administrative Outcomes/Final Orders	
0	REVOCATION
1	SURRENDER OF LICENSE
0	PROBATION WITH SUSPENSION
0	SUSPENSION ONLY
0	PROBATION ONLY
0	PUBLIC REPRIMAND
1	OTHER DECISIONS

Petitions to Revoke Probation Filed/Petitions and Accusations to Revoke Probation Filed	
0	TOTAL NUMBER FILED

Subsequent Disciplinary-Administrative Outcomes/ Final Orders	
0	REVOCATION
0	SURRENDER OF LICENSE
0	PROBATION WITH SUSPENSION
0	SUSPENSION ONLY
0	PROBATION ONLY
0	PUBLIC REPRIMAND
0	OTHER DECISIONS

Petition for Modification or Termination of Probation		
0	GRANTED	
0	DENIED	
0	TOTAL	

Petition for Reinstatement of Revoked License/ Registration/Certification	
0	GRANTED
0	DENIED
0	TOTAL

Cost Recovery to DCA	
\$0	ORDERED
\$0	COLLECTED

Student Tuition Recovery Fund (STRF)	
73	2011 CARRY OVER CLAIMS
507	CLAIMS RECEIVED
94	CLAIMS PAID
4	CLAIMS DENIED
377	2012 CARRY OVER CLAIMS

Consumer Restitution (STRF)	
\$0	RESTITUTION ORDERED
\$33,028	AMOUNT REFUNDED TO STUDENTS
\$0	REWORK AT NO CHARGE
\$0	ADJUSTMENTS IN MONEY OWED/PRODUCT RETURNED/EXCHANGED
\$0	TOTAL SAVINGS ACHIEVED FOR CONSUMERS

#### BOARD FOR PROFESSIONAL ENGINEERS, LAND SURVEYORS, AND GEOLOGISTS

## **BPELSG**

Licenses and regulates engineers, land surveyors, geologists, and geophysicists.

STAFF:

42.7 civil service; 1 exempt

LICENSES:

144,126

**BOARD MEMBERSHIP:** 

7 professionals; 8 public representatives

STRATEGIC PLAN ADOPTED:

May 2011

www.bpelsg.ca.gov



#### **MAJOR ACCOMPLISHMENTS**

- Continued to reduce the backlog of cases awaiting issuance of a citation. Issued 177 citations and conducted 75 informal conferences (appeals of citations); 135 citations became final, with fines totaling \$211,450.
- Conducted its first round of computer-based testing, which provides applicants with a uniform testing experience, more frequent testing opportunities, more locations, and a faster turnaround time to receive their results.
- Contracted with the National Council of Examiners for Engineering and Surveying (NCEES) to assume administration of the national exams in California. Business and Professions Code sections 6754 and 8740 were amended in 2006 to allow the Board to make arrangements with a public or private organization, such as NCEES, to conduct its examinations, provide examination materials, and receive payment of the required fees directly from applicants.

#### **MAJOR NEW LEGISLATION OR REGULATIONS**

- Senate Bill 543, Steinberg (Chapter 448, Statutes of 2011). Among
  other things, this bill extends the sunset date for the Board until January
  1, 2016, and adds this Board to the list of boards authorized to collect
  fingerprints from applicants for a criminal background check. The bill also
  deletes the requirement for a state-specific structural exam, replacing it
  with a 16-hour national exam.
- Amended Section 407, Title 16, of the California Code of Regulations (CCR) to revise the application and renewal fees for various types of professional engineer and land surveyor licenses.
- Amended CCR Section 443 to repeal subsection (c)(1), which allowed appeals of essay-type problems on the licensing exam.
   The NCEES examination does not use essay-type problems, so the regulation was unnecessary.
- Amended CCR Section 3005 that establishes examination fees for various types of professional geology and professional geophysics licenses.

Initial Licenses/Ce	ertificates/Per	rmits	
TYPE	APPS RECEIVED	ISSUED	RENEWED
AG- AGRICULTURAL	3	0	101
CH- CHEMICAL	111	42	992
CE-CIVIL	6,301	1,734	27,800
CONS-CONSULTING	N/A	N/A	3
CS-CONTROL SYSTEM	36	22	524
CR-CORROSION	N/A	N/A	151
E-ELECTRICAL	976	390	3,921
FP-FIRE PROTECTION	61	34	350
GE-GEOTECHNICAL	69	51	759
I-INDUSTRIAL	12	3	118
LS-LAND SURVEYOR	482	213	2,163
MF-MANUFACTURING	N/A	N/A	224
ME-MECHANICAL	964	502	7,150
MT-METALLURIGICAL	12	4	146
NU-NUCLEAR	4	3	344
PT-PETROLEUM	11	5	157
PHOTO-PHOTO SURVEYOR	N/A	N/A	37
QU-QUALITY	N/A	N/A	295
SF-SAFETY	1	0	281
SE-STRUCTURAL	626	237	1,913
TR-TRAFFIC	133	24	713
PROFESSIONAL GEOLOGIST	275	101	2,418
PROFESSIONAL GEOPHYSICIST	10	3	78
CERTIFIED ENGINEERING GEOLOGIST	18	20	761
CERTIFIED HYDROGEOLOGIST	28	13	414
ENGINEER IN TRAINING	7,561	3,805	N/A
LAND SURVEYOR IN TRAINING	269	104	N/A

Licensing Population by Type			
ТҮРЕ	CERTIFICATES/ PERMITS	LICENSES/ REGISTRATIONS	APPROVALS
AG- AGRICULTURAL	N/A	160	N/A
CH- CHEMICAL	N/A	1,956	N/A
CE-CIVIL	N/A	52,902	N/A
CONS-CONSULTING	N/A	4	N/A
CS-CONTROL SYSTEM	N/A	1,270	N/A
CR-CORROSION	N/A	234	N/A
E-ELECTRICAL	N/A	9,255	N/A
FP-FIRE PROTECTION	N/A	730	N/A
GE-GEOTECHNICAL	N/A	1,365	N/A
I-INDUSTRIAL	N/A	422	N/A
LS-LAND SURVEYOR	N/A	4,160	N/A
MF-MANUFACTURING	N/A	540	N/A
ME-MECHANICAL	N/A	14,474	N/A
MT-METALLURIGICAL	N/A	235	N/A
NU-NUCLEAR	N/A	495	N/A
PT-PETROLEUM	N/A	330	N/A
PHOTO-PHOTO SURVEYOR	N/A	37	N/A
QU-QUALITY	N/A	674	N/A
SF-SAFETY	N/A	469	N/A
SE-STRUCTURAL	N/A	3,726	N/A
TR-TRAFFIC	N/A	1,473	N/A
PROFESSIONAL GEOLOGIST	N/A	5,022	N/A
PROFESSIONAL GEOPHYSICIST	N/A	173	N/A
CERTIFIED ENGINEERING GEOLOGIST	N/A	1,579	N/A
CERTIFIED HYDROGEOLOGIST	N/A	874	N/A
ENGINEER IN TRAINING	N/A	39,545	N/A
LAND SURVEYOR IN TRAINING	N/A	2,508	N/A

Renewal and Cont	inuing Education	
ТҮРЕ	FREQUENCY OF RENEWAL	NUMBER CE HOURS REQUIRED EACH CYCLE
AG- AGRICULTURAL	EVERY 2 YEARS	0
CH- CHEMICAL	EVERY 2 YEARS	0
CE-CIVIL	EVERY 2 YEARS	0
CONS-CONSULTING	EVERY 2 YEARS	0
CS-CONTROL SYSTEM	EVERY 2 YEARS	0
CR-CORROSION	EVERY 2 YEARS	0
E-ELECTRICAL	EVERY 2 YEARS	0
FP-FIRE PREVENTION	EVERY 2 YEARS	0
GE-GEOTECHNICAL	EVERY 2 YEARS	0
I-INDUSTRIAL	EVERY 2 YEARS	0
LS-LAND SURVEYOR	EVERY 2 YEARS	0
MF-MANUFACTURING	EVERY 2 YEARS	0
ME-MECHANICAL	EVERY 2 YEARS	0
MT-METALLURIGICAL	EVERY 2 YEARS	0
NU-NUCLEAR	EVERY 2 YEARS	0
PT-PETROLEUM	EVERY 2 YEARS	0
PHOTO-PHOTO SURVEYOR	EVERY 2 YEARS	0
QU-QUALITY	EVERY 2 YEARS	0
SF-SAFETY	EVERY 2 YEARS	0
SE-STRUCTURAL	EVERY 2 YEARS	0
TR-TRAFFIC	EVERY 2 YEARS	0
PROFESSIONAL GEOLOGIST	EVERY 2 YEARS	0
PROFESSIONAL GEOPHYSICIST	EVERY 2 YEARS	0
CERTIFIED ENGINEERING GEOLOGIST	EVERY 2 YEARS	0
CERTIFIED HYDROGEOLOGIST	EVERY 2 YEARS	0
ENGINEER IN TRAINING	VALID UNTIL PE ISSUED	0
LAND SURVEYOR IN TRAINING	VALID UNTIL PE ISSUED	0

Exams		
PASS	FAIL	TOTAL
9,150	11,863	21,013

## Summary of Enforcement Activity PROFESSIONAL ENGINEERS AND LAND SURVEYORS

Consumer Complaints-Intake		
344	RECEIVED	
0	CLOSED WITHOUT REFERRAL FOR INVESTIGATION	
344	REFERRED FOR INVESTIGATION	
0	PENDING	

Conviction/Arrest Notification Complaints	
<b>o</b> received	
0	CLOSED/REFERRED FOR INVESTIGATION
O PENDING	

Inspections	
	NOT APPLICABLE TO THIS PROGRAM

Investigations	
344	OPENED
317	CLOSED
318	PENDING

Citations and Fines	
177	ISSUED
177	ISSUED WITH A FINE
0	WITHDRAWN
38	DISMISSED
1,148	AVERAGE NUMBER OF DAYS TO ISSUE A CITATION AND FINE

Total Amount of Fines	
\$211,450	ASSESSED
\$5,000	REDUCED
\$83,684	COLLECTED

Criminal/Civil Actions	
15	REFERRALS FOR CRIMINAL/CIVIL ACTION
4	CRIMINAL ACTIONS FILED
0	CIVIL ACTIONS FILED

## Summary of Enforcement Activity PROFESSIONAL ENGINEERS AND LAND SURVEYORS

Office of the Attorney General/Disciplinary Actions	
43	CASES OPENED/INITIATED
49	CASES CLOSED
102	CASES PENDING

Number of Days to Complete AG Cases	
3	1 YEAR
5	1 TO 2 YEARS
7	2 TO 3 YEARS
11	3 TO 4 YEARS
23	OVER 4 YEARS
1,550	AVERAGE NUMBER OF DAYS TO IMPOSE DISCIPLINE

Formal Actions Filed/Withdrawn/Dismissed	
0	STATEMENTS OF ISSUES FILED
30	ACCUSATIONS FILED
1	RESTRAINING/RESTRICTION/SUSPENSION ORDERS GRANTED
0	STATEMENTS OF ISSUES WITHDRAWN/DISMISSED
10	ACCUSATIONS WITHDRAWN/DISMISSED

Administrative Outcomes/Final Orders	
1	LICENSE APPLICATIONS DENIED
4	REVOCATION
8	SURRENDER OF LICENSE
1	PROBATION WITH SUSPENSION
0	SUSPENSION ONLY
22	PROBATION ONLY
4	PUBLIC REPRIMAND
0	OTHER DECISIONS

Petitions to Revoke Probation Filed/Petitions and Accusations to Revoke Probation Filed	
3	TOTAL NUMBER FILED

Petition for Modification or Termination of Probation	
0	GRANTED
0	DENIED
0	TOTAL

Subsequent Disciplinary—Administrative Outcomes/ Final Orders	
0	REVOCATION
1	SURRENDER OF LICENSE
1	PROBATION WITH SUSPENSION
0	SUSPENSION ONLY
0	PROBATION ONLY
0	PUBLIC REPRIMAND
0	OTHER DECISIONS

Petition for Reinstatement of Revoked License/ Registration/Certification	
0	GRANTED
1	DENIED
1	TOTAL

Cost Recovery to DCA	
\$177,689	ORDERED
\$17,517	COLLECTED

Consumer Restitution to Consumers/Refunds/Savings	
\$5,000	RESTITUTION ORDERED
0	AMOUNT REFUNDED
0	REWORK AT NO CHARGE
0	ADJUSTMENTS IN MONEY OWED/PRODUCT RETURNED/EXCHANGED
\$5,000	TOTAL SAVINGS ACHIEVED FOR CONSUMERS

### **Summary of Enforcement Activity GEOLOGISTS**

Consumer Complaints-Intake	
14	RECEIVED
0	CLOSED WITHOUT REFERRAL FOR INVESTIGATION
14	REFERRED FOR INVESTIGATION
0	PENDING .

Conviction/Arrest Notification Complaints	
0	RECEIVED
0	CLOSED/REFERRED FOR INVESTIGATION
0	PENDING

### **Summary of Enforcement Activity GEOLOGISTS**

Inspections	
	NOT APPLICABLE TO THIS PROGRAM

Investigations	
14	OPENED
50	CLOSED
42	PENDING

Citations and Fines	
4	ISSUED
4	ISSUED WITH A FINE
0	WITHDRAWN
3	DISMISSED
571	AVERAGE NUMBER OF DAYS TO ISSUE A CITATION AND FINE

Total Amount of Fines	
\$9,000	ASSESSED
\$2,000	REDUCED
\$1,500	COLLECTED

Criminal/Civil Actions	
0	REFERRALS FOR CRIMINAL/CIVIL ACTION
0	CRIMINAL ACTIONS FILED
0	CIVIL ACTIONS FILED

Office of the Attorney General/Disciplinary Actions	
1	CASES OPENED/INITIATED
0	CASES CLOSED
1	CASES PENDING

Number of Days to Complete AG Cases	
0	1 YEAR
0	1 TO 2 YEARS
0	2 TO 3 YEARS
0	3 TO 4 YEARS
0	OVER 4 YEARS
0	AVERAGE NUMBER OF DAYS TO IMPOSE DISCIPLINE

Formal Actions Filed/Withdrawn/Dismissed		
0	STATEMENTS OF ISSUES FILED	
0	ACCUSATIONS FILED	
0	RESTRAINING/RESTRICTION/SUSPENSION ORDERS GRANTED	
0	STATEMENTS OF ISSUES WITHDRAWN DISMISSED	
0	ACCUSATIONS WITHDRAWN/DISMISSED	

Administrative Outcomes Final Orders	
0	LICENSE APPLICATIONS DENIED
0	REVOCATION
0	SURRENDER OF LICENSE
0	PROBATION WITH SUSPENSION
0	SUSPENSION ONLY
0	PROBATION ONLY
0	PUBLIC REPRIMAND
0	OTHER DECISIONS

Petition for Modification or Termination of Probation	
0	GRANTED
0	DENIED
0	TOTAL

Petition for Reinstatement of Revoked License/ Registration/Certification	
0	GRANTED
0	DENIED
0	TOTAL

Cost Recovery to DCA	
0	ORDERED
0	COLLECTED

Consumer Restitution to Consumers/Refunds/Savings	
0	RESTITUTION ORDERED
0	AMOUNT REFUNDED
0	REWORK AT NO CHARGE
0	ADJUSTMENTS IN MONEY OWED/PRODUCT RETURNED/EXCHANGED
0	TOTAL SAVINGS ACHIEVED FOR CONSUMERS

#### PROFESSIONAL FIDUCIARIES BUREAU

# **Fiduciaries**

STAFF:

1.7 civil service; 1 exempt

LICENSES:

630

**BOARD MEMBERSHIP:** 

3 licensees; 4 public representatives

STRATEGIC PLAN ADOPTED:

September 2010

www.fiduciary.ca.gov



#### **MAJOR ACCOMPLISHMENTS**

- Implemented provisions of Senate Bill 543, Steinberg (Chapter 448, Statutes of 2011) authorizing the Bureau to enter into stipulated agreements with applicants and licensees, which is a cost savings to the Bureau.
- · Received final approval and implemented a cite-and-fine program.
- · Revised Web site, brochures, and forms.
- Conducted an occupational analysis and made revisions to the State and Federal portions of the licensing exam.

#### **MAJOR NEW LEGISLATION OR REGULATIONS**

Cite-and-fine regulations were approved.

Initial Licenses/Certificates/Permits			
TYPE	APPS RECEIVED	ISSUED	RENEWED
PROFESSIONAL FIDUCIARY	105	94	437

Licensing Population by Type			
ТҮРЕ	CERTIFICATES/ PERMITS	LICENSES/ REGISTRATIONS	APPROVALS
PROFESSIONAL FIDUCIARY	N/A	630	N/A

Renewal and Continuing Education		
ТҮРЕ	FREQUENCY OF RENEWAL	NUMBER CE HOURS REQUIRED EACH CYCLE
PROFESSIONAL FIDUCIARY	EVERY YEAR	15

Exams		
PASS	FAIL	TOTAL
152	28	180

#### **Summary of Enforcement Activity**

Consumer Complaints-Intake		
104	RECEIVED	
1	CLOSED WITHOUT REFERRAL FOR INVESTIGATION	
102	REFERRED FOR INVESTIGATION	
2	PENDING	

Conviction/Arrest Notification Complaints	
<b>0</b> RECEIVED	
0	CLOSED/REFERRED FOR INVESTIGATION
0	PENDING

Inspections	
	NOT APPLICABLE TO THIS PROGRAM

Investigations	
103	OPENED
95	CLOSED
48	PENDING

Number of I	Number of Days to Complete Intake and Investigations	
66	UP TO 90 DAYS	
13	91 TO 180 DAYS	
6	181 DAYS TO 1 YEAR	
7	1 TO 2 YEARS	
2	2 TO 3 YEARS	
1	OVER 3 YEARS	
126	AVERAGE NUMBER OF DAYS TO COMPLETE INTAKE AND INVESTIGATIONS	

Citations and Fines	
0	ISSUED
0	ISSUED WITH A FINE
0	WITHDRAWN
0	DISMISSED
0	AVERAGE NUMBER OF DAYS TO ISSUE A CITATION AND FINE

Total Amount of Fines	
\$0	ASSESSED
\$0	REDUCED
\$0	COLLECTED

Criminal/Civil Actions	
0	REFERRALS FOR CRIMINAL/CIVIL ACTION
0	CRIMINAL ACTIONS FILED
0	CIVIL ACTIONS FILED

Office of the Attorney General/Disciplinary Actions	
3	CASES OPENED/INITIATED
1	CASES CLOSED
2	CASES PENDING

Number of Days to Complete AG Cases	
0	1 YEAR
0	1 TO 2 YEARS
1	2 TO 3 YEARS
0	3 TO 4 YEARS
0	OVER 4 YEARS
160	AVERAGE NUMBER OF DAYS TO IMPOSE DISCIPLINE

Formal Actions Filed/Withdrawn/Dismissed	
0	STATEMENTS OF ISSUES FILED
0	ACCUSATIONS FILED
0	RESTRAINING/RESTRICTION/SUSPENSION ORDERS GRANTED
0	STATEMENTS OF ISSUES WITHDRAWN/DISMISSED
0	ACCUSATIONS WITHDRAWN/DISMISSED


Administrative Outcomes/Final Orders	
7	LICENSE APPLICATIONS DENIED
1	REVOCATION
0	SURRENDER OF LICENSE
0	PROBATION WITH SUSPENSION
0	SUSPENSION ONLY
0	PROBATION ONLY
1	PUBLIC REPRIMAND
2	OTHER DECISIONS

Petition for Modification or Termination of Probation	
0	GRANTED
0	DENIED
0	TOTAL

Petition for Reinstatement of Revoked License/ Registration/Certification	
0	GRANTED
0	DENIED
0	TOTAL

Cost Recovery to DCA	
\$3,500	ORDERED
\$3,500	COLLECTED

Consumer F	Consumer Restitution to Consumers/Refunds/Savings		
\$0	RESTITUTION ORDERED		
\$1,042	AMOUNT REFUNDED		
\$0	REWORK AT NO CHARGE		
\$0	ADJUSTMENTS IN MONEY OWED/PRODUCT RETURNED/EXCHANGED		
\$1,042	TOTAL SAVINGS ACHIEVED FOR CONSUMERS		



# **Psychology**

Licenses and regulates regulates psychologists, registered psychologists, and psychological assistants.

STAFF:

17.3 civil service; 1 exempt

LICENSES:

24,254

**BOARD MEMBERSHIP:** 

5 licensed, 4 public representatives

STRATEGIC PLAN ADOPTED:

May 2011

www.psychboard.ca.gov



#### **MAJOR ACCOMPLISHMENTS**

- Made the issues of continued competency and telehealth the primary focus of the Continuing Education and Contemporary and Emerging Issues committees.
- Approved language incorporating the Uniform Standards established by the Consumer Protection Enforcement Initiative into the Board's Disciplinary Guidelines.

#### **MAJOR NEW LEGISLATION OR REGULATIONS**

- Promulgated regulations to redefine the Board's continuing education provider approval system to make it consistent with other states. The change will restructure the process for compliance monitoring and reporting.
- Promulgated regulations to delegate authority to the Executive Officer to order an applicant for licensure to submit to a physical or mental examination, or to approve settlement agreements for revocation, surrender, or interim suspension of a license or registration The regulations further define unprofessional conduct as the inclusion of specific provisions in agreements to settle civil disputes, and failure of the licensee or registrant to: provide lawfully requested documents; cooperate with an investigation; report an indictment charging a felony, arrest, or conviction; report any disciplinary action taken by another licensing entity or authority; or failure to comply with a court order issued in the enforcement of a subpoena mandating the release of records to the Board.

Initial Licenses/Certificates/Permits			
TYPE	APPS RECEIVED	ISSUED	RENEWED
PSYCHOLOGIST	1,076	747	8,921
REGISTERED PSYCHOLOGIST	403	165	N/A
PSYCHOLOGICAL ASSISTANT	1,027	851	685

Licensing Population by Type			
ТҮРЕ	CERTIFICATES/ PERMITS	LICENSES/ REGISTRATIONS	APPROVALS
PSYCHOLOGIST	N/A	22.240	N/A
REGISTERED PSYCHOLOGIST	N/A	307	N/A
PSYCHOLOGICAL ASSISTANT	N/A	1,707	N/A

Renewal and Continuing Education			
ТҮРЕ	FREQUENCY OF RENEWAL	NUMBER CE HOURS REQUIRED EACH CYCLE	
PSYCHOLOGIST	EVERY 2 YEARS	36	
REGISTERED PSYCHOLOGIST	NON RENEWABLE	N/A	
PSYCHOLOGICAL ASSISTANT	EVERY YEAR	N/A	

Exam Results			
EXAM TITLE	PASS	FAIL	TOTAL
EPPP	596	395	991
CPSE	709	112	821
CPLEE	24	15	39
TOTAL	1,329	522	1,851

#### **Summary of Enforcement Activity**

Consumer Complaints-Intake	
677	RECEIVED
134	CLOSED WITHOUT REFERRAL FOR INVESTIGATION
540	REFERRED FOR INVESTIGATION
6	PENDING

Conviction/Arrest Notification Complaints		
70	RECEIVED	
69	CLOSED/REFERRED FOR INVESTIGATION	
2	PENDING	

### Inspections NOT APPLICABLE TO THIS PROGRAM

Investigations	
595	OPENED
672	CLOSED
131	PENDING

Number of	Number of Days to Complete Intake and Investigations		
485	UP TO 90 DAYS		
53	91 TO 180 DAYS		
42	181 DAYS TO 1 YEAR		
39	1 TO 2 YEARS		
8	2 TO 3 YEARS		
0	OVER 3 YEARS		
90	AVERAGE NUMBER OF DAYS TO COMPLETE INTAKE AND INVESTIGATIONS		

Citations and Fines	
18	ISSUED
18	ISSUED WITH A FINE
1	WITHDRAWN
0	DISMISSED
276	AVERAGE NUMBER OF DAYS TO ISSUE A CITATION AND FINE

Total Amount of Fines	
\$31,500	ASSESSED
\$4,250	REDUCED
\$6,575	COLLECTED

Criminal/Civil Actions		
8	REFERRALS FOR CRIMINAL/CIVIL ACTION	
0	O CRIMINAL ACTIONS FILED	
0	CIVIL ACTIONS FILED	

Office of the Attorney General/Disciplinary Actions				
31	31 CASES OPENED/INITIATED			
28	CASES CLOSED			
40	CASES PENDING			

Number of Days to Complete AG Cases				
2	1 YEAR			
8	1 TO 2 YEARS			
11	TO 3 YEARS			
7	3 TO 4 YEARS			
0	O OVER 4 YEARS			
904 AVERAGE NUMBER OF DAYS TO IMPOSE DISCIPLINE				

Formal Actions Filed/Withdrawn/Dismissed		
4	STATEMENTS OF ISSUES FILED	
27	ACCUSATIONS FILED	
3	RESTRAINING/RESTRICTION/SUSPENSION ORDERS GRANTED	
1	STATEMENTS OF ISSUES WITHDRAWN/DISMISSED	
1	ACCUSATIONS WITHDRAWN/DISMISSED	

Administrative Outcomes/Final Orders			
5	LICENSE APPLICATIONS DENIED		
4	REVOCATION		
11	SURRENDER OF LICENSE		
0	PROBATION WITH SUSPENSION		
0	SUSPENSION ONLY		
11	PROBATION ONLY		
2	PUBLIC REPRIMAND		
1	OTHER DECISIONS		

## Petitions to Revoke Probation Filed/Petitions and Accusations to Revoke Probation Filed 3 TOTAL NUMBER FILED

#### Subsequent Disciplinary—Administrative Outcomes/ Final Orders

#### NOT APPLICABLE TO THIS PROGRAM

Petition for Modification or Termination of Probation			
1	GRANTED		
0	DENIED		
1	TOTAL		

Petition for Reinstatement of Revoked License/ Registration/Certification		
0	GRANTED	
1	DENIED	
1	TOTAL	

Cost Recovery to DCA	
\$248,890	ORDERED
\$77,255	COLLECTED

Consumer Restitution to Consumers/Refunds/Savings				
\$0	RESTITUTION ORDERED			
\$0	MOUNT REFUNDED			
\$0	REWORK AT NO CHARGE			
\$0	ADJUSTMENTS IN MONEY OWED/PRODUCT RETURNED/EXCHANGED			
\$0	TOTAL SAVINGS ACHIEVED FOR CONSUMERS			

BOARD OF REGISTERED NURSING

# Registered Nursing

Licenses and regulates registered nurses and evaluates them for certification in nursing specialties.

STAFF:

128.8 civil service; 1 exempt

LICENSES AND CERTIFICATES:

489,923

**BOARD MEMBERSHIP:** 

5 licensees; 4 public representatives

STRATEGIC PLAN ADOPTED:

2006

www.rn.ca.gov



#### **MAJOR ACCOMPLISHMENTS**

- Completed and made available the 2010-11 Annual School Report for both pre- and post-licensure nursing education programs, Data Summary and Historical Trend Analysis, Regional Reports, and Interactive Database.
- Completed and made available The Diversity of California's Registered Nursing Workforce report. This study is the first study of RN diversity in California conducted by the BRN. This analysis focuses on trends in the diversity of California RNs, statewide and by region, and compares this diversity to that of the population of California as a whole.
- Completed and made available the Forecasts of the Registered Nurse Workforce in California (2011) report. This report provides the most current RN supply and demand projections in California.
- Completed and made available the 2010 Survey of Nurse Practitioners and Certified Nurse Midwives report. This is the first significant study of Advanced Practice Registered Nursing conducted by the BRN and includes information such as demographics, education, employment, earnings, future plans, job satisfaction, and issues specific to Nurse Practitioner (NP) and Certified Nurse Midwife (CNM) practice.
- Completed and made available the 2010 Survey of Clinical Nurse Specialists report. This study provides a look at the current California workforce for Clinical Nurse Specialists (CNS) and collects information similar to that collected for NPs and CNMs.
- Joined with the California Institute for Nursing and Health Care, the
  University of California at Los Angeles, the Association of California
  Nurse Leaders, and the California Student Nurses Association to conduct
  the second online survey of recent RN graduates, targeting RNs who
  graduated between April 1, 2010, and August 30, 2011.
- Moved to the DCA headquarters in August 2011. This allowed all BRN headquarters staff to be in the same location and provides easier access for consumers, licensees, and applicants.
- Welcomed five new Board members who were appointed in May 2012 and participated in their first Board meeting in June 2012.

#### **MAJOR NEW LEGISLATION OR REGULATIONS**

Senate Bill 98, Committee on Budget and Fiscal Review (Chapter 4, Statutes of 2012) re-established the Board of Registered Nursing and extended its sunset date to January 1, 2016.

Initial Licenses/Certificates/Permits			
TYPF	APPS RECEIVED	ISSUFD	RENEWED
REGISTERED NURSE LICENSE	37,397	22,679	183,432
CLINICAL NURSE SPECIALIST CERTIFICATE	252	198	1,512
NURSE ANESTHETIST CERTIFICATE	185	161	988
NURSE MIDWIFE CERTIFICATE	76	58	577
NURSE MIDWIFE FURNISHING CERTIFICATE	37	37	363
NURSE PRACTITIONER CERTIFICATE	1,282	1,152	N/A
NURSE PRACTITIONER FURNISHING	903	587	5,563
PSYCHIATRIC MENTAL HEALTH CERTIFICATE	2	2	N/A
PUBLIC HEALTH NURSE CERTIFICATE	3,221	2,853	N/A
CONTINUING EDUCATION PROVIDER	282	214	1,399
SCHOOL/PROGRAM APPROVALS	N/A	0	16
TEMPORARY LICENSE	5,712	2,063	N/A
INTERIM PERMIT	4,751	3,983	N/A

Licensing Population by Type			
ТҮРЕ	CERTIFICATES/ PERMITS	LICENSES/ REGISTRATIONS	APPROVALS
REGISTERED NURSE LICENSE	N/A	394,533	N/A
CLINICAL NURSE SPECIALIST CERTIFICATE	3,268	N/A	N/A
NURSE ANESTHETIST CERTIFICATE	2,154	N/A	N/A
NURSE MIDWIFE CERTIFICATE	1,254	N/A	N/A
NURSE MIDWIFE FURNISHING CERTIFICATE	791	N/A	N/A
NURSE PRACTITIONER CERTIFICATE	17,493	N/A	N/A
NURSE PRACTITIONER FURNISHING	12,241	N/A	N/A
PSYCHIATRIC MENTAL HEALTH CERTIFICATE	375	N/A	N/A
PUBLIC HEALTH NURSE CERTIFICATE	54,346	N/A	N/A
CONTINUING EDUCATION PROVIDER	3,468	N/A	N/A
SCHOOL/PROGRAM APPROVALS	N/A	N/A	144

Renewal and Continuing Education				
ТҮРЕ	FREQUENCY OF RENEWAL	NUMBER CE HOURS REQUIRED EACH CYCLE		
RN LICENSES	EVERY 2 YEARS	30		
CLINICAL NURSE SPECIALIST CERTIFICATE	EVERY 2 YEARS	0		
NURSE ANESTHETIST CERTIFICATE	EVERY 2 YEARS	0		
NURSE MIDWIFE CERTIFICATE	EVERY 2 YEARS	0		
NURSE MIDWIFE FURNISHING CERTIFICATE	EVERY 2 YEARS	0		
NURSE PRACTITIONER CERTIFICATE	N/A	0		
NURSE PRACTITIONER FURNISHING	EVERY 2 YEARS	0		
PSYCHIATRIC MENTAL HEALTH CERTIFICATE	N/A	0		
PUBLIC HEALTH NURSE CERTIFICATE	N/A	0		
CONTINUING EDUCATION PROVIDER	EVERY 2 YEARS	0		
SCHOOL/PROGRAM APPROVALS	EVERY 8 YEARS	0		

Exams		
PASS	FAIL	TOTAL
12,998	10,463	23,461

#### **Summary of Enforcement Activity**

Consumer Complaints-Intake	
2,735	RECEIVED
605	CLOSED WITHOUT REFERRAL FOR INVESTIGATION
2,273	REFERRED FOR INVESTIGATION
97	PENDING

Conviction/Arrest Notification Complaints	
5,109	RECEIVED
5,204	CLOSED/REFERRED FOR INVESTIGATION
49	PENDING

### Inspections NOT APPLICABLE TO THIS PROGRAM

Investigations	
8,195	OPENED
6,600	CLOSED
4,160	PENDING

Number of I	Number of Days to Complete Intake and Investigations	
4,081	UP TO 90 DAYS	
698	91 TO 180 DAYS	
876	181 DAYS TO 1 YEAR	
708	1 TO 2 YEARS	
175	2 TO 3 YEARS	
62	OVER 3 YEARS	
152	AVERAGE NUMBER OF DAYS TO COMPLETE INTAKE AND INVESTIGATIONS	

Citations and Fines	
412	ISSUED
303	ISSUED WITH A FINE
39	WITHDRAWN
4	DISMISSED
380	AVERAGE NUMBER OF DAYS TO ISSUE A CITATION AND FINE

Total Amount of Fines	
\$241,725	ASSESSED
\$39,950	REDUCED
\$115,605	COLLECTED

Criminal/Civil Actions	
0	REFERRALS FOR CRIMINAL/CIVIL ACTION
9	CRIMINAL ACTIONS FILED
0	CIVIL ACTIONS FILED

Office of the Attorney General/Disciplinary Actions	
1,070	CASES OPENED/INITIATED
699	CASES CLOSED
1,448	CASES PENDING

Number of Days to Complete AG Cases	
166	1 YEAR
300	1 TO 2 YEARS
116	2 TO 3 YEARS
117	3 TO 4 YEARS
0	OVER 4 YEARS
692	AVERAGE NUMBER OF DAYS TO IMPOSE DISCIPLINE

Formal Actions Filed/Withdrawn/Dismissed	
132	STATEMENTS OF ISSUES FILED
589	ACCUSATIONS FILED
8	RESTRAINING/RESTRICTION/SUSPENSION ORDERS GRANTED
0	STATEMENTS OF ISSUES WITHDRAWN/DISMISSED
21	ACCUSATIONS WITHDRAWN/DISMISSED

Administrative Outcomes/Final Orders	
72	LICENSE APPLICATIONS DENIED
227	REVOCATION
128	SURRENDER OF LICENSE
1	PROBATION WITH SUSPENSION
2	SUSPENSION ONLY
268	PROBATION ONLY
79	PUBLIC REPRIMAND
3	OTHER DECISIONS

Petitions to Revoke Probation Filed/Petitions and Accusations to Revoke Probation Filed	
55 TOTAL NUMBER FILED	


Subsequent Disciplinary—Administrative Outcomes/ Final Orders	
18	REVOCATION
18	SURRENDER OF LICENSE
0	PROBATION WITH SUSPENSION
0	SUSPENSION ONLY
8	PROBATION ONLY
0	PUBLIC REPRIMAND
0	OTHER DECISIONS

Petition for Modification or Termination of Probation	
12	GRANTED
3	DENIED
15	TOTAL

Petition for Reinstatement of Revoked License/ Registration/Certification	
12	GRANTED
9	DENIED
21	TOTAL

Cost Recovery to DCA	
\$957,608	ORDERED
\$633,484	COLLECTED

Consumer Restitution to Consumers/Refunds/Savings		
\$0	RESTITUTION ORDERED	
\$0	AMOUNT REFUNDED	
\$0	REWORK AT NO CHARGE	
\$0	ADJUSTMENTS IN MONEY OWED/PRODUCT RETURNED/EXCHANGED	
\$0	TOTAL SAVINGS ACHIEVED FOR CONSUMERS	



RESPIRATORY CARE BOARD OF CALIFORNIA

# **Respiratory Care**

Licenses and regulates respiratory care practitioners.

#### STAFF:

17 civil service; 1 exempt

LICENSES:

20,390

**BOARD MEMBERSHIP:** 

4 licensees;, 1 physician; 4 public representatives

STRATEGIC PLAN ADOPTED:

May 2008

www.rcb.ca.gov



#### **MAJOR ACCOMPLISHMENTS**

- Approved the delegation of authority to the Executive Officer to prepare
  and file proposed default decisions, and to adopt stipulated settlements in
  which an action to revoke the license has been filed and the respondent
  agrees to surrender his or her license.
- Took a proactive role in consumer protection by increasing the frequency of testing for licensees on probation for a substance abuse issue.
- Implemented an interim solution to accept credit card payments for license renewal pending the launch of the BreEZe licensing database system.
- Re-engineered processes and eliminated the initial licensing fee to improve application processing times.
- Revised Disciplinary Guidelines to strengthen enforcement processes and enhance consumer protection.

#### **MAJOR NEW LEGISLATION OR REGULATIONS**

Promulgated regulatory language to:

- Incorporate the newly developed Uniform Standards regarding substance abusing healing arts licensees, consistent with the requirements of Senate Bill 1441, Ridley-Thomas (Chapter 548, Statutes of 2008).
- Authorize the issuance of a notice-to-cease-practice to any licensee placed on probation who has committed a major violation as identified in the Board's Disciplinary Guidelines.
- Recognize military education and experience as part of education waiver criteria.
- Streamline the citation-and-fine process.
- Clarify and add criteria substantially related to the practice of respiratory care.

Initial Licenses/Certificates/Permits			
TYPE	APPS RECEIVED	ISSUED	RENEWED
RESPIRATORY CARE PRACTITIONER	1,593	1,313	9,111

Licensing Population by Type			
ТҮРЕ	CERTIFICATES/ PERMITS	LICENSES/ REGISTRATIONS	APPROVALS
RESPIRATORY CARE PRACTITIONER	N/A	20,390	N/A

Renewal and Continuing Education		
ТҮРЕ	FREQUENCY OF RENEWAL	NUMBER CE HOURS REQUIRED EACH CYCLE
RESPIRATORY CARE PRACTITIONER	EVERY 2 YEARS	15

Exams		
PASS	FAIL	TOTAL
1,351	730	2,081

Consumer Complaints-Intake	
227	RECEIVED
11	CLOSED WITHOUT REFERRAL FOR INVESTIGATION
216	REFERRED FOR INVESTIGATION
0	PENDING

Conviction/Arrest Notification Complaints	
648	RECEIVED
648	CLOSED/REFERRED FOR INVESTIGATION
0	PENDING

Inspections	
NOT APPLICABLE TO THIS PROGRA	M

Investigations	
819	OPENED
819	CLOSED
242	PENDING

Number of Days to Complete Intake and Investigations	
558	UP TO 90 DAYS
135	91 TO 180 DAYS
78	181 DAYS TO 1 YEAR
41	1 TO 2 YEARS
6	2 TO 3 YEARS
0	OVER 3 YEARS
102	AVERAGE NUMBER OF DAYS TO COMPLETE INTAKE AND INVESTIGATIONS

Citations and Fines	
69	ISSUED
69	ISSUED WITH A FINE
0	WITHDRAWN
1	DISMISSED
153	AVERAGE NUMBER OF DAYS TO ISSUE A CITATION AND FINE

Total Amount of Fines	
\$25,925	ASSESSED
\$75,325	REDUCED
\$30,933	COLLECTED

Criminal/Civil Actions	
0	REFERRALS FOR CRIMINAL/CIVIL ACTION
0	CRIMINAL ACTIONS FILED
0	CIVIL ACTIONS FILED

Office of the Attorney General/Disciplinary Actions	
69	CASES OPENED/INITIATED
75	CASES CLOSED
58	CASES PENDING

Number of Days to Complete AG Cases	
23	1 YEAR
28	1 TO 2 YEARS
18	2 TO 3 YEARS
4	3 TO 4 YEARS
2	OVER 4 YEARS
625	AVERAGE NUMBER OF DAYS TO IMPOSE DISCIPLINE

Formal Actions Filed/Withdrawn/Dismissed	
13	STATEMENTS OF ISSUES FILED
51	ACCUSATIONS FILED
1	RESTRAINING/RESTRICTION/SUSPENSION ORDERS GRANTED
1	STATEMENTS OF ISSUES WITHDRAWN/DISMISSED
4	ACCUSATIONS WITHDRAWN/DISMISSED

Administrat	Administrative Outcomes/Final Orders	
4	LICENSE APPLICATIONS DENIED	
25	REVOCATION	
8	SURRENDER OF LICENSE	
1	PROBATION WITH SUSPENSION	
0	SUSPENSION ONLY	
35	PROBATION ONLY	
4	PUBLIC REPRIMAND	
2	OTHER DECISIONS	

Petitions to Revoke Probation Filed/Petitions and Accusations to Revoke Probation Filed	
10	TOTAL NUMBER FILED

Subsequent Disciplinary—Administrative Outcomes/ Final Orders	
5	REVOCATION
1	SURRENDER OF LICENSE
1	PROBATION WITH SUSPENSION
0	SUSPENSION ONLY
1	PROBATION ONLY
0	PUBLIC REPRIMAND
0	OTHER DECISIONS

Petition for Modification or Termination of Probation		
9	GRANTED	
1	DENIED	
10	TOTAL	

Petition for Reinstatement of Revoked License/ Registration/Certification	
4	GRANTED
0	DENIED
4	TOTAL

Cost Recovery to DCA		
\$259,648	<b>59,648</b> ORDERED	
\$117,939 COLLECTED		

Consumer Restitution to Consumers/Refunds/Savings		
\$0	RESTITUTION ORDERED	
\$0	AMOUNT REFUNDED	
\$0	REWORK AT NO CHARGE	
\$0	ADJUSTMENTS IN MONEY OWED/PRODUCT RETURNED/EXCHANGED	
\$0	TOTAL SAVINGS ACHIEVED FOR CONSUMERS	

BUREAU OF SECURITY AND INVESTIGATIVE SERVICES

# **Security & Investigative**

Licenses and regulates security guards, proprietary private security employers and officers, private investigators, alarm companies and employees, locksmith companies and locksmiths, private patrol operators, and repossession agencies and their employees. The Bureau also has jurisdiction over firearm and baton training facilities and their instructors.

STAFF:

53.5

LICENSES, CERTIFICATES, OR PERMITS:

350.751

**BOARD MEMBERSHIP:** 

11 professionals representing the seven industries regulated by the Bureau

STRATEGIC PLAN ADOPTED:

2012

www.bsis.ca.gov



#### MAJOR ACCOMPLISHMENTS

- Began issuing citations that require people who are unlicensed to appear in court. These citations cover all industries regulated by the Bureau.
- Began issuing finable administrative citations for unlicensed activity to unlicensed private investigators, locksmiths, and the private patrol industry.
- Established a Veterans Come First Program to expedite the processing of applications for licensure from military veterans.

#### **MAJOR NEW LEGISLATION OR REGULATIONS**

- Regulations authorizing the Bureau to issue finable administrative citations for unlicensed activity were adopted in December 2011.
   Additionally, this rulemaking will allow the Bureau to issue citations/fines to people advertising without a license and help curb unlicensed and unlawful activity.
- Senate Bill 944, Committee on Business, Professions and Economic Development (Chapter 432, Statutes of 2011) allows a person to work as a repossessor — qualified certificate holder or registrant pending receipt of the qualification certificate or registration card if he or she has been approved by the Bureau and carries a printout of the Bureau's approval from the Bureau's Web site and a valid picture identification.
- Assembly Bill 1821, Hall (Chapter 117, Statutes of 2012) authorizes
  a security guard or security patrol person to carry and use a firearm
  pending receipt of a permanent or replacement firearm qualification card
  as long as he or she carries a printout of the Bureau's approval from the
  Bureau's Web site and a valid picture identification.

Initial Licenses/Ce	ertificates/Peri	mits	
TYPE	APPS RECEIVED	ISSUED	RENEWED
ALARM COMPANY OPERATOR-BRANCH	93	73	61
ALARM COMPANY EMPLOYEE REGISTRATION	4,570	3,950	3,737
ALARM COMPANY OPERATOR	190	139	885
ALARM COMPANY QUALIFIED MANAGER	138	109	975
FIREARM PERMIT	17,000	12,871	11,260
SECURITY GUARD REGISTRATION	59,234	54,569	82,348
LOCKSMITH-BRANCH	5	4	31
LOCKSMITH COMPANY OPERATOR	283	245	1,177
LOCKSMITH EMPLOYEE REGISTRATION	497	437	821
PRIVATE INVESTIGATOR	659	466	4,746
PRIVATE INVESTIGATOR- BRANCH	30	28	51
PRIVATE PATROL OPERATOR-BRANCH	48	48	140
PRIVATE PATROL OPERATOR	396	327	1,094
PROPRIETARY PRIVATE SECURITY OFFICER	1,966	1,778	1,018
REPOSSESSION AGENCY	32	30	173
REPOSSESSION AGENCY EMPLOYEE	502	417	350
REPOSSESSION AGENCY- QUALIFIED MNGR	41	35	126
TRAINING FACILITY-BATON	32	28	73
TRAINING FACILITY- FIREARM	56	46	119
TRAINING INSTRUCTOR- BATON	46	37	105
TRAINING INSTRUCTOR - FIREARM	100	84	228
PROPRIETARY PRIVATE SECURITY EMPLOYER (PSE)	196	175	0

Licensing Populati	on by Type		
ТҮРЕ	CERTIFICATES/ PERMITS	LICENSES/ REGISTRATIONS	APPROVALS
ALARM COMPANY OPERATOR-BRANCH	N/A	216	N/A
ALARM COMPANY EMPLOYEE REGISTRATION	N/A	15,016	N/A
ALARM COMPANY OPERATOR	N/A	2,049	N/A
ALARM COMPANY QUALIFIED MANAGER	N/A	2,041	N/A
FIREARM PERMIT	N/A	47,407	N/A
SECURITY GUARD REGISTRATION	N/A	267,460	N/A
LOCKSMITH-BRANCH	N/A	79	N/A
LOCKSMITH COMPANY OPERATOR	N/A	2,877	N/A
LOCKSMITH EMPLOYEE REGISTRATION	N/A	2,729	N/A
PRIVATE INVESTIGATOR	N/A	10,017	N/A
PRIVATE INVESTIGATOR- BRANCH	N/A	144	N/A
PRIVATE PATROL OPERATOR-BRANCH	N/A	407	N/A
PRIVATE PATROL OPERATOR	N/A	2,617	N/A
PROPRIETARY PRIVATE SECURITY OFFICER	N/A	404	N/A
REPOSSESSION AGENCY	N/A	6,281	N/A
REPOSSESSION AGENCY EMPLOYEE	N/A	341	N/A
REPOSSESSION AGENCY- QUALIFIED MNGR	N/A	1,035	N/A
TRAINING FACILITY-BATON	N/A	369	N/A
TRAINING FACILITY- FIREARM	N/A	171	N/A
TRAINING INSTRUCTOR- BATON	N/A	301	N/A
TRAINING INSTRUCTOR - FIREARM	N/A	240	N/A
PROPRIETARY PRIVATE SECURITY EMPLOYER (PSE)	N/A	611	N/A

Renewal and Continuing Education		
ТҮРЕ	FREQUENCY OF RENEWAL	NUMBER CE HOURS REQUIRED EACH CYCLE
ALARM COMPANY OPERATOR-BRANCH	EVERY 2 YEARS	0
ALARM COMPANY EMPLOYEE REGISTRATION	EVERY 2 YEARS	0
ALARM COMPANY OPERATOR	EVERY 2 YEARS	0
ALARM COMPANY QUALIFIED MANAGER	EVERY 2 YEARS	0
FIREARM PERMIT	EVERY 2 YEARS	0
SECURITY GUARD REGISTRATION	EVERY 2 YEARS	16
LOCKSMITH-BRANCH	EVERY 2 YEARS	0
LOCKSMITH COMPANY OPERATOR	EVERY 2 YEARS	0
LOCKSMITH EMPLOYEE REGISTRATION	EVERY 2 YEARS	0
PRIVATE INVESTIGATOR	EVERY 2 YEARS	0
PRIVATE INVESTIGATOR- BRANCH	EVERY 2 YEARS	0
PRIVATE PATROL OPERATOR-BRANCH	EVERY 2 YEARS	0
PRIVATE PATROL OPERATOR	EVERY 2 YEARS	0
PROPRIETARY PRIVATE SECURITY OFFICER	EVERY 2 YEARS	4
REPOSSESSION AGENCY	EVERY 2 YEARS	0
REPOSSESSION AGENCY EMPLOYEE	EVERY 2 YEARS	0
REPOSSESSION AGENCY- QUALIFIED MNGR	EVERY 2 YEARS	0
TRAINING FACILITY-BATON	EVERY 2 YEARS	0
TRAINING FACILITY- FIREARM	EVERY 2 YEARS	0
TRAINING INSTRUCTOR- BATON	EVERY 2 YEARS	0
TRAINING INSTRUCTOR - FIREARM	EVERY 2 YEARS	0
PROPRIETARY PRIVATE SECURITY EMPLOYER (PSE)	EVERY 2 YEARS	0

Exams			
PASS	FAIL	TOTAL	
790 719 1,509			

Consumer Complaints-Intake		
<b>2,200</b> RECEIVED		
44	CLOSED WITHOUT REFERRAL FOR INVESTIGATION	
2,111	2,111 REFERRED FOR INVESTIGATION	
45	PENDING	

Conviction/Arrest Notification Complaints		
<b>20,360</b> RECEIVED		
18,237	18,237 CLOSED/REFERRED FOR INVESTIGATION	
2,123 PENDING		

Inspections		
234	INSPECTIONS CONDUCTED	
0	INSPECTION CITATIONS ISSUED	

Investigations	
20,348	OPENED
18,150	CLOSED
<b>2,198</b> PENDING	

Number of	Number of Days to Complete Intake and Investigations	
11,016	UP TO 90 DAYS	
4,198	91 TO 180 DAYS	
2,072	181 DAYS TO 1 YEAR	
819	1 TO 2 YEARS	
32	2 TO 3 YEARS	
13	OVER 3 YEARS	
103	AVERAGE NUMBER OF DAYS TO COMPLETE INTAKE AND INVESTIGATIONS	

Citations and Fines	
127	ISSUED
126	ISSUED WITH A FINE
3	WITHDRAWN
2	DISMISSED
117	AVERAGE NUMBER OF DAYS TO ISSUE A CITATION AND FINE

Total Amou	Total Amount of Fines	
\$187,827	ASSESSED	
\$26,175	REDUCED	
\$119,230	COLLECTED	

#### BUREAU OF SECURITY AND INVESTIGATIVE SERVICES

Criminal/Civil Actions	
0	REFERRALS FOR CRIMINAL/CIVIL ACTION
0	CRIMINAL ACTIONS FILED
0	CIVIL ACTIONS FILED

Office of the Attorney General/Disciplinary Actions	
272	CASES OPENED/INITIATED
1,081	CASES CLOSED
302	CASES PENDING

Number of Days to Complete AG Cases	
475	1 YEAR
497	1 TO 2 YEARS
89	2 TO 3 YEARS
20	3 TO 4 YEARS
0	OVER 4 YEARS
397	AVERAGE NUMBER OF DAYS TO IMPOSE DISCIPLINE

Formal Actions Filed/Withdrawn/Dismissed	
153	STATEMENTS OF ISSUES FILED
593	ACCUSATIONS FILED
11	RESTRAINING/RESTRICTION/SUSPENSION ORDERS GRANTED
50	STATEMENTS OF ISSUES WITHDRAWN/DISMISSED
63	ACCUSATIONS WITHDRAWN/DISMISSED

Administrative Outcomes/Final Orders	
43	LICENSE APPLICATIONS DENIED
956	REVOCATION
1	SURRENDER OF LICENSE
1	PROBATION WITH SUSPENSION
9	SUSPENSION ONLY
36	PROBATION ONLY
0	PUBLIC REPRIMAND
35	OTHER DECISIONS

Petitions to Revoke Probation Filed/Petitions and Accusations to Revoke Probation Filed	
21	TOTAL NUMBER FILED

Subsequent Disciplinary—Administrative Outcomes/ Final Orders	
14	REVOCATION
0	SURRENDER OF LICENSE
0	PROBATION WITH SUSPENSION
0	SUSPENSION ONLY
0	PROBATION ONLY
0	PUBLIC REPRIMAND
0	OTHER DECISIONS

Petition for Modification or Termination of Probation	
0	GRANTED
0	DENIED
0	TOTAL

Petition for Reinstatement of Revoked License/ Registration/Certification	
0	GRANTED
0	DENIED
0	TOTAL

Cost Recovery to DCA	
\$122,527	ORDERED
\$35,905	COLLECTED

Consumer F	Consumer Restitution to Consumers/Refunds/Savings		
\$10,000	RESTITUTION ORDERED		
\$15,009	AMOUNT REFUNDED		
\$554	REWORK AT NO CHARGE		
\$61,242	ADJUSTMENTS IN MONEY OWED/PRODUCT RETURNED/EXCHANGED		
\$86,805	TOTAL SAVINGS ACHIEVED FOR CONSUMERS		





SPEECH-LANGUAGE PATHOLOGY AND AUDIOLOGY AND HEARING AID DISPENSERS BOARD.

# Speech & Hearing

Licenses and regulates speech-language pathologists and assistants, audiologists, and hearing aid dispensers.

STAFF:

9 civil service; 1 exempt

LICENSES:

17,759

**BOARD MEMBERSHIP:** 

6 licensees, 3 public representatives, which includes 1 physician

STRATEGIC PLAN ADOPTED:

**July 2012** 

www.speechandhearing.ca.gov



- Updated forms and applications, practice documents, and policy information to post online for the merging of the speech-language pathology and audiology and hearing aid dispensers Web site.
- Completed the Occupational Analysis and Examination Validation Study for the Hearing Aid Dispensers' Written and Practical Examination. The study is designed to evaluate the hearing aid dispenser's licensing examinations to determine whether the content of the examinations is relevant.
- Reviewed and established new enforcement performance measures to improve case processing timelines and communication to the public regarding enforcement procedures and outcomes.

#### **MAJOR NEW LEGISLATION OR REGULATIONS**

Senate Bill 933, Runner (Chapter 449, Statutes of 2011) consolidates all relevant provisions regarding speech-language pathology and audiology and hearing aid dispensing under Business and Professions Code Chapter 5.3 (Sections 2530 et seq.). The bill provided technical clean-up regarding the governance structure and oversight of the SLPAHADB. SB 933 also consolidated the funding source of the professions providing greater flexibility of resources to fund the enforcement, licensing, and examination activities of the SLPAHADB.



Initial Licenses/Certificates/Permits			
TYPF	APPS RECEIVED	ISSUFD	RENEWED
BRANCH	192	192	495
HEARING AID DISPENSER	91	91	901
TEMPORARY/TRAINEE	97	94	N/A
TEMPORARY	6	6	N/A
SP - SPEECH LANGUAGE PATHOLOGIST	431	911	5,685
AU - AUDIOLOGIST	33	55	407
SPA - SPEECH-LANGUAGE PATHOLOGY ASSISTANT	422	346	531
AIDES	49	N/A	N/A
RPE - TEMPORARY REQUIRED PROFESSIONAL EXPERIENCE LICENSES	803	667	N/A
SPT - SPEECH TEMPORARY LICENSE	0	0	N/A
AUT - AUDIOLOGY TEMPORARY LICENSE	1	1	N/A
PDP - PROFESSIONAL DEVELOPMENT PROVIDER	17	16	0
SPEECH-LANGUAGE PATHOLOGY ASSISTANT PROGRAM	1	0	N/A
DAU - DISPENSING AUDIOLOGIST	N/A	20	526

Licensing Populati	on by Type		
ТҮРЕ	CERTIFICATES/ PERMITS	LICENSES/ REGISTRATIONS	APPROVALS
BRANCH	N/A	627	N/A
HEARING AID DISPENSER	N/A	940	N/A
TEMPORARY/TRAINEE	N/A	97	N/A
TEMPORARY	N/A	6	N/A
SP - SPEECH LANGUAGE PATHOLOGIST	N/A	12,020	N/A
AU - AUDIOLOGIST	N/A	595	N/A
SPA - SPEECH-LANGUAGE PATHOLOGY ASSISTANT	N/A	1,529	N/A
AIDES	N/A	181	N/A
RPE - TEMPORARY REQUIRED PROFESSIONAL EXPERIENCE LICENSES	N/A	665	N/A
SPT - SPEECH TEMPORARY LICENSE	N/A	0	N/A
AUT - AUDIOLOGY TEMPORARY LICENSE	N/A	1	N/A
PDP - PROFESSIONAL DEVELOPMENT PROVIDER	N/A	161	N/A
SPEECH-LANGUAGE PATHOLOGY ASSISTANT PROGRAM	N/A	N/A	7
DAU - DISPENSING AUDIOLOGIST	N/A	930	N/A

Renewal and Cont	inuing Education	
ТҮРЕ	FREQUENCY OF RENEWAL	NUMBER CE HOURS REQUIRED EACH CYCLE
BRANCH	EVERY 2 YEARS	N/A
HEARING AID DISPENSER	EVERY YEAR	9
TEMPORARY/TRAINEE	NONE	N/A
TEMPORARY	NONE	N/A
SPEECH LANGUAGE PATHOLOGIST	EVERY 2 YEARS	24
AUDIOLOGIST	EVERY 2 YEARS	24
SPEECH-LANGUAGE PATHOLOGY ASSISTANT	EVERY 2 YEARS	12
AIDES	N/A	N/A
TEMPORARY REQUIRED PROFESSIONAL EXPERIENCE LICENSES	VARIES	N/A
SPEECH TEMPORARY LICENSE	ONCE FOR 6 MONTHS	N/A
AUDIOLOGY TEMPORARY LICENSE	ONCE FOR 6 MONTHS	N/A
PROFESSIONAL DEVELOPMENT PROVIDER	EVERY 2 YEARS	N/A
SPEECH-LANGUAGE PATHOLOGY ASSISTANT PROGRAM	N/A	N/A
DAU - DISPENSING AUDIOLOGIST	EVERY YEAR	12

Exams	
	NOT APPLICABLE TO THIS PROGRAM

<sup>\*</sup> SEE SECTION 139 REPORT, PAGE 152

Consumer Complaints-Intake	
196	RECEIVED
1	CLOSED WITHOUT REFERRAL FOR INVESTIGATION
196	REFERRED FOR INVESTIGATION
0	PENDING

Conviction/Arrest Notification Complaints	
24	RECEIVED
24	CLOSED/REFERRED FOR INVESTIGATION
0	PENDING

Inspections	
	NOT APPLICABLE TO THIS PROGRAM

Investigations	
196	OPENED
184	CLOSED
179	PENDING

Number of I	Number of Days to Complete Intake and Investigations		
22	UP TO 90 DAYS		
15	91 TO 180 DAYS		
25	181 DAYS TO 1 YEAR		
32	1 TO 2 YEARS		
8	2 TO 3 YEARS		
0	OVER 3 YEARS		
301	AVERAGE NUMBER OF DAYS TO COMPLETE INTAKE AND INVESTIGATIONS		

Citations and Fines	
16	ISSUED
16	ISSUED WITH A FINE
0	WITHDRAWN
0	DISMISSED
209	AVERAGE NUMBER OF DAYS TO ISSUE A CITATION AND FINE

Total Amount of Fines	
\$23,450	ASSESSED
\$0	REDUCED
\$8,350	COLLECTED

Criminal/Civil Actions	
0	REFERRALS FOR CRIMINAL/CIVIL ACTION
0	CRIMINAL ACTIONS FILED
0	CIVIL ACTIONS FILED

Office of the Attorney General/Disciplinary Actions	
18	CASES OPENED/INITIATED
14	CASES CLOSED
25	CASES PENDING

Number of Days to Complete AG Cases	
0	1 YEAR
0	1 TO 2 YEARS
2	2 TO 3 YEARS
6	3 TO 4 YEARS
1	OVER 4 YEARS
1,348	AVERAGE NUMBER OF DAYS TO IMPOSE DISCIPLINE

Formal Actions Filed/Withdrawn/Dismissed	
3	STATEMENTS OF ISSUES FILED
11	ACCUSATIONS FILED
0	RESTRAINING/RESTRICTION/SUSPENSION ORDERS GRANTED
0	STATEMENTS OF ISSUES WITHDRAWN/DISMISSED
1	ACCUSATIONS WITHDRAWN/DISMISSED

Administrative Outcomes/Final Orders	
2	LICENSE APPLICATIONS DENIED
1	REVOCATION
2	SURRENDER OF LICENSE
0	PROBATION WITH SUSPENSION
0	SUSPENSION ONLY
7	PROBATION ONLY .
0	PUBLIC REPRIMAND
45	OTHER DECISIONS

Petition for Modification or Termination of Probation	
0	GRANTED
0	DENIED
0	TOTAL

Petition for Reinstatement of Revoked License/ Registration/Certification	
0	GRANTED
0	DENIED
0	TOTAL

Cost Recovery to DCA	
\$48,303	ORDERED
\$5,628	COLLECTED

Consumer Restitution to Consumers/Refunds/Savings	
\$88,891	RESTITUTION ORDERED
\$27,044	AMOUNT REFUNDED
\$0	REWORK AT NO CHARGE
\$4,500	ADJUSTMENTS IN MONEY OWED/PRODUCT RETURNED/EXCHANGED
\$31,544	TOTAL SAVINGS ACHIEVED FOR CONSUMERS

#### TELEPHONE MEDICAL ADVICE SERVICES BUREAU

## **TMAS**

Registers businesses that provide telephone medical advice to California residents.

STAFF:

1 civil service

**REGISTRATIONS:** 

55

**BOARD MEMBERSHIP:** 

None

STRATEGIC PLAN ADOPTED:

**July 2009** 

www.dca.ca.gov/tmas



#### **MAJOR ACCOMPLISHMENTS**

Sent letters to various medical call centers throughout the United States to inform them that they may be conducting unlicensed activity and that they fall under the jurisdiction of the Telephone Medical Advice Services Bureau.

#### **MAJOR NEW LEGISLATION OR REGULATIONS**

None

### **Summary of Licensing Activity**

Initial Licenses/Certificates/Permits			
TYPE	APPS RECEIVED	ISSUED	RENEWED
TMAS REGISTRANT	7	7	20

Licensing Population by Type			
ТҮРЕ	CERTIFICATES/ PERMITS	LICENSES/ REGISTRATIONS	APPROVALS
TMAS REGISTRANT	N/A	55	N/A

Renewal and Continuing Education			
ТҮРЕ	FREQUENCY OF RENEWAL	NUMBER CE HOURS REQUIRED EACH CYCLE	
TMAS REGISTRANT	EVERY 2 YEARS	0	

Exams	
	NOT APPLICABLE TO THIS PROGRAM

# **Summary of Enforcement Activity**

Consumer Complaints-Intake	
22	RECEIVED
22	CLOSED WITHOUT REFERRAL FOR INVESTIGATION
0	REFERRED FOR INVESTIGATION
0	PENDING

Conviction/Arrest Notification Complaints		
0	RECEIVED	
0	CLOSED/REFERRED FOR INVESTIGATION	
0	PENDING	

Inspections	
N	IOT APPLICABLE TO THIS PROGRAM

Investigations	
0	OPENED
0	CLOSED
0	PENDING

# **Summary of Enforcement Activity**

Number of Days to Complete Intake and Investigations		
22	UP TO 90 DAYS	
0	91 TO 180 DAYS	
0	181 DAYS TO 1 YEAR	
0	1 TO 2 YEARS	
0	2 TO 3 YEARS	
0	OVER 3 YEARS	
10	AVERAGE NUMBER OF DAYS TO COMPLETE INTAKE AND INVESTIGATIONS	

Citations and Fines		
0	ISSUED	
0	ISSUED WITH A FINE	
0	WITHDRAWN	
0	DISMISSED	
0	AVERAGE NUMBER OF DAYS TO ISSUE A CITATION AND FINE	

Total Amount of Fines	
\$0	ASSESSED
\$0	REDUCED
\$0	COLLECTED

Criminal/Civil Actions	
0	REFERRALS FOR CRIMINAL/CIVIL ACTION
0	CRIMINAL ACTIONS FILED
0	CIVIL ACTIONS FILED

Office of the Attorney General/Disciplinary Actions		
0	CASES OPENED/INITIATED	
0	CASES CLOSED	
0	CASES PENDING	

Number of Days to Complete AG Cases		
0	1 YEAR	
0	1 TO 2 YEARS	
0	2 TO 3 YEARS	
0	3 TO 4 YEARS	
0	OVER 4 YEARS	
0	AVERAGE NUMBER OF DAYS TO IMPOSE DISCIPLINE	

# **Summary of Enforcement Activity**

Formal Actions Filed/Withdrawn/Dismissed		
0	STATEMENTS OF ISSUES FILED	
0	ACCUSATIONS FILED	
0	RESTRAINING/RESTRICTION/SUSPENSION ORDERS GRANTED	
0	STATEMENTS OF ISSUES WITHDRAWN/DISMISSED	
0	ACCUSATIONS WITHDRAWN/DISMISSED	

Administrative Outcomes/Final Orders		
0	LICENSE APPLICATIONS DENIED	
0	REVOCATION	
0	SURRENDER OF LICENSE	
0	PROBATION WITH SUSPENSION	
0	SUSPENSION ONLY	
0	PROBATION ONLY	
0	PUBLIC REPRIMAND	
0	OTHER DECISIONS	

Petitions to Revoke Probation Filed/Petitions and Accusations to Revoke Probation Filed		
0	TOTAL NUMBER FILED	

Subsequent Disciplinary—Administrative Outcomes/ Final Orders		
0	REVOCATION	
0	SURRENDER OF LICENSE	
0	PROBATION WITH SUSPENSION	
0	SUSPENSION ONLY	
0	PROBATION ONLY	
0	PUBLIC REPRIMAND	
0	OTHER DECISIONS	

Petition for Modification or Termination of Probation		
0	GRANTED	
0	DENIED	
0	TOTAL	

Petition for Reinstatement of Revoked License/ Registration/Certification		
0	GRANTED	
0	DENIED	
0	TOTAL	

Cost Recovery to DCA		
\$0	ORDERED	
\$0	COLLECTED	

Consumer Restitution to Consumers/Refunds/Savings		
\$0	RESTITUTION ORDERED	
\$0	AMOUNT REFUNDED	
\$0	REWORK AT NO CHARGE	
\$0	ADJUSTMENTS IN MONEY OWED/PRODUCT RETURNED/EXCHANGED	
\$0	TOTAL SAVINGS ACHIEVED FOR CONSUMERS	

VETERINARY MEDICAL BOARD

# **Veterinary Medicine**

Licenses and regulates veterinarians, registered veterinary technicians, and veterinary premises.

STAFF:

12.2 civil service; 1 exempt

LICENSES:

27,088

**BOARD MEMBERSHIP:** 

4 veterinarians, 1 registered veterinary technician, 3 public representatives

STRATEGIC PLAN ADOPTED:

January 2012

www.vmb.ca.gov



#### **MAJOR ACCOMPLISHMENTS**

- Initiated a practice analysis for the State licensing exam for veterinarians.
- Adopted regulations to update the standards for all approved Registered Veterinary Technician (RVT) schools in California and scheduled a public hearing on the language for January 2013.
- Obtained a contract for and initiated a succession planning project for the critical top positions at the Board.
- Conducted workshops to develop RVT law exam in anticipating of transitioning to the Veterinary Technician National Exam.
- Worked with the Ventura County District Attorney to obtain a conviction in an unlicensed anesthesia-free animal dental activity case.

#### MAJOR NEW LEGISLATION OR REGULATIONS

- Assembly Bill 610, Solorio (Chapter 9, Statutes of 2012) extended the deadline for completing the first phase of the Board's spay/neuter fund-raising license plate project—selling 7,500 license plates before the project can actually start.
- California Code of Regulations, Section 2030 and 2037. Updated and adopted regulations governing minimum standards of practice and defining dental operation.
- California Code of Regulations—Updated and adopted regulations outlining the parameters of the Board's disciplinary guidelines.

# **Summary of Licensing Activity**

Initial Licenses/Certificates/Permits			
TYPE	APPS RECEIVED	ISSUED	RENEWED
VETERINARIAN	584	501	5,386
VETERINARY TECHNICIAN	414	414	2,786
HOSPITAL	312	193	3,044
INTERNSHIP	N/A	N/A	N/A
RECIPROCITY	N/A	N/A	N/A

Licensing Population by Type			
ТҮРЕ	CERTIFICATES/ PERMITS	LICENSES/ REGISTRATIONS	APPROVALS
VETERINARIAN	N/A	15,118	N/A
VETERINARY TECHNICIAN	N/A	8,585	N/A
HOSPITAL	N/A	3,331	N/A
INTERNSHIP	N/A	34	N/A
RECIPROCITY	N/A	20	N/A

Renewal and Continuing Education		
ТҮРЕ	FREQUENCY OF RENEWAL	NUMBER CE HOURS REQUIRED EACH CYCLE
VETERINARIAN	EVERY 2 YEARS	36
VETERINARY TECHNICIAN	EVERY 2 YEARS	20
HOSPITAL	EVERY YEAR	N/A
INTERNSHIP	NONE	0
RECIPROCITY	NONE	0

Exam			
EXAM TITLE	PASS	FAIL	TOTAL
CALIFORNIA STATE BOARD EXAM	488	41	529
REGISTERED VETERINARY TECHNICIAN EXAM	445	132	577
TOTAL	933	173	1,106

# **Summary of Enforcement Activity**

Consumer Complaints-Intake	
774	RECEIVED
10	CLOSED WITHOUT REFERRAL FOR INVESTIGATION
669	REFERRED FOR INVESTIGATION
33	PENDING

Conviction/Arrest Notification Complaints	
48	RECEIVED
48	CLOSED/REFERRED FOR INVESTIGATION
0	PENDING

Inspections	
218	INSPECTIONS CONDUCTED
8	INSPECTION CITATIONS ISSUED

Investigations	
692	OPENED
665	CLOSED
702	PENDING

Number of I	Number of Days to Complete Intake and Investigations	
33	UP TO 90 DAYS	
24	91 TO 180 DAYS	
18	181 DAYS TO 1 YEAR	
2	1 TO 2 YEARS	
0	2 TO 3 YEARS	
0	OVER 3 YEARS	
27	AVERAGE NUMBER OF DAYS TO COMPLETE INTAKE AND INVESTIGATIONS	

Citations and Fines	
53	ISSUED
53	ISSUED WITH A FINE
1	WITHDRAWN
0	DISMISSED
509	AVERAGE NUMBER OF DAYS TO ISSUE A CITATION AND FINE

# **Summary of Enforcement Activity**

Total Amount of Fines	
\$25,750	ASSESSED
\$0	REDUCED
\$19,750	COLLECTED

Criminal/Civil Actions	
10	REFERRALS FOR CRIMINAL/CIVIL ACTION
10	CRIMINAL ACTIONS FILED
0	CIVIL ACTIONS FILED

Office of the Attorney General/Disciplinary Actions	
55	CASES OPENED/INITIATED
10	CASES CLOSED
72	CASES PENDING

Number of I	Number of Days to Complete AG Cases	
2	1 YEAR	
3	1 TO 2 YEARS	
0	2 TO 3 YEARS	
1	3 TO 4 YEARS	
1	OVER 4 YEARS	
937	AVERAGE NUMBER OF DAYS TO IMPOSE DISCIPLINE	

Formal Actions Filed/Withdrawn/Dismissed		
7	STATEMENTS OF ISSUES FILED	
26	ACCUSATIONS FILED	
0	RESTRAINING/RESTRICTION/SUSPENSION ORDERS GRANTED	
0	STATEMENTS OF ISSUES WITHDRAWN/DISMISSED	
1	ACCUSATIONS WITHDRAWN/DISMISSED	

Administrative Outcomes/Final Orders		
8	LICENSE APPLICATIONS DENIED	
9	REVOCATION	
3	SURRENDER OF LICENSE	
3	PROBATION WITH SUSPENSION	
0	SUSPENSION ONLY	
10	PROBATION ONLY	
0	PUBLIC REPRIMAND	
5	OTHER DECISIONS	

Petition for Modification or Termination of Probation		
0	GRANTED	
0	DENIED	
0	TOTAL	

Petition for Reinstatement of Revoked License/ Registration/Certification		
0	GRANTED	
0	<b>O</b> DENIED	
0	TOTAL	

Cost Recovery to DCA		
\$142,813	2,813 ORDERED	
\$79,394	COLLECTED	

Consumer Restitution to Consumers/Refunds/Savings		
\$0	RESTITUTION ORDERED	
\$0	AMOUNT REFUNDED	
\$0	REWORK AT NO CHARGE	
\$0	ADJUSTMENTS IN MONEY OWED/PRODUCT RETURNED/EXCHANGED	
\$0	TOTAL SAVINGS ACHIEVED FOR CONSUMERS	

#### BOARD OF VOCATIONAL NURSING AND PSYCHIATRIC TECHNICIANS

# LVN & PT

Licenses and regulates licensed vocational nurses (LVNs) and psychiatric technicians (PTs).

STAFF:

67 civil service; 1 exempt

LICENSES, CERTIFICATES, AND PERMITS:

146,642

**BOARD MEMBERSHIP:** 

5 licensees; 6 public representatives

STRATEGIC PLAN ADOPTED:

May 2012

www.bvnpt.ca.gov

#### **MAJOR ACCOMPLISHMENTS**

- Established a new Investigations Unit within the Enforcement Division as a result of the Consumer Protection Enforcement Initiative (CPEI) to help reduce the length of time needed to complete investigations.
- Implemented online license renewal for LVNs and PTs, which saves time and resources.
- Continued to distribute customer service surveys at all public meetings and at the public counter in the Board's Sacramento office. The surveys provide valuable feedback regarding the Board's effectiveness
- Continued Director Forums in both Northern and Southern California.
  These forums provide the program directors and faculty of VN and PT
  programs with information regarding current education and practice
  including pending or approved legislation and regulations, updates on
  licensure examination requirements, and new techniques and strategies
  to improve student achievement and pass rates.

#### **MAJOR NEW LEGISLATION OR REGULATIONS**

- New regulations implementing CPEI expand the Board's ability to investigate and act on cases promptly and will help reduce the time required to complete cases.
- Business and Professions Code section 315 establishes a Substance
  Abuse Coordinating Committee to develop uniform standards for
  substance-abusing healing arts licensees. The Board approved
  proposed regulations to implement the Uniform Standards and revise its
  Disciplinary Guidelines.
- Senate Bill 539, Price (Chapter 338, Statutes of 2011) expands reporting requirements for employers of LVNs and PTs and extends reporting requirements to employment agencies and nursing registries. The Board approved proposed regulations to implement these new requirements.
- Assembly Bill 2699, Bass (Chapter 270, Statutes of 2010) authorizes
  the Board to allow a healthcare practitioner licensed in another state, but
  not in California, to participate in free healthcare events in California for
  uninsured or under insured individuals. The Board approved regulations to
  implement this new law.

#### **Summary of Licensing Activity**

Initial Licenses/Certificates/Permits			
TYPE	APPS RECEIVED	ISSUED	RENEWED
VOCATIONAL NURSE (VN)	16,413	7,669	39,404
PSYCHIATRIC TECHNICIANS (PT)	879	514	4,657

Licnesing Population by Type			
ТҮРЕ	CERTIFICATES/ PERMITS	LICENSES/ REGISTRATIONS	APPROVALS
VOCATIONAL NURSE (VN)	N/A	126,813	N/A
PSYCHIATRIC TECHNICIANS (PT)	N/A	13,687	N/A
VN NON-RENEWABLE INTERIM PERMITS	0	N/A	N/A
VN INTRAVENOUS THERAPY (IV)	1,119	N/A	N/A
VN BLOOD WITHDRAWAL (BW)	684	N/A	N/A
VN IV AND BW	4,299	N/A	N/A
PT BW	40	N/A	N/A

Renewal and Continuing Education			
ТҮРЕ	FREQUENCY OF RENEWAL	NUMBER CE HOURS REQUIRED EACH CYCLE	
VN LICENSE	EVERY 2 YEARS	30	
PT LICENSE	EVERY 2 YEARS	30	
VN INTERIM PERMITS	NONE	0	
PT INTERIM PERMITS	NONE	0	
POST-LICENSURE CERTIFICATIONS	NONE	0	

Exam Results			
EXAM TITLE	PASS	FAIL	TOTAL
VOCATIONAL NURSE (NCLEX)*	6,992	5,813	12,805
PSYCHIATRIC TECHNICIAN (PSI)*	540	292	832
TOTAL	7,532	6,105	13,637

<sup>\*</sup> The Annual Report's examination data does not match the Board's Sunset Report in regard to examination pass rates. The Annual Report data is the total number of examination candidates, regardless of their qualification method, whereas the Sunset Report pass rate is the total number of first-time examination candidates, who graduated from accredited Vocational Nursing or Psychiatric Technician Programs.

#### **Summary of Enforcement Activity**

Consumer Complaints-Intake		
666 RECEIVED		
0	CLOSED WITHOUT REFERRAL FOR INVESTIGATION	
652	652 REFERRED FOR INVESTIGATION	
25	PENDING	

Conviction/Arrest Notification Complaints		
4,974	4,974 RECEIVED	
4,909	4,909 CLOSED/REFERRED FOR INVESTIGATION	
123	PENDING	

# Inspections NOT APPLICABLE TO THIS PROGRAM

Investigations	
5,547	OPENED
5,563	CLOSED
3,871	PENDING

Number of	Number of Days to Complete Intake and Investigations	
1,798	UP TO 90 DAYS	
1,320	91 TO 180 DAYS	
1,115	181 DAYS TO 1 YEAR	
676	1 TO 2 YEARS	
429	2 TO 3 YEARS	
225	OVER 3 YEARS	
291	AVERAGE NUMBER OF DAYS TO COMPLETE INTAKE AND INVESTIGATIONS	

Citations and Fines	
258	ISSUED
258	ISSUED WITH A FINE
19	WITHDRAWN
0	DISMISSED
361	AVERAGE NUMBER OF DAYS TO ISSUE A CITATION AND FINE

Total Amount of Fines	
\$127,149	ASSESSED
\$6,401	REDUCED
\$119,467	COLLECTED

# **Summary of Enforcement Activity**

Criminal/Civil Actions	
0	REFERRALS FOR CRIMINAL/CIVIL ACTION
0	CRIMINAL ACTIONS FILED
0	CIVIL ACTIONS FILED

Office of the Attorney General/Disciplinary Actions	
401	CASES OPENED/INITIATED
186	CASES CLOSED
586	CASES PENDING

Number of I	Number of Days to Complete AG Cases	
2	1 YEAR	
46	1 TO 2 YEARS	
75	2 TO 3 YEARS	
38	3 TO 4 YEARS	
25	OVER 4 YEARS	
1,017	AVERAGE NUMBER OF DAYS TO IMPOSE DISCIPLINE	

Formal Actions Filed/Withdrawn/Dismissed	
80	STATEMENTS OF ISSUES FILED
250	ACCUSATIONS FILED
7	RESTRAINING/RESTRICTION/SUSPENSION ORDERS GRANTED
1	STATEMENTS OF ISSUES WITHDRAWN/DISMISSED
5	ACCUSATIONS WITHDRAWN/DISMISSED

Administrat	Administrative Outcomes/Final Orders	
17	LICENSE APPLICATIONS DENIED	
83	REVOCATION	
36	SURRENDER OF LICENSE	
0	PROBATION WITH SUSPENSION	
1	SUSPENSION ONLY	
50	PROBATION ONLY	
1	PUBLIC REPRIMAND	
21	OTHER DECISIONS	

Petitions to Revoke Probation Filed/Petitions and Accusations to Revoke Probation Filed	
29	TOTAL NUMBER FILED

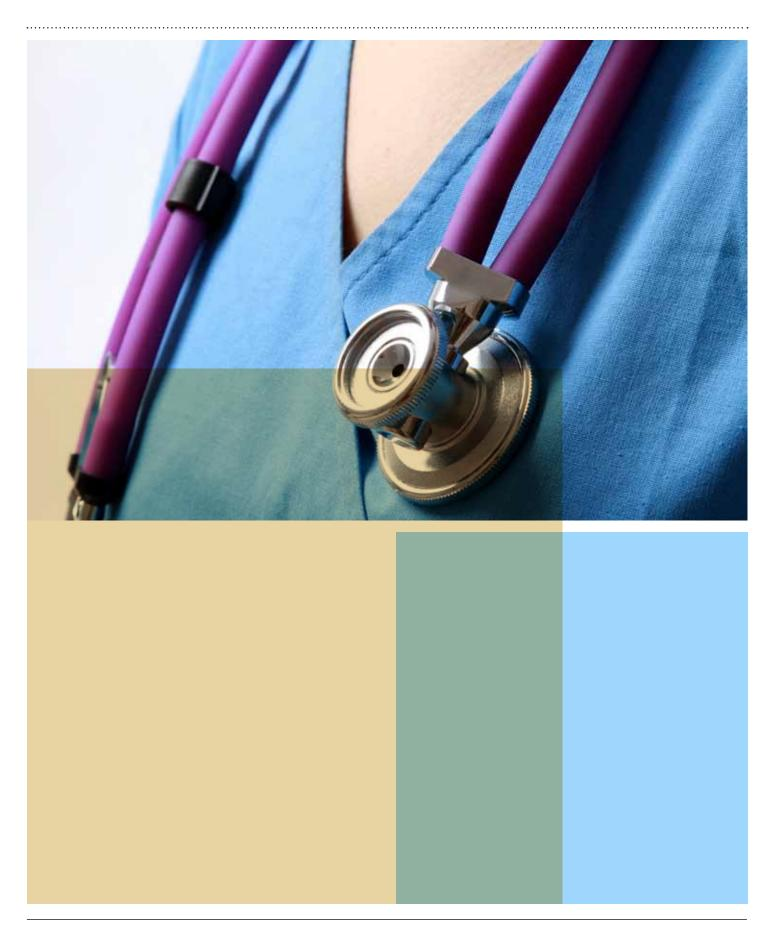
Subsequent Disciplinary—Administrative Outcomes/ Final Orders	
18	REVOCATION
7	SURRENDER OF LICENSE
0	PROBATION WITH SUSPENSION
0	SUSPENSION ONLY
3	PROBATION ONLY
0	PUBLIC REPRIMAND
1	OTHER DECISIONS

Petition for Modification or Termination of Probation	
2	GRANTED
1	DENIED
3	TOTAL

	Reinstatement of Revoked License/ n/Certification
11	GRANTED
14	DENIED
25	TOTAL

Cost Recov	ery to DCA
\$423,786	ORDERED
\$160,371	COLLECTED

Consumer F	Restitution to Consumers/Refunds/Savings
\$0	RESTITUTION ORDERED
\$0	AMOUNT REFUNDED
\$0	REWORK AT NO CHARGE
\$0	ADJUSTMENTS IN MONEY OWED/PRODUCT RETURNED/EXCHANGED
\$0	TOTAL SAVINGS ACHIEVED FOR CONSUMERS



Section 139

**Expenditure Categories** 

PG. 168 Fund Condition

EXAMINATIC	EXAMINATION PROGRAM	_	PR for 8	PREREQUISITES¹ for admittance to the examination	TES¹ to the	EXA Occ Exami	MINATION upational nation De	EXAMINATION VALIDATION <sup>2</sup> Occupational Analysis (OA) Examination Development (ED)	ON <sup>2</sup> OA) (ED)	COS per occ	COSTS (IN THOUSANDS) <sup>3</sup> per occurrence (po) or per year (py)	IOUSANI po) or pe	DS)³ er year
	inacio)	Com Titlofo	Mandating Code(s)	g Code(s)	tuomoo o	Most Recent	ED Linked	Passing Score	Ongoing Item	OA	<b>a</b>	TESTING	PROGRAM
	ricelise Type(s)	CYGIII IIIR(S)	В&Р	CCR	Assessingin	0 <b>A</b>	to OA	Method	Analysis	(P0)	(PO)	(PY)	(P0)
ADDOINTAMPV OALITOPALIA	טומות טומות סומות	UNIFORM CERTIFIED PUBLIC ACCOUNTANT EXAMINATION	5081 5092 5093	9.2	OA; INTERNAL/ EXTERNAL REVIEW AS NEEDED	2008	2008	PSYCHO- METRIC				8793	
ACCOUNTANCT, CALLFURNIA BOARD OF	ACCOUNTANT (CPA)	PROFESSIONAL ETHICS FOR CPAS - Supplemental	5018 5082 5092 5093	10	PREREQUISITES APPLY TO LICENSURE ONLY	2010	2010	SET IN REGULATION	×	SO	S	80	SO
ACUPUNCTURE BOARD	ACUPUNCTURE (L.AC.)	CALIFORNIA ACUPUNCTURE LICENSING EXAMINATION	4938	1399,434	OA; ANNUAL INTERNAL REVIEW	2008	2008	MODIFIED ANGOFF	×	\$108	\$211 (PY)	\$310	
ARCHITECTS BOARD,	Anountrod	ARCHITECT REGISTRATION EXAMINATION (WRITTEN)	5550	Ç	OA; INTERNAL	2007	2001	MODIFIED	×		NCARB	98	
CALIFORNIA	AKCHIIECI	CALIFORNIA SUPPLEMENTAL EXAMINATION (WRITTEN)	5552	<u></u>	REVIEW AS NEEDED	2007	2007	ANGOFF	×	08	\$178	839	SO
	PROMOTER			11TLE 4 213									
	JUDGE			379									
MOISSIMMMOS SIES HIEFA	MANAGER		0,000	218	PREREQUISITES								
ATILLETIU GUMIMIOSIUN, CALIFORNIA STATE	MATCHMAKER		18648	217	APPLY TO LICENSURE ONLY		CURRENTLY, THE	CURRENTLY, THE ATHLETIC COMMISSION DOES NOT ADMINISTER ANY EXAMS TO ITS LICENSEES.	SSION DOES NOT #	ADMINISTER AN	Y EXAMS TO ITS I	LICENSEES.	
	REFEREE			371									
	SECOND			218									
	TIMEKEEPER			218									
	OMAGO OLIFOV TFOLIMICIAN	SMOG CHECK INSPECTOR	HEALTH & SAFETY CODE	3340.28		2009	2009		×		\$372.5		098
AUTOMOTIVE REPAIR,	OMUG CHECK LECHNICIAN	SMOG CHECK REPAIR TECHNICIAN	44014 44031.5	3340.29	OA; INTERNAL REVIEW EVERY	2009	2009	MODIFIED	×	S62			
BUREAU UF	BRAKE ADJUSTER (A,B,C)	BRAKE ADJUSTER	02000	3310	5 YEARS	2011	2011	ANGUFF	×				
	LAMP ADJUSTER	LAMP ADJUSTER	3000.2			2011	2011		×				

Perequisites for admittance to the examination are mandated by Business and Professions (R&P) Code and/or California Code of Regulations (CCR); and assessed using a number of methods, including valid occupational analyses, national standards, and regulatory review. CCR codes are Title 16 unless otherwise indicated.
 Methods used to establish passing scores vary across exam administrations, and are based on minimum competence criteria necessary for licensure.
 Included are costs for personnel required to perform these functions.

EXAMINATIC	EXAMINATION PROGRAM	_	PR for a	PREREQUISITES¹ for admittance to the examination	ITES <sup>1</sup> to the	EXAI Occ Exami	MINATION upational nation De	EXAMINATION VALIDATION <sup>2</sup> Occupational Analysis (OA) Examination Development (ED)	ION <sup>2</sup> OA) t (ED)	COS	COSTS (IN THOUSANDS) <sup>3</sup> per occurrence (po) or per year (py)	HOUSAN	DS)³ ₃r year
			Mandating Code(s)	Code(s)		Most Recent	ED Linked	Passing Score	Ongoing Item	OA	8	TESTING	PROGRAM
	License Type(s)	EXAM INURYS)	В&Р	CCR	Assessment	OA	to OA	Method	Analysis	(P0)	(P0)	(PY)	EVALUATION (PO)
	BARBER	BARBER	7321.5	606		2011	2006		×				
	COSMETOLOGY	COSMETOLOGY	7321	910 924		2009	2009		×				
BARBERING AND	ELECTROLOGY	ELECTROLOGY	7330	926	INTERNAL REVIEW	2011	2011	SPECIFIED IN	×	THE BOARD IS EXAM, (\$15	THE BOARD IS CHARGED S15 PER PERSON PER NATIONAL EXAM, (S15 FOR WRITTEN AND S15 FOR PRACTICAL)	PER PERSON PE AND S15 FOR PE	ER NATIONAL (ACTICAL)
GUSMETULUGY, BUREAU UF	ESTHETICIAN	ESTHETICIAN	7324	909	AS WEEDED	2012 (IN PROGRESS)	2007	KEGULAIIUN	×		INCLUSIVE OF OA AND ED.	OA AND ED.	
	MANICURIST	MANICURIST	7326	0 8	J	2008	2008		×				
	LICENSED CLINICAL SOCIAL WORKER	NSOT	4996.2			2010	2010		×			\$556	
	LICENSED EDUCATIONAL PSYCHOLOGIST	lEP	4989.20			2009	2009		×		,		
BEHAVIORAL SCIENCES, BOARD OF	LICENSED PROFESSIONAL CLINICAL COUNSELOR	3041	4999.32 4999.33 4999.44 4999.50		OA; ANNUAL Internal/ External review	2011	2011	MODIFIED ANGOFF	×	8753			
	MARRIAGE AND FAMILY THERAPIST	MFT	4980.37 4980.40 4980.41 4980.43			2007	2006		×				
	CEMETERY BROKER	GEMETERY BROKER	9702.5			2006	2006		×				
	CEMETERY MANAGER	CEMETERY MANAGER	9715.1 9723.1	2326.1 (A)(1)		2012	2012		×	\$11		\$27	
GEMETERY AND FUNERAL	CREMATORY MANAGER	CREMATORY MANAGER	9787 9787.3	2326.1 (B)	ANNUAL INTERNAL	2010	2010	MODIFIED	×		89	\$17	
סטענע	EMBALMER	EMBALMER	7642 7643 7646	1235	A NEW	2009	2009	Alvenda	×		\$11	\$16	
	FUNERAL DIRECTOR	FUNERAL DIRECTOR	7618 7619			2011	2011		×			98	

Perequisites for admittance to the examination are mandated by Business and Professions (B&P) Code and/or California Code of Regulations (CCR); and assessed using a number of methods, including valid occupational analyses, national standards, and regulatory review. CCR codes are Title 16 unless otherwise indirated.
 Methods used to establish passing scores vary across exam administrations, and are based on minimum competence criteria necessary for licensure.
 Included are costs for personnel required to perform these functions.

EXAMINATIC	EXAMINATION PROGRAM		PR	PREREQUISITES¹ for admittance to the examination	TES¹ to the	EXA Occ Exami	MINATION upational nation De	EXAMINATION VALIDATION <sup>2</sup> Occupational Analysis (OA) Examination Development (ED)	ION <sup>2</sup> OA) t (ED)	COS per occ	COSTS (IN THOUSANDS) <sup>3</sup> per occurrence (po) or per year (py)	HOUSAN (po) or p	DS)³ er year
		7.111.7	Mandatin	Mandating Code(s)		Most Recent	ED Linked	Passing Score	Ongoing Item	OA	9	TESTING	PROGRAM
	License Type(s)	EXAM NUB(S)	В&Р	CCR	Assessment	OA	to 0A	Method	Analysis	(P0)	(P0)	(PY)	EVALUATION (PO)
	A	GENERAL ENGINEERING CONTRACTOR				2009	2009		×				
	8	GENERAL BUILDING				2009	2009		×				
	C-2	INSULATION AND ACOUSTICAL				2011	2011		×				
	6-4	BOILER, HOT WATER HEATING, AND STEAM FITTING				2011	2011		×				
	0-5	FRAMING AND ROUGH CARPENTRY				2008	2008		×				
	9-0	CABINET, MILLWORK, AND FINISH CARPENTRY				2009	2009		×				
	C-7	LOW VOLTAGE SYSTEMS				2011	2011		×				
	6-8	CONCRETE				2010	2005		×				
	6-0	DRYWALL				2010	2010		×				
CONTRACTORS STATE LICENSE BOARD	C-10	ELECTRICAL (GENERAL)	7056-7058	825 826	INTERNAL REVIEW AS NEEDED	2008	2008	MODIFIED ANGOFF	×	\$512 (PY)	\$904 (PY)	\$1,586	S77 (PY)
	C-11	ELEVATOR				2009	2009		×				
	G-12	EARTHWORK AND PAVING				2011	2011		×				
	C-13	FENCING				2008	2008		×				
	C-15	FLOORING AND FLOOR COVERING				2009	2009		×				
	C-16	FIRE PROTECTION				2012	2007		×				
	C-17	GLAZING				2010	2010		×				
	C-20	WARM AIR HEATING, VENTILATING, AND AIR CONDITIONING				2009	2009		×				
	C-21	BUILDING MOVING AND DEMOLITION				2012	2007		×				
	C-23	ORNAMENTAL METAL				2009	2009		×				
	6-27	LANDSCAPING				2010	2010		×				

Perequisites for admittance to the examination are mandated by Business and Professions (B&P) Code and/or California Code of Regulations (CGR); and assessed using a number of methods, including valid occupational analyses, national standards, and regulatory review. CGR codes are Title 16 unless otherwise indicated.
 Methods used to establish passing scores vary across exam administrations, and are based on minimum competence criteria necessary for licensure.
 Included are costs for personnel required to perform these functions.

Library Typu(2)   Early Theory Typu(2)   Early	EXAMINATIC	EXAMINATION PROGRAM		PR	PREREQUISITES¹ for admittance to the examination	TES¹ to the	EXAI Occ Exami	EXAMINATION VALIDATION <sup>2</sup> Occupational Analysis (OA) Examination Development (ED)	VALIDATI Analysis (	ON <sup>2</sup> OA) t (ED)	COSI	TS (IN THC urrence (py)	COSTS (IN THOUSANDS) <sup>3</sup> per occurrence (po) or per year (py)	DS)³ er year
C-28   MAGINERY CALLINGUARD   S.P.   C.78   C.70		Lionnen Tunn(e)	Evan Titlofe)	Mandatin	g Code(s)	Accomont	Most Recent	ED Linked	Passing Score	Ongoing Item	VO V		TESTING	PROGRAM
C-28         MASS DIRFT EQUIPMENT DE L'ARTIC EL LANGE DE L'ARTIC EL		Licelise Type(s)	EXAIII IIIIB(S)	В&Р	CCR	Assessinent	OA	to 0A	Method	Analysis	(PO)	(P0)	(PY)	(P0)
C-28   MASORINCTON TONE TRAFFICE   C-28   CONCESTRUCTION TONE TRAFFICE   C-28   CONCESTRUCTION TONE TRAFFICE   C-28   CONCESTRUCTION TONE TRAFFICE   C-28		C-28	LOCK AND SECURITY EQUIPMENT				2008	2008		×				
C-22         DOWNORMATION RAPER         ASSESSMENT AND HIGHWAY         ASSES		67-58	MASONRY				2010	2010		×				
C-28         PANNOTION GAND HIGHWAY         A CONDITION GAND HIGHWAY		C-31	CONSTRUCTION ZONE TRAFFIC CONTROL				2010	2010		×				
C-38         PHPELLINE         ATTOR         2010         2010         X           C-38         LATHING AND PLASTERING         X         2008         2009         X           C-38         REFINEDATION         XTGS-7758         X         2008         2009         X           C-38         REFINEDATION         XTGS-7758         RES         MITEMAL RENIEW         X         X           C-42         SMITATION SYSTEM         XTGS-7758         RES         MITEMAL RENIEW         X         X           C-45         SMITATION SYSTEM         XTGS-7758         RES         X         X         X           C-46         SIGNIS         XTGS-7758         RES         X         X         X           C-47         SIGNIS         XTGS-7758         RES         X         X         X           C-46         SIGNIS         XTGS-7758         RES         X         X         X           C-47         SIGNIS         XTGS-7758         RES         X         X         X           C-50         SIGNIS         XTGS-7758         X         X         X         X           C-60         SIGNIS         XTGS-7758         X         X         X <td></td> <td>C-32</td> <td>PARKING AND HIGHWAY IMPROVEMENT</td> <td></td> <td></td> <td></td> <td>2010</td> <td>2010</td> <td></td> <td>×</td> <td></td> <td></td> <td></td> <td></td>		C-32	PARKING AND HIGHWAY IMPROVEMENT				2010	2010		×				
C-38         PRELIME           C-38         REFRIGERATION         2008         2008         X           C-38         REFRIGERATION         2009         2009         X           C-38         REFRIGERATION         2009         2009         X           C-42         SAMITATION SYSTEM         7056-7058         8656         MITERIAL REPIRED         2007         ANSIFF         X           C-45         SIGNA         ANSIFF         2007         2009         X         X           C-46         SIGNA         ANSIFF         2007         ANSIFF         X           C-46         SIGNA         ANSIFF         X         X           C-51         SIGNA         ANSIFF         X         X           C-52         SIGNA         ANSIFF         X         X           C-53         SIGNA         ANSIFF         X         X           <		C-33	PAINTING AND DECORATING				2010	2010		×				
C-56         LATHING MAJO PLASTIRING         AND FEMALL BRING BRAND FROM BRAND F		C-34	PIPELINE				2012	2007		×				
C-38         REFRIGERATION         7056-7058         825         MITERIAL RENGE         2009         2009         X           C-42         SHEFT METAL         825         MITERIAL RENGE         2007         2007         X           C-42         SHEFT METAL         825         MITERIAL RENGE         2007         2007         X           C-45         SHEFT METAL         2007         2007         X         X           C-46         SIGNS         2012         2007         X           C-46         SIGNS         2012         2007         X           C-46         SIGNS         2012         2007         X           C-50         RENFORDING STELL         2012         2007         X           C-50         SIGNS         X         X           C-51         SIGNS         X         X           C-52         SIGNS         X         X           C-54         WATER COUNTIONING         X         X<		C-35	LATHING AND PLASTERING				2008	2008		×				
C-38         REFRIGERATION         7056-7058         825 826         INMERNAL REVIEW AS WEEFINE AS WEEFINE		98-9	PLUMBING				2009	2009		×				
C-39         RODFING         TASE-7068         R25 RATIATION SYSTEM         TASE NEEDED ASSULTANTON SYSTEM ASSULTANTON SYS		0-38	REFRIGERATION				2008	2008		×				
C-42         SAMITATION SYSTEM         7056-7058         R25         INTERNAL REVIEW         2012         2007         M00HFD         X           C-45         SIGNIS         SOLAR         2012         2007         X         X           C-46         SIGNIS         SOLAR         2012         2007         X         X           C-46         SIGNIS         SOLAR         2012         2007         X         X           C-50         REINFORCING STEEL         2012         2007         X         X         X           C-51         SYMIMAMING POOL         SYMIMAMING POOL         2007         2011         2011         X         X           C-55         WATER CONDITIONING         X         2012         2007         X         X           C-56         WATER CONDITIONING         X         2011         2011         X         X           C-56         WATER CONDITIONING         X         2012         2007         X         X           C-56         WATER CONDITIONING         X         2012         2007         X         X           C-57         WELL DRILLING (WATER)         X         X         X         X         X		C-39	RODFING				2010	2010		×				
SHEFT METAL       2009       2009       XX         SIGNS       2012       2007       X         SOLAR       2012       2007       X         GENERAL MANUFACTURED HOUSING       2012       2007       X         REINFORCING STEEL       2007       X         SYMMING POOL       2011       2011       X         SYMMING POOL       2011       2011       X         THE (GERAMIC AND MOSAIC)       X       X         WATER CONDITIONING       2012       2007       X         WELL DRILLING (WATER)       2012       2007       X         WELDING       WELDING       X       X	CONTRACTORS STATE LICENSE BOARD	C-42	SANITATION SYSTEM	7056-7058	825 826	INTERNAL REVIEW AS NEEDED	2012	2007	MODIFIED ANGOFF	×	\$512 (PY)	\$904 (PY)	\$1,586	S77 (PY)
SIGNS         2012         2007           SOLAR         2012         2007           GENERAL MANUFACTURED HOUSING         2012         2006           REINFORCING STEEL         2012         2006           STRUCTURAL STEEL         2009         2009           SWIMMING POOL         2011         2011           TILE (CERAMIC AND MOSAIC)         2011         2011           WATER CONDITIONING         2012         2007           WELL DRILLING (WATER)         2012         2007           WELL DRILLING (WATER)         2012         2007		C-43	SHEET METAL				2009	2009		×				
SOLAR         2012         2007           GENERAL MANUFACTURED HOUSING         2012         2006           REINFORCING STEEL         2012         2007           STRUCTURAL STEEL         2009         2009           SWIMMING POOL         2011         2011           TILE (GERAMIC AND MOSAIC)         2011         2011           WATER CONDITIONING         2012         2007           WELL DRILLING (WATER)         2012         2007           WELL DRILLING (WATER)         2012         2007		6-45	SIGNS				2012	2007		×				
SENTERAL MANUFACTURED HOUSING   2012   2006   2007   200		C-46	SOLAR				2012	2007		×				
REINFORCING STEEL         2012         2007           STRUCTURAL STEEL         2009         2009           SWIMMING POOL         2011         2011           TILE (GERAMIC AND MOSAIC)         2011         2011           WATER CONDITIONING         2012         2007           WELL DRILLING (WATER)         2007         2007		C-47	GENERAL MANUFACTURED HOUSING				2012	2006		×				
STRUCTURAL STEEL         2009         2009           SWIMMING POOL         2011         2011           TILE (CERAMIC AND MOSAIC)         2011         2011           WATER CONDITIONING         2012         2007           WELL DRILLING (WATER)         2007         2008		0-20	REINFORCING STEEL				2012	2007		×				
SWIMMING POOL         2011         2011           TILE (CERAMIC AND MOSAIC)         2011         2011           WATER CONDITIONING         2012         2007           WELL DRILLING (WATER)         2012         2007           WELDING         2008         2008		C-51	STRUCTURAL STEEL				2009	2009		×				
TILE (CERAMIC AND MOSAIC)         2011         2011           WATER CONDITIONING         2012         2007           WELL DRILLING (WATER)         2012         2007		C-53	SWIMMING POOL				2011	2011		×				
WATER CONDITIONING         2012         2007           WELL DRILLING (WATER)         2012         2007           WELDING         2008         2008		C-54	TILE (CERAMIC AND MOSAIC)				2011	2011		×				
WELL DRILLING (WATER)         2012         2007           WELDING         2008         2008		C-55	WATER CONDITIONING				2012	2007		×				
WEDING 2008		C-57	WELL DRILLING (WATER)				2012	2007		×				
numari numari		09-0	WELDING				2008	2008		×				

Perequisites for admittance to the examination are mandated by Business and Professions (B&P) Code and/or California Code of Regulations (CCR); and assessed using a number of methods, including valid occupational analyses, national standards, and regulatory review. CCR codes are Title 16 unless otherwise indicated.
 Methods used to establish passing scores vary across exam administrations, and are based on minimum competence criteria necessary for licensure.
 Included are costs for personnel required to perform these functions.

PXAMINATI	EXAMINATION PROGRAM		PR	PREREQUISITES <sup>1</sup>	TES¹	EXAI	MINATION	EXAMINATION VALIDATION <sup>2</sup> Occupational Analysis (OA)	ION <sup>2</sup>	COS	COSTS (IN THOUSANDS) <sup>3</sup>	HOUSANI	DS)³
			<u>.</u>	examination	211 LI	Exami	nation De	Examination Development (ED)	t (ED)		(py)		
	- - - - - -	G.com Tala / A	Mandating Code(s)	Code(s)		Most Recent	ED Linked	Passing Score	Ongoing Item	OA	8	TESTING	PROGRAM
	License Type(s)	EXAM MUB(S)	В&Р	CCR	Assessment	OA	to OA	Method	Analysis	(P0)	(P0)	(PY)	EVALUATION (PO)
	N/A	ASBESTOS CERTIFICATION				2010	2010		×				
CONTRACTORS STATE LICENSE BOARD	N/A	HAZARDOUS CERTIFICATION	7056-7058	825 826	INTERNAL REVIEW AS NEEDED	2012	2007	MODIFIED ANGOFF	×	\$512 (PY)	\$904 (PY)	\$1,586	S77 (PY)
	N/A	LAW AND BUSINESS			1	2010	2010		×		-		-
COURT REPORTERS BOARD OF CALIFORNIA	CERTIFIED SHORTHAND REPORTER	CERTIFIED SHORTHAND REPORTER	8020	2418	OA; INTERNAL/ External review	2010	2010	MODIFIED ANGOFF	×	\$15	\$58	\$55	83
	DENTAL	PORTFOLIO	1632			2005	NA						
		WRITEN					2012	MODIFIED ANGOLFF	×		846		
	REGISTERED DENTAL ASSISTANT	PRACTICAL	1752.1			2009	2010	SPECIFIED IN STATUTE					
DENTAL BOARD OF		LAW & ETHICS				,	2012	MODIFIED ANGOFF	×		\$29		
CALIFUKNIA	REGISTERED DENTAL ASSISTANT IN EXTENDED FUNCTIONS	WRITEN	1753			2009		MODIFIED ANGOFF	×				
	ORTHODONTIC ASSISTANT PERMIT	WRITTEN	1750.2				2012	MODIFIED ANGOFF	×		\$19		
	DENTAL SEDATION ASSISTANT PERMIT	WRITTEN	1750.4				2010	MODIFIED ANGOFF	×				
	REGISTERED DENTAL	CALIFORNIA CLINICAL	7601	1082.2 1082.3		1998						\$323	
DENTAL HYGIENE COMMITTEE OF CALIFORNIA	HYGIENIST	WRITTEN SUPPLEMENTAL LAW/ETHICS	<u> </u>	1082 1082.1	INTERNAL REVIEW EVERY 9 YEARS	2010	2010	MODIFIED ANGOFF	×	828	\$31		
	REGISTERED DENTAL Hygienist in Alternative Practice	WRITTEN LAW/ETHICS	1922	1079.3		2010	2010		×	SS	83		

Perequisites for admittance to the examination are mandated by Business and Professions (R&P) Code and/or California Code of Regulations (CCR); and assessed using a number of methods, including valid occupational analyses, national standards, and regulatory review. CCR codes are Title 16 unless otherwise indicated.
 Methods used to establish passing scores vary across exam administrations, and are based on minimum competence criteria necessary for licensure.
 Included are costs for personnel required to perform these functions.

IDS)³ er year	PROGRAM	EVALUATION (P0)									
COSTS (IN THOUSANDS) <sup>3</sup> per occurrence (po) or per year (py)	TECTING	(PY)					\$3,302				
TS (IN T currence (p		(B)					\$707				
COS per oc	V	(PO)					\$29				
ON <sup>2</sup> OA) (ED)	Ongoing Item	Analysis	×	×	×	×	×	×	×	×	×
EXAMINATION VALIDATION <sup>2</sup> Occupational Analysis (OA) Examination Development (ED)	Paceing Soura	Method					MODIFIED ANGOFF				
MINATION upational nation De	FD Linked	to OA	2010	2011	2008	2012	2011	2009	2009	2012	2011
EXAI Occ Exami	Most Report	DA	2009	2011	2006	2011	2011	2007	2003	2012	2010
TES¹ to the		Assessment					DA; INTERNAL/ External Review As Needed				
PREREQUISITES¹ for admittance to the examination	Code(s)	CCR	404 420-424 427.10 438	404 420-424 427.10 438		404 420-424 427.10 438	404 420-424 427.10 438	404 420-424 427.10 438	404 420-424 427.10 438	404 420-424 427.10 438	404 420-424 426.50 426.51 427.20
PR for a	Mandating Code(s)	В&Р	6704 6732 6750-59	6704 6732 6750-59		6402 6704 6731 6731.1 6750-59	6704 6732 6750-59	6702.1 6704 6750-59	6704 6750-59	6704 6732 6750-59	6730.2 6736.1
		Exam Title(s)	PE AGRICULTURAL	PE CHEMICAL	PE CIVIL Breadth & Depth	SEISMIC PRINCIPLES/ ENGINEERING SURVEY	PE CONTROL SYSTEMS	PE ELECTRICAL	FUNDAMENTALS OF ENGINEERING (FE)	PE FIRE PROTECTION	GEOTECHNICAL ENGINEER
EXAMINATION PROGRAM		License Type(s)	AGRICULTURAL ENGINEER	CHEMICAL ENGINEER	CIVIL ENGINEER (NATIONAL)	CIVIL ENGINEER (California)	CONTROL SYSTEM Engineer	ELECTRICAL ENGINEER	ENGINEER-IN-TRAINING (EIT)	HRE PROTECTION ENGINEER	GEOTECHNICAL ENGINEER
EXAMINATIC							ENGINEERS AND LAND SURVEYORS AND GEOLOGISTS, BOARD FOR PROFESSIONAL				

Perequisites for admittance to the examination are mandated by Business and Professions (B&P) Code and/or California Code of Regulations (CCR); and assessed using a number of methods, including valid occupational analyses, national standards, and regulatory review. CCR codes are Title 16 unless otherwise indicated.
 Methods used to establish passing scores vary across exam administrations, and are based on minimum competence criteria necessary for licensure.
 Included are costs for personnel required to perform these functions.

EXAMINATIC	EXAMINATION PROGRAM		PR for 6	PREREQUISITES¹ for admittance to the examination	TES¹ to the	EXAI Occi Exami	MINATION upational nation De	EXAMINATION VALIDATION <sup>2</sup> Occupational Analysis (OA) Examination Development (ED)	ON <sup>2</sup> DA)	COS.	TS (IN THC currence (po (py)	COSTS (IN THOUSANDS) <sup>3</sup> per occurrence (po) or per year (py)	DS)³ ar year
	License Type(s)	Exam Title(s)	Mandatin. B&P	Mandating Code(s) P CCR	Assessment	Most Recent OA	ED Linked to OA	Passing Score Method	Ongoing Item Analysis	0A (P0)	ED (P0)	TESTING (PY)	PROGRAM EVALUATION (PO)
	INDUSTRIAL ENGINEER	PE INDUSTRIAL	6704 6732 6750-59	404 420-424 427,10 438		2003	2005		×				
	LAND SURVEYOR (NATIONAL)	PRINCIPLES OF SURVEYING (PS)	8741-8743	404-424 427.10 438		2003	2005		×				
	LAND SURVEYOR (CALIFORNIA)	PROFESSIONAL LAND SURVEYOR	8708 8741-8743	404-424 427.10 438		2011	2012		×				
	LAND SURVEYOR-IN- Training	FUNDAMENTALS OF SURVEYING (FS)	8741-8743	404 420-424 438		2003	2005		×				
CHA CONTRIBUTE	Mechanical engineer	PE MECHANIGAL	6702.2 6704 6750-59	404 420-424 427.10 438		2007	2008		×				
ENGINEERS AND LAND SURVEYORS AND GEOLOGISTS, BOARD FOR PROFESSIONAL	METALLURGICAL ENGINEER	PE METALLURGICAL AND MATERIALS	6704 6732 6750-59	404 420-424 427.10 438		2008	2009		×				
	NUGLEAR ENGINEER	PE NUCLEAR	6704 6732 6750-59	404 420-424 427.10 438		2012	2012		×				
	PETROLEUM ENGINEER	PE PETROLEUM	6704 6732 6750-59	404 420-424 427.10 438		2006	2007		×				
	STRUCTURAL (NATIONAL)	Lateral forces Vertical forces	6730.2 6736 6763.1	404 420-424 426.10-426.14 427.30		2011	2011		×				
	STRUCTURAL SEISMIC (CALIFORNIA)	STRUCTURAL ENGINEERING SEISMIC	6730.2 6736	404 420-424 426.10-426.14 427.30		2003/	2003/		×				

Perequisites for admittance to the examination are mandated by Business and Professions (B&P) Code and/or California Code of Regulations (CDR); and assessed using a number of methods, including valid occupational analyses, national standards, and regulatory review. CDR codes are Title 16 unless otherwise indirated.
 Methods used to establish passing scores vary across exam administrations, and are based on minimum competence criteria necessary for licensure.
 Included are costs for personnel required to perform these functions.

EXAMINATIC	EXAMINATION PROGRAM		PR for 8	PREREQUISITES <sup>1</sup> for admittance to the	TES¹ to the	EXA	MINATION	EXAMINATION VALIDATION <sup>2</sup> Occupational Analysis (OA)	ON <sup>2</sup>	COS1	COSTS (IN THOUSANDS) <sup>3</sup> per occurrence (po) or per year	HOUSAN	DS)³ er year
				examination	uc	Exami	nation De	Examination Development (ED)	(ED)		(py)	\$	
	linnen Tunde)	Evam Titlo(e)	Mandatinį	Mandating Code(s)	Accomont	Most Recent	ED Linked	Passing Score	Ongoing Item	OA		TESTING	PROGRAM
	Liberiae rype(a)	LAdiii illit(s)	В&Р	CCR	Assessingin	OA	to OA	Method	Analysis	(P0)	(P0)	(PY)	(PO)
	TRAFFIC ENGINEER	TRAFFIC ENGINEER	6704 6732 6750-59	404 420-424 427.10 438		2010	2010		×				
	PROFESSIONAL GEOLOGIST	NATIONAL	7841	3031		2000	2000				\$308	\$85	
ENGINEEKS AND LAND SURVEYORS AND		CALIFORNIA SUPPLEMENTAL (CSE)				2000	2000			ı			
GEOLOGISTS, BOARD FOR PROFESSIONAL	PROFESSIONAL GEOPHYSICIST	PROFESSIONAL GEOPHYSICIST (PGP)	7841.1	3031	REGULATORY	2005	2000	MODIFIED	×	\$42			
	CERTIFIED ENGINEERING GEOLOGIST	CERTIFIED ENGINEERING GEOLOGIST (CEG)	7842	3041		2000	2000			1			
	CERTIFIED HYDROGEOLOGIST	CERTIFIED HYDROGEOLOGIST (CHG)	7842	3042		1999	1999						
GUIDE DOGS FOR THE BLIND, STATE BOARD OF	GUIDE DOG INSTRUCTOR	GUIDE DOG INSTRUCTOR EXAM	7208	2260 2266	N/A.	2011	2005	PASS/FAIL	N/A	\$10 (PY)	PY)	N/A	N/A
LANDSCAPE ARCHITECTS	LANDSCAPE ARCHITECTURE (NATIONAL)	LANDSCAPE ARCHITECT REGISTRATION EXAMINATION	5650	2610 2615	OA; INTERNAL	2011	2006	MODIFIED	×	ç	08	\$0.6	80
TECHNICAL COMMITTEE	LANDSCAPE ARCHITECTURE (SUPPLEMENTAL)	CALIFORNIA SUPPLEMENTAL EXAMINATION	5651	2620 2621	REVIEW AS NEEDED	2006	2006	ANGOFF	×	0,			
	PHYSICIAN AND SURGEON	UNITED STATES MEDICAL LICENSING Examination	2170		PREREQUISITES	2004 (START OF COMPRE- HENSIVE REVIEW)	YES	RASCH MODEL; MODIFIED ANGOFF; TWO- DIGIT PASSING SCORE 75	×				
MEDICAL BOARD OF CALIFORNIA	CONTACT LENS DISPENSER	NATIONAL CONTACT LENS EXAMINER EXAM	2559.2		ARE DETERMINED BY ORGANIZATIONS ADMINISTERING	2006		73% SCORE		EXAMINATIONS WI	EXAMINATIONS ARE ADMINISTERED BY OUTSIDE AGENCIES WITH NO EXPENSE TO THE STATE.	ERED BY OUTSI E TO THE STATE	DE AGENCIES
	SPECTACLE LENS DISPENSER	AMERICAN BOARD OF OPTICIANRY COMPETENCY EXAM	2561		THE EXAMINATIONS	2006		70% SCORE					
	LICENSED MIDWIFE	NORTH AMERICAN REGISTRY OF MIDWIVES	2512.5 2513			2001		SCALED SCORE OF 75%					

Perequisites for admittance to the examination are mandated by Business and Professions (B&P) Code and/or California Code of Regulations (CCR); and assessed using a number of methods, including valid occupational analyses, national standards, and regulatory review. CCR codes are Title 16 unless otherwise indirated.
 Methods used to establish passing scores vary across exam administrations, and are based on minimum competence criteria necessary for licensure.
 Included are costs for personnel required to perform these functions.

EXAMINATIC	EXAMINATION PROGRAM		PR for 6	PREREQUISITES¹ for admittance to the examination	ITES <sup>1</sup> to the	EXA Occ Exami	MINATION upational nation De	EXAMINATION VALIDATION <sup>2</sup> Occupational Analysis (OA) Examination Development (ED)	ON <sup>2</sup> OA) :(ED)	cos.	COSTS (IN THOUSANDS) <sup>3</sup> per occurrence (po) or per year (py)	OUSAN po) or po	DS)³ er year
	liones Tyng(e)	Fvam Titla(e)	Mandatin	Mandating Code(s)	Accommut	Most Recent	ED Linked	Passing Score	Ongoing Item	OA		TESTING	PROGRAM
	Licerios Type(s)	(e)ani ing(s)	В&Р	CCR	799699IIIGIII	VO OV	to OA	Method	Analysis	(P0)	(PO)	(PY)	(P0)
	POLYSOMNOGRAPHIC Technician	CERTIFIED POLYSOMNOGRAPHIC TECHWCIAN (CPSGT)	3575		PREREQUISITES	2009		MODIFIED ANGOFF; PRE- SET CRITERIA; REPORT AS PASS/FAIL					
MEDICAL BOARD OF CALFORNIA	POLYSOMNOGRAPHIC Technologist	REGISTERED POLYSOMNOGRAPHIC Technologist (RPSBT)	3575		ARE DETERMINED BY ORGANIZATIONS ADMINISTERING THE EXAMINATIONS	2009		MODIFIED ANGOFF (200-500); 350 MINIMUM PASSING SCORE; REPORT AS PASS/FAIL		EXAMINATIONS W	EXAMINATIONS ARE ADMINISTERED BY OUTSIDE AGENCIES WITH NO EXPENSE TO THE STATE.	E TO THE STATE	DE AGENCIES
NATUROPATHIC MEDICINE COMMITTEE	NATUROPATHIC DOCTOR	NPLEX I & II	3631	4220	EXTERNAL REVIEW EVERY 5 YEARS	2012	2012	MODIFIED ANGOFF	×	NO COST ARE CREA	NO COST TO THE COMMITTEE; NATIONAL EXAMS ARE CREATED, ADMINISTERED, AND EVALUATED BY EXTERNAL SOURCES.	TTEE; NATIONAL RED, AND EVALI SOURCES.	. EXAMS JATED BY
OCCUPATIONAL THERAPY,	OCCUPATIONAL THERAPIST	OTR	0.057		OA; EXTERNAL	2008	2009	MODIFIED	×	EXAMINATIC	XAMINATIONS ARE ADMINISTERED BY AN EXTERNAL	STERED BY AN	EXTERNAL
CALIFURINA BOARD OF	OCCUPATIONAL THERAPY ASSISTANT	COTA	Z2/U.b		REVIEW	2008	2009	ANGOFF	×	ORGANIZA	ORGANIZATION WITH NO EXPENSE TO THE BOARD.	XPENSE TO THE	E BOARD.
OPTOMETRY, State board of	OPTOMETRIST	CA LAWS AND REGULATIONS	3041.2 3046	1523	OA; EXTERNAL Review	2009	2003	NEDELSKY, MODIFIED ANGOFF	×	SO	\$27.7 (PY)		
OSTEOPATHIC MEDICAL BOARD OF CALIFORNIA	OSTEOPATHIC PHYSICIAN AND SURGEON	COMLEX LEVELS I, II, IIPE, III	2089 2089.5 2096 2153.5	1611	DA	2004	2004	ANGOFF HOFSTEDE ITEM MAPPING	×	SO	SO	OS	
PHARMACY, CALIFORNIA	TUNDINAPIGE	CALIFORNIA PRACTICE STANDARDS AND JURISPRUDENCE EXAMINATION FOR PHARMACISTS (CRIE)	4200 4200.1 4200.2	9171 0271 1720.1 1721	OA; INTERNAL/ External review	2009/	2010	MODIFIED	×	N/A	\$140	879	\$52
STATE BOARD OF	THANKAGO	NORTH AMERICAN PHARMACIST LICENSURE EXAMINATION (NAPLEX)	4200.3 4200.4 4209	1724 1725 1728 1749	OA	2009/	2010	ANGOFF	×	ADMINIST	ADMINISTERED BY THE NATIONAL ASSOCIATION OF BOARDS OF PHARMACY.	TIONAL ASSOCI PHARMACY.	ATION OF

Perequisites for admittance to the examination are mandated by Business and Professions (B&P) Code and/or California Code of Regulations (CCR); and assessed using a number of methods, including valid occupational analyses, national standards, and regulatory review. CCR codes are Title 16 unless otherwise indirated. Methods used to establish passing scores vary across exam administrations, and are based on minimum competence criteria necessary for licensure. Included are costs for personnel required to perform these functions.

EXAMINATIC	EXAMINATION PROGRAM		PR for	PREREQUISITES¹ for admittance to the examination	ITES¹ to the	EXA Occ Exami	EXAMINATION VALIDATION <sup>2</sup> Occupational Analysis (OA) Examination Development (ED)	VALIDATI Analysis (C	ON <sup>2</sup> OA) (ED)	COSI per occi	COSTS (IN THOUSANDS) <sup>3</sup> per occurrence (po) or per year (py)	HOUSAN (po) or po	DS)³ er year
	; F	Ē	Mandatin	Mandating Code(s)		Most Recent	ED Linked	Passing Score	Ongoing Item	OA		TESTING	PROGRAM
	License lype(s)	EXAM IITIB(S)	В&Р	CCR	Assessment	OA	to OA	Method	Analysis	(P0)	(P0)	(PY)	EVALUATIUN (PO)
	PHYSIGAL THERAPIST	NPTE/CLE	2650 2653	1398.25 1398.26 1398.30 1398.31	OA: INTERNAL/ External review	2011/		MODIFIED ANGOFF		7000			L 6 6
PHYSICAL THERAPY BOARD OF CALIFORNIA	PHYSICAL THERAPIST ASSISTANT	NPTE/CLE	2655.3 2655.9	1398.47 1398.51		2011/ 2012				NPIE: \$5,000 I Bi CIF: \$42 766 I	NPTE: SOJOU PAID DIRECITY TO THE FEDERALIUN OF STATE BOARDS OF PHYSICAL THERAPY. CLE: S42786 PAID TO OPES AND S9.438 PAID TO EXPERT	iu ihe fedekal Sical Therapy. And 89 <i>40</i> 8 pali	IUN UF SIAIE
	KINESIOLOGICAL ELECTROMYOGRAPHER	KEMG	2000	1399.63 1399.65		1990				CONSULTAN	CONSULTANTS (I.E., PARTICIPATION/TRAVEL COSTS)	JIPATION/TRAVEL	L COSTS).
	ELECTRONEURO- MYOGRAPHER	ENMG	7,070.3	1399.64 1399.65		1994							
PHYSICIAN ASSISTANT COMMITTEE	PHYSICIAN ASSISTANT	PANCE	3519	1399.507	OA	2012		MODIFIED ANGOFF		EXAMINATIC AGENC	EXAMINATIONS ARE ADMINISTERED BY AN OUTSIDE AGENCY WITH NO EXPENSE TO THE STATE.	JISTERED BY AN TENSE TO THE ST	OUTSIDE TATE.
		NBPME PART I		1399.660									
PODIATRIC MEDICINE, Cal Iedrnia Roard of	E-PERMANENT	NBPME PART II		1399.660									
		NBPME PART III	2486 (A-C)	1399.660	OA; INTERNAL/ EXTERNAL REVIEW	2010		MODIFIED ANGOFF					
PROFESSIONAL FIDUCIARIES BUREAU	PROFESSIONAL FIDUCIARY (PF)	PROFESSIONAL FIDUCIARIES EXAM	6539	4500	EXTERNAL REVIEW EVERY 4 YEARS	2012	2012	EXPERT PANEL	×	EXAMINATION (CGC)	EXAMINATION IS ADMINISTERED BY AN OUTSIDE AGENCY (GGC) WITH NO EXPENSE TO THE STATE.	ED BY AN OUTS	IDE AGENCY ATE.
		EXAMINATION FOR PROFESSIONAL PRACTICE IN PSYCHOLOGY				2010	2010		×	SS	08	08	
PSYCHOLOGY, BOARD OF	PSYCHOLOGIST	CALIFORNIA PSYCHOLOGY SUPPLEMENTAL EXAMINATION / CALIFORNIA PSYCHOLOGY LAWS AND ETHICS EXAMINATION	2914	1387 ET SEQ	OA; EXTERNAL Review	2011	2004	MODIFIED ANGOFF	×	\$50	S47	\$113	
REGISTERED NURSING. BOARD OF	REGISTERED NURSE	NO.EX-RN	144 2736	1412	OA: INTERNAL/ EXTERNAL REVIEW; INTERIM 4 YEARS, FULL 8 YEARS	2011	2008	ITEM RESPONSE THEORY	×			\$29.2	

Perequisites for admittance to the examination are mandated by Business and Professions (B&P) Code and/or California Code of Regulations (CCR); and assessed using a number of methods, including valid occupational analyses, national standards, and regulatory review. CCR codes are Title 16 unless otherwise indirated.
 Methods used to establish passing scores vary across exam administrations, and are based on minimum competence criteria necessary for licensure.
 Included are costs for personnel required to perform these functions.

CITAMIMAXA	MAG2099 NOITANIMAX		PR	PREREQUISITES <sup>1</sup>	ITES <sup>1</sup>	EXAI	MINATION	EXAMINATION VALIDATION <sup>2</sup>	ION <sup>2</sup>	COS	COSTS (IN THOUSANDS)	HOUSAN	)S)³
EVAIMINAIIO	N PROGRAM		5	examination	on one	Exami	upational nation De	Occupational Analysis (OA) Examination Development (ED)	t (ED)	ber occ	per occurrence (po) or per year (py)	(po) or per (v	er year
	Tomos T	From Title	Mandating Code(s)	) Code(s)	, and a second	Most Recent	ED Linked	Passing Score	Ongoing Item	OA		TESTING	PROGRAM
	License lype(s)	EXAIII IIUE(S)	В&Р	CCR	Assessinent	OA	to OA	Method	Analysis	(P0)	(P0)	(PY)	EVALUATION (PO)
RESPIRATORY CARE BOARD OF CALIFORNIA	RESPIRATORY CARE PRACTITIONER	CERTIFIED RESPIRATORY THERAPIST	3740		OA; ONGOING INTERNAL REVIEW	2007	2009	MODIFIED ANGOFF	×			\$5	
	ALARM COMPANY OPERATOR	ALARM COMPANY QUALIFIED MANAGER	144 7599			2004	2009			\$34.5	\$25	\$14	
SECURITY AND INVESTIGATIVE SERVICES,	PRIVATE IWESTIGATOR	PRIVATE INVESTIGATOR	144 7525 7526 7527 7627.5	601 620	INTERNAL REVIEW OF QUALIFYING EXPERIENCE/	2004	2009	MODIFIED		\$34.5	\$25	831	
BUREAU UF	PRIVATE PATROL OPERATOR	PRIVATE PAIROL OPERATOR	144 7582 7582.9 7583		OA ONGOING	2004	2009			\$34.5	\$24	\$31	
	REPOSSESSOR	REPOSSESSOR QUALIFIED MANAGER	7503 7504			2004	2011			\$34.5	\$26	88	
	SPEECH-LANGUAGE PATHOLOGY	טומט סואמט דוד	2532.2	1399.		1999	1999	MODIFIED	×	098	N/A	N/A	
SPEECH-LANGUAGE PATHOLOGY AND AUDIOLOGY AND HEARING AID	AUDIOLOGY	ווור דואאוס טבווונס	2532.2 2532.25	152.3	OA: INTERNAL/ EXTERNAL REVIEW EVERY 5.7 VEARS	2008	2011	ANGOFF	×	860			
DISPENSERS BOARD	HEARING AID DISPENSER	HEARING AID DISPENSER WRITTEN/ PRACTICAL EXAMINATIONS	2538.25	1399.120	ראבאו	2007	2007	MODIFIED ANGOFF	×	\$82	345	\$53	N/A

Perequisites for admittance to the examination are mandated by Business and Professions (B&P) Code and/or California Code of Regulations (CCR); and assessed using a number of methods, including valid occupational analyses, national standards, and regulatory review. CCR codes are Title 16 unless otherwise indirated. Methods used to establish passing scores vary across exam administrations, and are based on minimum competence criteria necessary for licensure. Included are costs for personnel required to perform these functions.

EXAMINATIC	EXAMINATION PROGRAM	_	PR for 8	PREREQUISITES¹ for admittance to the examination	ITES¹ to the	EXA Occ Exami	MINATION upational nation De	EXAMINATION VALIDATION <sup>2</sup> Occupational Analysis (OA) Examination Development (ED)	ON <sup>2</sup> OA) t (ED)	COS.	COSTS (IN THOUSANDS) <sup>3</sup> per occurrence (po) or per year (py)	IOUSAN po) or po	DS)³ er year
	in one Tanaca		Mandatinį	Mandating Code(s)	1000	Most Recent	ED Linked	Passing Score	Ongoing Item	OA		TESTING	PROGRAM
	License Type(s)	EXAIII IIIB(S)	В&Р	CCR	Assessinem	0A	to OA	Method	Analysis	(P0)	(P0)	(PY)	CVALUATIUN (P0)
		NAVLE		2010.1 2014	OA	2009	2009						
	VETERINARIAN	CSB	4846.1 4846.2 4848	2015.2 2022 2023	OA	2001	2001		×	\$51		S	816
VETERINARY MEDICAL BOARD AND		VLE		2024 2025				G G					
REGISTERED VETERINARY TECHNICIAN EXAMINING COMMITTEE	VETERINARY TEMPORARY/ RECIPROCITY	VLE	4848	2021 2021.1 2021.3				MUDITED ANGOFF					
	REGISTERED VETERINARY Technician	RVT	4833 4839 4841.5	2065 2067 2068 2068.5 2068.5	DA	2004	2004		×		\$41	23	828
VOCATIONAL NURSING AND	VOCATIONAL NURSE	NATIONAL COUNCIL LICENSURE EXAMINATION FOR PRACTICAL NURSES	2866 (A-D)	2516 2521 2530(6) 2532 2533 2534 2534	OA; EXTERNAL REVIEW EVERY 3 YEARS	2009	2011	MODIFIED	×		83		
PSTOTATIKU, LEGTINUANIS, BOARD OF	PSYCHIATRIC TECHNICIAN	CALIFORNIA PSYCHIATRIC TECHNICIAN LICENSURE EXAM	4511 (A-D)	2575 2578 2585(G) 2586 2587 2587 2588	OA: EXTERNAL REVIEW EVERY 5 YEARS	2012	2011	ANGULL TIO	×	\$15.2	\$104.3	\$44.5	

Perequisites for admittance to the examination are mandated by Business and Professions (B&P) Code and/or California Code of Regulations (CCR); and assessed using a number of methods, including valid occupational analyses, national standards, and regulatory review. CCR codes are Title 16 unless otherwise indirated.
 Methods used to establish passing scores vary across exam administrations, and are based on minimum competence criteria necessary for licensure.
 Included are costs for personnel required to perform these functions.

# **Expenditure Caegories**

FISCAL YEAR 2010-11 NET EXPENDITURES (IN THOUSANDS)	(IN THOUSANDS)						
DCA 1111/1110	FUND NUMBER AND NAME	Personal Services	Operating Expenses	Subtotal (Month 13)	Less (-) Reimbursements	Less (-) Distributed Costs	Total Net Expenditures
1111 - BUREAUS & PROGRAMS							
ARBITRATION CERTIFICATION PROGRAM	0166 CERTIFICATION ACCOUNT	\$733	\$297	\$1,030	ς	ڼ	\$1,030
AUTOMOTIVE REPAIR, BUREAU OF	0421 VEHICLE INSPECTION AND REPAIR FUND	\$45,353	\$71,495	\$116,848	\$(654)	\$(71)	\$116,123
	0582 HIGH POLLUTER REPAIR OR REMOVAL ACCOUNT	\$4,246	\$36,398	\$40,644	Ŷ	٠	\$40,644
	3122 ENHANCED FLEET MODERNIZATION SUBACCOUNT	\$426	\$37,475	\$37,901	Ŷ	φ	\$37,901
	BAR - TOTAL	\$50,025	\$145,368	\$195,393	\$(654)	\$(71)	\$194,668
CEMETERY AND FUNERAL BUREAU	0717 CEMETERY FUND	\$1,308	\$802	\$2,110	\$(8)	\$(115)	\$1,987
	0750 STATE FUNERAL DIRECTORS AND EMBALMERS FUND	\$614	\$824	\$1,438	\$(3)	Ÿ	\$1,435
	CFB - T0TAL	\$1,922	\$1,626	\$3,548	\$(11)	\$(115)	\$3,422
ELECTRONIC AND APPLIANCE REPAIR, BUREAU OF	0325 ELECTRONIC AND APPLIANCE REPAIR FUND	\$873	\$1,856	\$2,729	\$(8)	\$(61)	\$2,660
HOME FURNISHINGS AND THERMAL INSULATION, BUREAU OF	0752 BUREAU OF HOME FURNISHINGS AND THERMAL INSULATION FUND	\$2,045	\$2,006	\$4,051	\$(2)	⊹	\$4,049
PRIVATE POSTSECONDARY EDUCATION, BUREAU FOR	0305 PRIVATE POSTSECONDARY EDUCATION ADMINISTRATION FUND	\$3,666	\$2,169	\$5,835			\$5,835
	0960 STUDENT TUITION RECOVERY FUND	Ÿ	\$223	\$223	Ÿ	Ÿ	\$223
	BPPE - TOTAL	\$3,666	\$2,392	\$6,058	Ŷ	φ	\$6,058
PROFESSIONAL FIDUCIARIES BUREAU	3108 PROFESSIONAL FIDUCIARY FUND	\$93	\$152	\$245	\$(4)	Ÿ	\$241
SECURITY AND INVESTIGATIVE SERVICES, BUREAU OF	0239 PRIVATE SECURITY SERVICES FUND	\$3,632	\$7,389	\$11,021	\$(572)	\$(104)	\$10,345
	0769 PRIVATE INVESTIGATOR FUND	\$216	\$389	\$605	\$(14)	<i>⊹</i> >	\$591
	BSIS - TOTAL	\$3,848	87,778	\$11,626	\$(586)	\$(104)	\$10,936
TELEPHONE MEDICAL ADVICE SERVICES BUREAU	0459 TELEPHONE MEDICAL ADVICE SERVICES FUND	\$117	\$30	\$147	⊹	Ÿ	\$147
TOTAL NET EXPENDITURES, 1111 - BUREAUS & PROGRAMS	AMS	\$63,322	\$161,505	\$224,827	\$(1,265)	\$(351)	\$223,211

# **Expenditure Caegories**

FISGAL YEAR 2010-11 NEI EAFENDITURES (IN INDUSANDS)							
DCA 1111/1110	FUND NUMBER AND NAME	Personal Services	Operating Expenses	Subtotal (Month 13)	Less (-) Reimbursements	Less (-) Distributed Gosts	Total Net Expenditures
1110 - REGULATORY BOARDS							
ACCOUNTANCY, CALIFORNIA BOARD OF	0704 ACCOUNTANCY FUND	\$6,118	\$4,320	\$10,438	\$(1,036)	φ.	\$9,402
ACUPUNCTURE BOARD	0108 ACUPUNCTURE FUND	\$501	\$1,417	\$1,918	\$(49)	\$	\$1,869
ARCHITECTS BOARD, CALIFORNIA	0706 CALIFORNIA ARCHITECTS BOARD FUND	\$1,343	\$1,410	\$2,753	\$(33)	\$(26)	\$2,694
ATHLETIC COMMISSION, STATE	0326 STATE ATHLETIC FUND	\$1,091	\$739	\$1,830	ŝ		\$1,830
	0492 STATE ATHLETIC COMMISSION NEUROLOGICAL EXAMINATION ACCOUNT	\$49	\$17	99\$	<i>.</i> '⊳		\$66
	9250 BOXERS' PENSION	\$38	\$362	\$400	ڼ		\$400
	ATCOM - TOTAL	\$1,178	\$1,118	\$2,296	ڼ	\$	\$2,296
BARBERING AND COSMETOLOGY, BOARD OF	OOG9 BARBERING & COSMETOLOGY FUND	\$6,092	\$11,065	\$17,157	\$(214)	φ.	\$16,943
BEHAVIORAL SCIENCES, BOARD OF	0773 BEHAVIORAL SCIENCE EXAMINERS FUND	\$2,955	\$4,509	\$7,464	\$(145)		\$7,319
	3085 MENTAL HEALTH SERVICES FUND	ς	Ŷ	ŝ	ڼ	φ.	ڼ
	BBS - TOTAL	\$2,955	\$4,480	\$7,464	\$(145)	φ	\$7,319
CONTRACTORS STATE LICENSE BOARD	0735 CONTRACTORS LICENSE FUND	\$28,693	\$25,458	\$54,151	\$(661)	φ.	\$53,490
	0093 CONSTRUCTION MANAGEMENT EDUCATION ACCOUNT (CMEA)	ς	\$134	\$134	φ.	φ.	\$134
	CSLB - TOTAL	\$28,693	\$25,592	\$54,285	\$(661)	φ	\$53,624
COURT REPORTERS BOARD OF CALIFORNIA	0771 COURT REPORTERS FUND	\$430	\$348	8778	\$(5)	φ.	\$773
	0410 TRANSCRIPT REIMBURSEMENT FUND	Ŷ	\$257	\$257	φ.	φ	\$257
	CRB - TOTAL	\$430	\$605	\$1,035	\$(5)	ψ	\$1,030
DENTAL HYGIENE COMMITTEE	3140 STATE DENTAL HYGIENE FUND	\$421	\$523	\$944	\$(2)	φ	\$942
DENTAL ASSISTANT PROGRAM	3142 STATE DENTAL ASSISTANT FUND	\$478	\$1,024	\$1,502	\$(3)	ψ	\$1,499
DENTAL BOARD OF CALIFORNIA	0741 STATE DENTISTRY FUND	\$5,061	\$5,251	\$10,312	\$(407)	φ	\$9,905
	3039 DENTALLY UNDERSERVED ACCOUNT	ŝ	\$25	\$25	ς	\$	\$25
	DBC - TOTAL	\$5,061	\$5,276	\$10,337	\$(407)	φ.	\$9,930
ENGINEERS AND LAND SURVEYORS, BOARD FOR PROFESSIONAL	0770 PROFESSIONAL ENGINEERS AND LAND SURVEYORS FUND	\$3,051	\$7,433	\$10,484	\$(48)	\$(68)	\$10,368
GEOLOGISTS AND GEOPHYSICISTS PROGRAM	0205 GEOLOGY AND GEOPHYSICS FUND	\$279	\$732	\$1,011	\$(4)	φ.	\$1,007
GUIDE DOGS FOR THE BLIND, STATE BOARD OF	0024 STATE BOARD OF GUIDE DOGS FOR THE BLIND FUND	\$117	\$58	\$175	Ϋ́		\$175

# **Expenditure Caegories**

OCCUPATION         CONDITIONAL BOARD         FEBORA MANAGER AND MANGE         PRESENTED BOARD         PRES	FISCAL YEAR 2010-11 NET EXPENDITURES (IN THOUSANDS)						
0208 HEARING AND DISPENSERS ACCOUNT         \$336           0757 LANDSCAPE ARCHITECTS FUND         \$341           0775 DISPENSING OPTICAMS FUND         \$41           0210 OUTPATIENT SETTING FUND         \$-           075 DISPENSING OPTICAMS FUND         \$-           075 LICENSED MIDWHERY FUND OF THE MEDICAL BOARD OF CALIFORNIA         \$21,457           MBC - TOTAL         \$21,457           MBC - TOTAL         \$21,457           MBC - TOTAL         \$21,488           3069 MATUROPATHIC DOCTORS FUND         \$86.9           0758 STATE OPTOMETRY FUND         \$86.9           0769 STATE OPTOMETRY FUND         \$58.98           0759 PHYSICAL THERAPY FUND         \$1,533           0759 PHYSICAL THERAPY FUND         \$1,533           0759 PHYSICAL THERAPY FUND         \$1,538           0759 PHYSICAL THERAPY FUND         \$1,018           0759 PHYSICAL THERAPY FUND         \$1,018           0759 PHYSICAL THERAPY FUND         \$1,018           0770 PHYSICIAN ASSISTANT FUND         \$1,018           0771 PERINARY MEDICAL BOARD CONTINGENT FUND         \$1,018           0771 VETERNIARY MEDICAL BOARD CONTINGENT FUND         \$369           0777 VETERNIARY MEDICAL BOARD CONTINGENT FICHINICIANS FUND         \$8,3675           0780 PSYCHIARIRC TECHNICIAN EXAMINERS FU	NAME	onal Services	Operating Expenses	Subtotal (Month 13)	Less (-) Reimbursements	Less (-) Distributed Costs	Total Net Expenditures
0757 LANDSCAPE ARCHITECTS FUND         \$336           0775 LANDSCAPE ARCHITECTS FUND         \$341           0775 LANDSCAPE ARCHITECTS FUND         \$41           0210 OUTPATIENT SETTING FUND OF THE MEDICAL BOARD         \$-           0755 LICENSED MIDWIFERY FUND OF THE MEDICAL BOARD OF CALIFORNIA         \$-           0755 LICENSED MIDWIFERY FUND OF THE MEDICAL BOARD OF CALIFORNIA         \$21,487           MBC - TOTAL         \$21,487           OTES STATE OPTOMETRY FUND         \$7,187           OTES BOARD CONTINGENT FUND         \$1,533           OTES BOARD OF REGISTERED NURSING FUND         \$1,018           OTES SPECKH-LANGUAGE FATHOLOGY AND AUDIOLOGY FUND         \$3,675           OTTO VETENIARRY MEDICAL BOARD CONTINGENT FUND         \$3,675							
0757 LANDSCAPE ARCHITECTS FUND         \$357           0175 DISPENSING OPTICIANS FUND         \$41           0210 OUTPATIENT SETTING FUND OF THE MEDICAL BOARD         \$-           0756 LICENSED MIDWIFERY FUND (REVENUE ONLY)         \$-           0756 LICENSED MIDWIFERY FUND (REVENUE ONLY)         \$-           0758 CONTINGENT FUND OF THE MEDICAL BOARD OF CALIFORNIA         \$21,457           MBC - TOTAL         \$21,498           3069 NATUROPATHIC DOCTORS FUND         \$654           0769 STATE OPTOMETRY FUND         \$654           0769 PHYSICAL THERAPY FUND         \$7,187           0769 PHYSICAL THERAPY FUND         \$1,533           0769 PHYSICAL THERAPY FUND         \$1,533           0769 PHYSICAL THERAPY FUND         \$1,018           0769 PHYSICAL THERAPY FUND         \$1,018           0769 PHYSICAL THERAPY FUND         \$1,018           0769 PHYSICAL THERAPY CARE FUND         \$1,018           0769 BOARD OF PODIATRIC MEDICINE FUND         \$1,018           0771 VETERINARRY MEDICAL BOARD CONTINGENT FUND         \$3674		\$336	\$265	\$601		ς	\$600
0775 DISPENSING OPTICIANS FUND         \$41           0210 OUTPATIENT SETTING FUND OF THE MEDICAL BOARD         \$-           0F CALIFORNIA         \$-           075 LICENSED MIDWHERY FUND OF THE MEDICAL BOARD OF CALIFORNIA         \$21,457           MBC - TOTAL         \$21,467           MBC - TOTAL         \$21,498           3005 NATUROPATHIC DOCTORS FUND         \$864           COSA STATE OPTOMERRY FUND         \$654           COSA STATE OPTOMERRY FUND         \$654           CONTINGENT FUND         \$7,187           COSA STATE OPTOMERRY FUND         \$7,187           COSA STATE OPTOMERRY FUND         \$7,187           CONTINGENT FUND         \$7,187           COSA OSTEOPATHIC MEDICINE FUND         \$1,533           COZBO PHYSICIAN ASSISTANT FUND         \$1,533           COZBO PHYSICAL THERAPY FUND         \$1,533           COZBO PHYSICAL THERAPY FUND         \$1,018           COZBO PHYSICAL THUD         \$1,018           COZBO PHYSICAL MEDICAL BOARD CONTINGENT FUND         \$1,018           COTGS SPEECH-LANGUAGE PATHOLOGY AND AUDIOLOGY FUND         \$3,675	0757 LANDSCAPE ARCHITECTS FUND	\$357	\$248	\$605	\$(3)	ψ	\$602
OCTO OUTPATIENT SETTING FUND OF THE MEDICAL BOARD OF CALLEGNRUIA OF CALLEGNRUIA OTTO LICENSED MIDWIFERY FUND (REVENUE ONLY) S- OTTO CCUPATIONAL THERAPY FUND SST 498 3069 NATUROPATHIC DOCTORS FUND SST 5069 3077 OCCUPATIONAL THERAPY FUND OTTO PHARMACY BOARD CONTINGENT FUND OTTO PHARMACY BOARD CONTINGENT FUND OTTO PHARMACY BOARD CONTINGENT FUND OTTO PHYSICAL THERAPY FUND OTTO PHYSICAL THERAPY FUND OTTO PHYSICAL THERAPY FUND OTTO PHYSICAL THERAPY FUND OTTO PHYSICAL THERAPY FUND OTTO PHYSICAL THERAPY FUND OTTO PHYSICAL THERAPY FUND OTTO PHYSICAL THERAPY FUND OTTO PHYSICAL THERAPY FUND OTTO PRESPIRATORY CARE FUND OTTO PRESPIRATORY CARE FUND OTTO VETERINARY MEDICAL BOARD CONTINGENT FUND OTTO VOCATIONAL UNDSING AND PSYCHIATRIC TECHNICIANS FUND OTTO VOCATIONAL UNDSING AND PSYCHIATRIC TECHNICIANS FUND OTTO VOCATIONAL UNDSING TECHNICIAN SHUD OTTO VOCATIONAL UNDSING TECHNICIAN SHUD VAND PSYCHIATRIC TECHNICIAN SHUD VAND PSYCHIATRIC TECHNICIAN SHUD VAND PSYCHIATRIC TECHNICIAN SHUD VAND PSYCHIATRIC TECHNICIAN SHUD VAND PSYCHIATRIC TECHNICIAN SHUD	0175 DISPENSING OPTICIANS FUND	\$41	\$160	\$201		٠٠	\$200
0755 LICENSED MIDWHERY FUND (REVENUE ONLY)         S-           0758 CONTINGENT FUND OF THE MEDICAL BOARD OF CALIFORNIA         \$21,498           MBC - TOTAL         \$21,498           3059 NATUROPATHIC DOCTORS FUND         \$86           3077 OCCUPATIONAL THERAPY FUND         \$619           0763 STATE OPTOMETRY FUND         \$654           0204 OSTEOPATHIC MEDICAL BOARD OF CALIFORNIA         \$588           CONTINGENT FUND         \$7.187           0769 PHYSICAL THERAPY FUND         \$1.533           0769 PHYSICAL THERAPY FUND         \$1.583           0769 PHYSICAL THERAPY FUND         \$1.583           0769 PHYSICAL THERAPY FUND         \$1.583           0290 BOARD OF PODIATRIC MEDICINE FUND         \$1.018           0759 PHYSICAL THERAPY FUND         \$8.364           0751 BOARD OF REGISTERED NURSING FUND         \$8.364           0761 BOARD OF REGISTERED NURSING FUND         \$3.281           0775 SPEECH-LANGUAGE PATHOLOGY AND AUDIOLOGY FUND         \$3.69           0777 VETERINARY MEDICAL BOARD CONTINGENT FUND         \$3.675           0778 VOCATIONAL NURSING AND PSYCHIATRIC TECHNICIAN EXAMINERS FUND         \$4.343           WNPTB - TOTAL         \$4.343	0210 OUTPATIENT SETTING FUND OF THE MEDICAL BOARD OF CALIFORNIA	\$	\$2	\$2	⊹	\$	\$2
0758 CONTINGENT FUND OF THE MEDICAL BOARD OF CALIFORNIA         \$21,457           MBC - TOTAL         \$21,498           3069 NATUROPATHIC DOCTORS FUND         \$86           3077 OCCUPATIONAL THERAPY FUND         \$654           07264 OSTEOPATHIC MEDICAL BOARD OF CALIFORNIA         \$654           07264 OSTEOPATHIC MEDICAL BOARD OF CALIFORNIA         \$658           07264 OSTEOPATHIC MEDICAL BOARD OF CALIFORNIA         \$7.187           0767 PHARMACY BOARD CONTINGENT FUND         \$7.187           0759 PHYSICIAN ASSISTANT FUND         \$1.533           0290 PHYSICIAN ASSISTANT FUND         \$1.018           0759 PHYSICIAN ASSISTANT FUND         \$8.364           0750 PHYSICIAN ASSISTANT FUND         \$1.018           0751 BOARD OF PODIATRIC MEDICINE FUND         \$1.018           0751 BOARD OF REGISTERED NURSING FUND         \$3.369           0770 VETERINARY MEDICAL BOARD CONTINGENT FUND         \$3.474           0777 VETERINARY MEDICAL BOARD CONTINGENT FUND         \$3.675           0779 VOCATIONAL NURSING AND PSYCHIATRIC TECHNICIANS FUND         \$4.343           VNPTB - TOTAL         \$4.343	0755 LICENSED MIDWIFERY FUND (REVENUE ONLY)	\cdot \cdot	\$	\$	\$	٠٠	\$
MBC - TOTAL         \$21,488           3069 NATUROPATHIC DOCTORS FUND         \$86           3017 OCCUPATIONAL THERAPY FUND         \$619           0763 STATE OPTOMETRY FUND         \$619           0764 OSTEOPATHIC MEDICAL BOARD OF CALIFORNIA         \$558           0264 OSTEOPATHIC MEDICAL BOARD OF CALIFORNIA         \$558           0767 PHARMACY BOARD CONTINGENT FUND         \$7,187           0759 PHYSICIAL THERAPY FUND         \$1,533           0280 PHYSICIAL THERAPY FUND         \$1,533           0280 PHYSICIAN ASSISTANT FUND         \$1,533           0280 PHYSICIAN ASSISTANT FUND         \$1,281           0759 BOARD OF REDISTERED NURSING FUND         \$1,281           0761 BOARD OF REDISTERED NURSING FUND         \$1,281           0763 SPEECH-LANGUAGE PATHOLOGY AND AUDIOLOGY FUND         \$3,675           0777 VETERINARY MEDICAL BOARD CONTINGENT FUND         \$3,675           0778 VOCATIONAL NURSING AND PAUDICAL BOARD CONTINGENT FUND         \$668           AND PSYCHIATRIC TECHNICIAN EXAMINERS FUND         \$4,343	OF THE MEDICAL BOARD OF CALIFORNIA	\$21,457	\$31,312	\$52,769	\$(1,749)	\$(780)	\$50,240
3069 NATUROPATHIC DOCTORS FUND         \$86           3017 OCCUPATIONAL THERAPY FUND         \$619           0763 STATE OPTOMETRY FUND         \$584           07264 OSTEOPATHIC MEDICAL BOARD OF CALIFORNIA         \$588           CONTINGENT FUND         \$7,187           0767 PHARMACY BOARD CONTINGENT FUND         \$1,533           0759 PHYSICAL THERAPY FUND         \$398           02280 PHYSICAL THERAPY FUND         \$1,018           0759 PHYSICAN ASSISTANT FUND         \$1,018           0750 PHYSICAN ASSISTANT FUND         \$1,018           0751 BOARD OF PODIATRIC MEDICINE FUND         \$1,018           0761 BOARD OF REGISTERED NURSING FUND         \$1,281           0761 BOARD OF REGISTERED NURSING FUND         \$1,281           0770 VETERINARY MEDICAL BOARD CONTINGENT FUND         \$3.675           0777 VETERINARY MEDICAL BOARD CONTINGENT FUND         \$3.675           0778 VOCATIONAL NURSING AND PSYCHIATRIC TECHNICIANS FUND         \$4,343           VNPTB - TOTAL         \$4,343		\$21,498	\$31,474	\$52,972	\$(1,750)	\$(780)	\$50,442
3017 OCCUPATIONAL THERAPY FUND         \$619           0763 STATE OPTOMETRY FUND         \$654           0264 OSTEOPATHIC MEDICAL BOARD OF CALIFORNIA         \$588           0264 OSTEOPATHIC MEDICAL BOARD OF CALIFORNIA         \$7.187           0767 PHARMACY BOARD CONTINGENT FUND         \$7.187           0759 PHYSICAL THERAPY FUND         \$398           0280 PHYSICAL THERAPY FUND         \$3.584           0295 BOARD OF PODIATRIC MEDICINE FUND         \$1.018           0310 PSYCHOLOGY FUND         \$1.281           0310 PSYCHOLOGY FUND         \$3.564           0319 RESPIRATORY CARE FUND         \$3.364           0376 SPEECH-LANGUAGE PATHOLOGY AND AUDIOLOGY FUND         \$3.569           0777 VETERINARY MEDICAL BOARD CONTINGENT FUND         \$3.675           0778 VOCATIONAL NURSING AND PSYCHIATRIC TECHNICIANS FUND         \$5.675           0780 PSYCHIATRIC TECHNICIAN EXAMINERS FUND         \$4.343	3069 NATUROPATHIC DOCTORS FUND	\$86	\$24	\$110	\$(6)	ڼ	\$104
0763 STATE OPTOMETRY FUND       \$654         0264 OSTEOPATHIC MEDICAL BOARD OF CALIFORNIA       \$588         CONTINGENT FUND       \$7187         0759 PHYSICAL THERAPY FUND       \$1,533         0280 PHYSICAL THERAPY FUND       \$398         0295 BOARD OF PODIATRIC MEDICINE FUND       \$421         0310 PSYCHOLOGY FUND       \$1,018         0761 BOARD OF REBISTERED NURSING FUND       \$1,018         0771 VETERINARY MEDICAL BOARD CONTINGENT FUND       \$3,564         0777 VETERINARY MEDICAL BOARD CONTINGENT FUND       \$3,675         0779 VOCATIONAL NURSING AND PSYCHIATRIC TECHNICIANS FUND       \$3,675         0779 VOCATIONAL NURSING AND PSYCHIATRIC TECHNICIANS FUND       \$68         AND PSYCHIATRIC TECHNICIAN EXAMINERS FUND       \$4,343	3017 OCCUPATIONAL THERAPY FUND	\$619	\$675	\$1,294	\$(27)	ς	\$1,267
0264 OSTEOPATHIC MEDICAL BOARD OF CALIFORNIA       \$588         CONTINGENT FUND       \$7.187         0767 PHARMACY BOARD CONTINGENT FUND       \$1.533         0759 PHYSICIAN ASSISTANT FUND       \$398         0295 BOARD OF PODIATRIC MEDICINE FUND       \$421         0310 PSYCHOLOGY FUND       \$1.018         0761 BOARD OF REGISTERED NURSING FUND       \$8.364         0319 RESPIRATORY CARE FUND       \$3.509         0777 VETERINARY MEDICAL BOARD CONTINGENT FUND       \$3.569         0777 VETERINARY MEDICAL BOARD CONTINGENT FUND       \$3.567         0779 VOCATIONAL NURSING AND PSYCHIATRIC TECHNICIANS FUND       \$3.657         0780 PSYCHIATRIC TECHNICIAN EXAMINERS FUND       \$6.68         AND PSYCHIATRIC TECHNICIAN EXAMINERS FUND       \$4.343	/ FUND	\$654	\$674	\$1,328	\$(52)	٠٠	\$1,276
0767 PHARMACY BOARD CONTINGENT FUND         \$7.187           0759 PHYSICAL THERAPY FUND         \$1.533           0280 PHYSICAL THERAPY FUND         \$388           0295 BOARD OF PODIATRIC MEDICINE FUND         \$421           0310 PSYCHOLOGY FUND         \$1.018           0761 BOARD OF REGISTERED NURSING FUND         \$8.364           0319 RESPIRATORY CARE FUND         \$1.281           0376 SPEECH-LANGUAGE PATHOLOGY AND AUDIOLOGY FUND         \$3.69           0777 VETERINARY MEDICAL BOARD CONTINGENT FUND         \$3.675           0779 VOCATIONAL NURSING AND PSYCHIATRIC TECHNICIANS FUND         \$3.675           0780 PSYCHIATRIC TECHNICIAN EXAMINERS FUND         \$6.34343           VNPTB - TOTAL         \$4.343		\$588	\$1,029	\$1,617	\$(92)	\$	\$1,525
0759 PHYSICAL THERAPY FUND         \$1,533           0280 PHYSICAL THERAPY FUND         \$398           0295 BOARD OF PODIATRIC MEDICINE FUND         \$421           0310 PSYCHOLOGY FUND         \$1,018           0761 BOARD OF REBISTERED NURSING FUND         \$1,281           0376 SPEECH-LANGUAGE PATHOLOGY AND AUDIOLOGY FUND         \$3,589           0777 VETERINARY MEDICAL BOARD CONTINGENT FUND         \$814           0779 VOCATIONAL NURSING AND PSYCHIATRIC TECHNICIANS FUND         \$3,675           07780 PSYCHIATRIC TECHNICIAN EXAMINERS FUND         \$668           AND PSYCHIATRIC TECHNICIAN EXAMINERS FUND         \$4,343		\$7,187	\$6,469	\$13,656	\$(687)		\$12,969
0280 PHYSICIAN ASSISTANT FUND 0295 BOARD OF PODIATRIC MEDICINE FUND 0310 PSYCHOLOGY FUND 0761 BOARD OF REBISTERED NURSING FUND 0761 BOARD OF REBISTERED NURSING FUND 0319 RESPIRATORY CARE FUND 0376 SPEECH-LANGUAGE PATHOLOGY AND AUDIOLOGY FUND 0376 SPEECH-LANGUAGE PATHOLOGY AND AUDIOLOGY FUND 0777 VETERINARY MEDICAL BOARD CONTINGENT FUND 0779 VOCATIONAL NURSING AND PSYCHIATRIC TECHNICIANS FUN		\$1,533	\$1,809	\$3,342	\$(88)	ς	\$3,254
0295 BOARD OF PODIATRIC MEDICINE FUND       \$421         0310 PSYCHOLOGY FUND       \$1,018         0761 BOARD OF REGISTERED NURSING FUND       \$8,364         0319 RESPIRATORY CARE FUND       \$1,281         0376 SPEECH-LANGUAGE PATHOLOGY AND AUDIOLOGY FUND       \$369         0777 VETERINARY MEDICAL BOARD CONTINGENT FUND       \$814         0779 VOCATIONAL NURSING AND PSYCHIATRIC TECHNICIANS FUND       \$3,675         0780 PSYCHIATRIC TECHNICIAN EXAMINERS FUND       \$668         AND PSYCHIATRIC TECHNICIAN EXAMINERS FUND       \$4,343		\$398	\$777	\$1,175	\$(86)	ڼ	\$1,089
0310 PSYCHOLOGY FUND 0761 BOARD OF REGISTERED NURSING FUND 0319 RESPIRATORY CARE FUND 0376 SPEECH-LANGUAGE PATHOLOGY AND AUDIOLOGY FUND 0777 VETERINARY MEDICAL BOARD CONTINGENT FUND 0777 VETERINARY MEDICAL BOARD CONTINGENT FUND 0779 VOCATIONAL NURSING AND PSYCHIATRIC TECHNICIANS FUND 0780 PSYCHIATRIC TECHNICIAN EXAMINERS FUND AND PSYCHIATRIC TECHNICIAN EXAMINERS FUND 0780 FSYCHIATRIC TECHNICIAN EXAMINERS FUND 85.675 0780 PSYCHIATRIC TECHNICIAN EXAMINERS FUND 85.675		\$421	\$575	986\$	\$(77)	ڼ	\$919
0761 BOARD OF REGISTERED NURSING FUND 0319 RESPIRATORY CARE FUND 0376 SPEECH-LANGUAGE PATHOLOGY AND AUDIOLOGY FUND S369 0777 VETERINARY MEDICAL BOARD CONTINGENT FUND S814 0779 VOCATIONAL NURSING AND PSYCHIATRIC TECHNICIANS FUND S3,675 0780 PSYCHIATRIC TECHNICIANS ACCOUNT, VOCATIONAL NURSING AND PSYCHIATRIC TECHNICIAN EXAMINERS FUND WNPTB - TOTAL S4,343		\$1,018	\$2,282	\$3,300	\$(139)		\$3,161
0319 RESPIRATORY CARE FUND 0376 SPEECH-LANGUAGE PATHOLOGY AND AUDIOLOGY FUND 0376 SPEECH-LANGUAGE PATHOLOGY AND AUDIOLOGY FUND 0777 VETERINARY MEDICAL BOARD CONTINGENT FUND 0779 VOCATIONAL NURSING AND PSYCHIATRIC TECHNICIANS FUND 0780 PSYCHIATRIC TECHNICIANS ACCOUNT, VOCATIONAL NURSING AND PSYCHIATRIC TECHNICIAN EXAMINERS FUND WNPTB - TOTAL 84.343		\$8,364	\$20,298	\$28,662	\$(1,448)	Ŷ	\$27,214
0376 SPEECH-LANGUAGE PATHOLOGY AND AUDIOLOGY FUND \$369  0777 VETERINARY MEDICAL BOARD CONTINGENT FUND \$814  0779 VOCATIONAL NURSING AND PSYCHIATRIC TECHNICIANS FUND \$3.675  0780 PSYCHIATRIC TECHNICIANS ACCOUNT, VOCATIONAL NURSING \$668  AND PSYCHIATRIC TECHNICIAN EXAMINERS FUND  WNPTB - TOTAL \$4,343		\$1,281	\$1,409	\$2,690	\$(219)	Ŷ	\$2,471
0777 VETERINARY MEDICAL BOARD CONTINGENT FUND \$814  0779 VOCATIONAL NURSING AND PSYCHIATRIC TECHNICIANS FUND \$3.675  0780 PSYCHIATRIC TECHNICIANS ACCOUNT, VOCATIONAL NURSING \$568  AND PSYCHIATRIC TECHNICIAN EXAMINERS FUND  VNPTB - TOTAL \$4.343		\$369	\$416	\$785	\$(19)	ڼ	\$766
0779 YOCATIONAL NURSING AND PSYCHIATRIC TECHNICIANS FUND S3.675 0780 PSYCHIATRIC TECHNICIANS ACCOUNT, VOCATIONAL NURSING S668 AND PSYCHIATRIC TECHNICIAN EXAMINERS FUND YNPTB - TOTAL S4.343		\$814	\$1,878	\$2,692	\$(95)	ڼ	\$2,597
\$668 \$4,343	0779 VOCATIONAL NURSING AND PSYCHIATRIC TECHNICIANS FUND	\$3,675	\$6,057	\$9,732	\$(161)	\$(37)	\$9,534
84,343		\$668	\$1,183	\$1,851	\$(48)	٠	\$1,803
		\$4,343	\$7,240	\$11,583	\$(209)	\$(37)	\$11,337
TOTAL NET EXPENDITURES, 1110 - REGULATORY BOARDS \$142		\$106,583	\$142,624	\$249,207	\$(7,605)	\$(911)	\$240,691

# **Fund Conditions**

FISCAL YEAR 2010-11 - FUND CONDITIONS (IN THOUSANDS)	IN THOUSANDS)						
DCA 1111/1110	FUND NUMBER AND NAME	Total Reserves July 1 [a]	Total Revenues	Transfers	Total Expenditures [b]	Reserve June 30	Estimated Months of Reserve
1111 - BUREAUS & PROGRAMS							-
ARBITRATION CERTIFICATION PROGRAM	O166 CERTIFICATION ACCOUNT	\$970	\$1,114	φ	\$1,030	\$1,054	11.2
AUTOMOTIVE REPAIR, BUREAU OF	0421 VEHICLE INSPECTION AND REPAIR FUND	\$62,414	\$118,983	Ϋ	\$116,123	\$65,274	9.0
	0582 HIGH POLLUTER REPAIR OR REMOVAL ACCOUNT	\$11,885	\$36,298	<i>ي</i>	\$40,644	\$7,539	2.1
	3122 ENHANGED FLEET MODERNIZATION SUBACCOUNT	\$5,513	\$31,303	\$20,000	\$37,901	\$18,915	6.2
CEMETERY AND FUNERAL BUREAU	0717 GEMETERY FUND	\$2,201	\$2,141	Ÿ	\$1,987	\$2,355	12.1
	0750 STATE FUNERAL DIRECTORS AND EMBALMERS FUND	\$1,953	\$1,261	Ŷ	\$1,435	\$1,779	12.2
ELECTRONIC AND APPLIANCE REPAIR, BUREAU OF	0325 ELECTRONIC AND APPLIANCE REPAIR FUND	\$2,270	\$2,303	Ŷ	\$2,660	\$1,913	9.3
HOME FURNISHINGS AND THERMAL INSULATION, BUREAU OF	0752 BUREAU OF HOME FURNISHINGS AND THERMAL INSULATION FUND	\$3,741	\$4,071	\$(1,500)	\$4,049	\$2,263	5.8
PRIVATE POSTSECONDARY EDUCATION, BUREAU FOR	0305 PRIVATE POSTSECONDARY EDUCATION ADMINISTRATION FUND	\$6,473	\$10,696	\$(3,000)	\$5,835	\$8,334	12.1
	0960 STUDENT TUITION RECOVERY FUND	\$11,937	\$10,524	Ŷ	\$223	\$22,238	97.8
PROFESSIONAL FIDUCIARIES BUREAU	3108 PROFESSIONAL FIDUCIARY FUND	\$58	\$420	φ	\$241	\$237	6.3
SECURITY AND INVESTIGATIVE SERVICES, BUREAU OF	0239 PRIVATE SECURITY SERVICES FUND	\$9,721	\$11,033	\$(4,000)	\$10,345	\$6,409	6.9
	0769 PRIVATE INVESTIGATOR FUND	\$1,700	\$778	\$(1,500)	\$591	\$387	8.7
TELEPHONE MEDICAL ADVICE SERVICES BUREAU	0459 TELEPHONE MEDICAL ADVICE SERVICES FUND	\$689	\$145	\$	\$147	\$687	53.5

<sup>[</sup>a] Total reserves July 1 includes prior year adjustment. [b] Expenditures in fund conditions include SCO and/or other charges that are not included in final Month 13 CALSTARs expenditure totals.

#### **Fund Conditions**

FISCAL YEAR 2010-11 - FUND CONDITIONS (IN THOUSANDS)	(IN THOUSANDS)						
DCA 1111/1110	FUND NUMBER AND NAME	Total Reserves July 1 [a]	Total Revenues	Transfers	Total Expenditures [b]	Reserve June 30	Estimated Months of Reserve
1110 - REGULATORY BOARDS							
ACCOUNTANCY, CALIFORNIA BOARD OF	0704 ACCOUNTANCY FUND	\$14,651	\$10,052	\$(1,000)	\$9,402	\$14,301	15.4
ACUPUNCTURE BOARD	0108 ACUPUNCTURE FUND	\$5,830	\$2,406	\$(5,000)	\$1,869	\$1,367	6.0
ARCHITECTS BOARD, CALIFORNIA	0706 CALIFORNIA ARCHITECTS BOARD FUND	\$2,580	\$4,156	\$	\$2,694	\$4,042	13.0
ATHLETIC COMMISSION, STATE	0326 STATE ATHLETIC FUND	\$466	\$1,387	\$	\$1,830	\$23	0.2
	0492 STATE ATHLETIC COMMISSION NEUROLOGICAL EXAMINATION ACCOUNT	669\$	\$79	\$	99\$	\$712	70.6
	9250 BOXERS PENSION FUND	\$26	\$591	\$	\$400	\$217	25.0
BARBERING AND COSMETOLOGY, BOARD OF	0069 BARBERING & COSMETOLOGY FUND	\$16,081	\$21,855	\$(11,000)	\$16,943	\$9,993	6.0
BEHAVIORAL SCIENCES, BOARD OF	0773 BEHAVIORAL SCIENCES EXAMINERS FUND	\$4,626	\$7,791	\$(3,300)	\$7,319	\$1,798	2.7
CONTRACTORS STATE LICENSE BOARD	0735 CONTRACTORS LICENSE FUND	\$15,240	\$54,917	\$10,000	\$53,490	\$26,667	5.4
	0093 CONSTRUCTION MANAGEMENT EDUCATION ACCOUNT (CMEA)	\$336	\$57	\$	\$134	\$259	22.9
COURT REPORTERS BOARD OF CALIFORNIA	0771 COURT REPORTERS FUND	\$1,365	\$1,002	\$(250)	\$773	\$1,344	20.8
	0410 TRANSCRIPT REIMBURSEMENT FUND	\$289	53	\$250	\$257	\$283	10.8
DENTAL HYGIENE COMMITTEE	3140 STATE DENTAL HYGIENE COMMITTEE	\$711	\$1,119	\$	\$942	\$888	7.5
DENTAL ASSISTANT PROGRAM	3142 STATE DENTAL ASSISTANT FUND	\$2,310	\$1,634	\$	\$1,499	\$2,445	16.8
DENTAL BOARD OF CALIFORNIA	0741 STATE DENTISTRY FUND	\$6,159	\$8,226	\$1,700	39,905	\$6,180	6.4
	3039 DENTALLY UNDERSERVED ACCOUNT	\$1,979	\$7		\$25	\$1,961	0:0
ENGINEERS AND LAND SURVEYORS, BOARD FOR PROFESSIONAL	0770 PROFESSIONAL ENGINEERS AND LAND SURVEYORS FUND	\$5,978	\$10,087	\$(5,000)	\$10,368	269\$	0.9
GEOLOGISTS AND GEOPHYSICISTS PROGRAM	0205 GEOLOGY AND GEOPHYSICS FUND	\$1,061	2987	\$	\$1,007	\$1,041	9.1
GUIDE DOGS FOR THE BLIND, STATE BOARD OF	0024 STATE BOARD OF GUIDE DOGS FOR THE BLIND FUND	\$195	\$144	\$	\$175	\$164	9.9
HEARING AID DISPENSERS COMMITTEE	0208 HEARING AID DISPENSERS ACCOUNT	\$735	\$252	\$(387)	\$600	φ	0:0
LANDSCAPE ARCHITECTS TECHNICAL COMMITTEE	0757 LANDSCAPE ARCHITECTS FUND	\$2,109	8778	\$	\$602	\$2,285	24.2

<sup>[</sup>a] Total reserves July 1 includes prior year adjustment. [b] Expenditures in fund conditions include SCO and/or other charges that are not included in final Month 13 CALSTARs expenditure totals.

#### **Fund Conditions**

FISCAL YEAR 2010-11 - FUND CONDITIONS (IN THOUSANDS)	N THOUSANDS)						
DGA 1111/1110	FUND NUMBER AND NAME	Total Reserves July 1 [a]	Total Revenues	Transfers	Total Expenditures [b]	Reserve June 30	Estimated Months of Reserve
1110 - REGULATORY BOARDS							
MEDICAL BOARD OF CALIFORNIA	0175 DISPENSING OPTICIANS FUND	\$359	\$186	Ÿ	\$200	\$345	12.1
	O210 OUTPATIENT SETTING FUND OF THE MEDICAL BOARD OF CALIFORNIA	\$260	23	ڼ	\$2	\$259	115.1
	0755 LICENSED MIDWIFERY FUND	\$153	\$34	Ÿ	\$	\$187	93.5
	0758 CONTINGENT FUND OF THE MEDICAL BOARD OF CALIFORNIA	\$30,996	\$52,857	\$(9,000)	\$50,240	\$24,613	5.2
NATUROPATHIC MEDICINE COMMITTEE	3069 NATUROPATHIC DOCTOR'S FUND	\$277	\$189	Ÿ	\$104	\$362	25.0
OCCUPATIONAL THERAPY, CALIFORNIA BOARD OF	3017 OCCUPATIONAL THERAPY FUND	988\$	\$979	Ÿ	\$1,267	809\$	5.4
OPTOMETRY, STATE BOARD OF	0763 STATE OPTOMETRY FUND	\$1,520	\$1,717	\$(1,000)	\$1,276	\$961	6.7
OSTEOPATHIC MEDICAL BOARD OF CALIFORNIA	0264 OSTEOPATHIC MEDICAL BOARD OF CALIFORNIA CONTINGENT FUND	\$4,450	\$1,468	\$(1,500)	\$1,525	\$2,893	19.6
PHARMACY, CALIFORNIA STATE BOARD OF	0767 PHARMACY BOARD CONTINGENT FUND	\$13,823	\$12,703	Ÿ	\$12,969	\$13,557	10.8
PHYSICAL THERAPY BOARD	0759 PHYSICAL THERAPY FUND	\$2,420	\$3,246	\$(1,500)	\$3,254	\$912	3.4
PHYSICIAN ASSISTANT COMMITTEE	0280 PHYSICIAN ASSISTANT FUND	\$2,195	\$1,367	\$(1,500)	\$1,089	\$973	8.2
PODIATRIC MEDICINE, CALIFORNIA BOARD OF	0295 BOARD OF PODIATRIC MEDICINE FUND	\$857	\$921	φ	\$919	\$859	2.3
PSYCHOLOGY, BOARD OF	0310 PSYCHOLOGY FUND	\$4,169	\$3,612	Ÿ	\$3,161	\$4,620	12.5
REGISTERED NURSING, BOARD OF	0761 BOARD OF REGISTERED NURSING FUND	\$13,347	\$32,163	\$(11,300)	\$27,214	966'98	2.8
RESPIRATORY CARE BOARD	0319 RESPIRATORY CARE FUND	\$2,213	\$2,659	ڼ	\$2,471	\$2,401	9.1
SPEECH-LANGUAGE PATHOLOGY & AUDIOLOGY BOARD	0376 SPEECH-LANGUAGE PATHOLOGY AND AUDIOLOGY FUND	\$1,161	\$1,613	\$(1,150)	\$766	\$858	11.9
VETERINARY MEDICAL BOARD	0777 VETERINARY MEDICAL BOARD FUND	\$1,962	\$2,955	φ	\$2,597	\$2,320	8:6
VOCATIONAL NURSING AND PSYCHIATRIC TECHNICIANS, BOARD OF	0779 VOCATIONAL NURSE EXAMINERS FUND	\$8,611	\$9,901	Ÿ	\$9,534	\$8,978	10.5
	0780 PSYCHIATRIC TECHNICIANS ACCOUNT, VOCATIONAL NURSE AND PSYCHIATRIC TECHNICIAN EXAMINERS FUND	\$1,978	\$1,730	ڼ	\$1,803	\$1,905	

[a] Total reserves July 1 includes prior year adjustment.
 [b] Expenditures in fund conditions include SCO and/or other charges that are not included in final Month 13 CALSTARs expenditure totals.

FISCAL YEAR 2010-11 — REVENUE CATEGORIES (IN THOUSANDS)	EGORIES (IN THOUSANDS)								
DGA 1111/1110	FUND NUMBER AND NAME	Other Licensing and Regulatory Fees, Fines, and Penalties (125600)	Initial Licensing Fees (125700)	Renewal Fees (125800)	Delinquent Fees (125900)	Interest (150300)	Miscellaneous Other Revenue	Total Revenues	Total Transfers
1111 - BUREAUS & PROGRAMS									
ARBITRATION CERTIFICATION PROGRAM	0166 CERTIFICATION ACCOUNT	\$1,111	ς,	ς	ψ	\$3	φ	\$1,114	ψ
AUTOMOTIVE REPAIR, BUREAU OF	0421 VEHICLE INSPECTION AND REPAIR FUND	\$1,483	\$108,749	\$7,424	\$247	\$287	\$793	\$118,983	Ÿ
	0582 HIGH POLLUTER REPAIR OR REMOVAL ACCOUNT	\$735	\$35,458	Ŷ	Ŷ	\$38	29\$	\$36,298	Ŷ
	3122 ENHANGED FLEET MODERNIZATION SUBACCOUNT	\$31,148	Ÿ	Ϋ	φ	\$155	Ϋ	\$31,303	\$20,000
	BAR - TOTAL	\$33,366	\$144,207	\$7,424	\$247	\$325	098\$	\$186,584	Ÿ
CEMETERY AND FUNERAL BUREAU	0717 CEMETERY FUND	\$1,680	\$107	\$338	S7	\$9	Ϋ	\$2,141	Ÿ
	0750 FUNERAL DIRECTORS AND EMBALMERS FUND	\$147	\$84	\$987	\$35	57	12	\$1,261	Ÿ
	CFB - TOTAL	\$1,827	\$191	\$1,325	\$42	\$16	12	\$3,402	Ÿ
ELECTRONIC AND APPLANCE REPAIR, BUREAU OF	0325 ELECTRONIC AND APPLIANCE REPAIR FUND	٠	\$323	\$1,903	298	\$9	φ	\$2,302	Ŷ
HOME FURNISHINGS AND THERMAL INSULATION, BUREAU OF	0752 BUREAU OF HOME FURNISHINGS AND THERMAL INSULATION FUND	\$28	\$767	\$3,168	\$94	\$10	\$4	\$4,071	\$(1,500)
PRIVATE POSTSECONDARY EDUCATION, BUREAU FOR	0305 PRIVATE POSTSECONDARY EDUCATION ADMINISTRA- TION FUND	ڼ	\$816	\$9,397	\$459	\$22	\$2	\$10,696	\$(3,000)
	0960 STUDENT TUITION RECOVERY FUND	Ÿ	φ	Ÿ	Ÿ	φ	10,624	\$10,624	Ÿ
	BPPE - TOTAL	Ÿ	\$816	\$9,397	\$459	\$22	\$10,626	\$21,320	\$(3,000)
PROFESSIONAL FIDUCIARIES BUREAU	3108 PROFESSIONAL FIDUCIARY FUND	Ÿ	\$112	\$306	\$1	S1		\$420	⊹
SECURITY AND INVESTIGATIVE SERVICES, BUREAU OF	0239 PRIVATE SECURITY SERVICES FUND	\$571	\$4,900	\$5,317	\$195	\$24	\$26	\$11,033	\$(4,000)
	0769 PRIVATE INVESTIGATOR FUND	\$19	\$129	\$602	\$24	\$3	IS.	8778	\$(1,500)
	BSIS - TOTAL	\$590	\$5,029	\$5,919	\$219	\$27	\$27	\$11,811	\$(5,500)
TELEPHONE MEDICAL ADVICE SERVICES BUREAU	0459 TELEPHONE MEDICAL ADVICE SERVICES FUND	-'s	\$38	\$105	⊹	\$2	\$	\$145	⊹
TOTAL REVENUES, 1111 - BUREAUS & PROGRAMS	NS	\$36,922	\$151,483	\$29,547	\$1,129	\$570	\$11,518	\$231,169	\$10,000

FISCAL YEAR 2010-11 — REVENUE CATEGORIES (IN THOUSAN	GORIES (IN THOUSANDS)								
DGA 1111/1110	FUND NUMBER AND NAME	Other Licensing and Regulatory Fees, Fines, and Penalties (125600)	Initial Licensing Fees (125700)	Renewal Fees (125800)	Delinquent Fees (125900)	Interest (150300)	Miscellaneous Other Revenue	Total Revenues	Transfers
1110 - REGULATORY BOARDS									
ACCOUNTANCY, CALIFORNIA BOARD OF	0704 ACCOUNTANCY FUND	\$167	\$4,622	\$4,963	\$244	\$48	88	\$10,052	\$(1,000)
ACUPUNCTURE BOARD	0108 ACUPUNCTURE FUND	\$49	\$748	\$1,588	\$11	\$7	\$3	\$2,406	\$(5,000)
ARCHITECTS BOARD, CALIFORNIA	0706 CALIFORNIA ARCHITECTS BOARD FUND	\$655	\$386,150	\$3,643,338	\$107,000	\$15,175	\$3,237	\$4,155,555	\$
ATHLETIC COMMISSION, STATE	0326 ATHLETIC COMMISSION FUND	\$1,175	\$126	\$82	ψ.	\$2	\$1	\$1,386	ŝ
	0492 STATE ATHLETIC COMMISSION NEUROLOGICAL EXAMINATION ACCOUNT	\$79	Ϋ́	\$	\$	<i>.</i> '⊳	Ş	\$79	ς
	9250 BOXERS PENSION FUND	\$591	Ÿ	⊹	Ÿ		\$	\$591	Ş
	ATCOM - TOTAL	\$1,845	\$126	\$82	Ϋ	\$2	S	\$2,056	Ŷ
BARBERING AND COSMETOLOGY, BOARD OF	0069 BARBERING AND COSMETOLOGY FUND	\$5,735	\$4,943	\$10,390	\$717	\$31	\$39	\$21,855	\$(11,000)
BEHAVIORAL SCIENCES, BOARD OF	0773 BEHAVIORAL SCIENCE EXAMINERS FUND	\$84	\$3,142	\$4,477	\$68	\$10	\$10	\$7,791	\$(3,300)
CONTRACTORS STATE LICENSE BOARD	0735 CONTRACTORS LICENSE FUND	\$121	\$10,333	\$40,072	\$2,495	\$94	\$1,802	\$54,917	\$10,000
	0093 CONSTRUCTION MANAGEMENT EDUCATION ACCOUNT (CMEA)	Ÿ	\$56	\$	\$	\$1		\$57	\cdot \cdot
	CSLB - TOTAL	\$121	\$10,389	\$40,072	\$2,495	\$95	\$1,802	\$54,974	\$10,000
COURT REPORTERS BOARD OF CALIFORNIA	0771 COURT REPORTERS FUND	\$19	\$37	\$920	\$19	9\$	\$1	\$1,002	\$(250)
	0410 TRANSCRIPT REIMBURSEMENT FUND	స	\$	Ÿ	Ÿ	\$1	Ÿ	\$1	\$250
	CRB - TOTAL	\$19	\$37	\$920	\$19	\$7	\$1	\$1,003	٨
DENTAL HYGIENE COMMITTEE	3140 STATE DENTAL HYGIENE FUND	\$7	\$373	\$722	\$13	\$3	SI	\$1,119	
DENTAL ASSISTANT PROGRAM	3142 STATE DENTAL ASSISTANT FUND	\$16	\$306	\$1,224	\$73	\$10	\$5	\$1,634	
DENTAL BOARD OF CALIFORNIA	0741 STATE DENTISTRY FUND	\$25	\$709	\$7,180	\$74	\$21	\$217	\$8,226	\$1,700
	3039 DENTALLY UNDERSERVED ACCOUNT					\$7		\$7	Ÿ
	DBC - TOTAL	\$41	\$1,015	\$8,404	\$147	\$38	\$222	\$9,867	\$1,700
ENGINEERS AND LAND SURVEYORS, BOARD FOR PROFESSIONAL	O770 PROFESSIONAL ENGINEERS AND LAND SURVEYORS FUND	\$91	\$3,386	\$6,504	\$78	\$16	\$11	\$10,086	\$(5,000)
GEOLOGY AND GEOPHYSICISTS PROGRAM	O2O5 GEOLOGY AND GEOPHYSICS FUND	\$2	\$201	\$753	\$26	\$5	-S	\$987	-5

FISCAL YEAR 2010-11 — REVENUE CATEGORIES (IN THOUSAND	ORIES (IN THOUSANDS)								
DCA 1111/1110	FUND NUMBER AND NAME	Other Licensing and Regulatory Fees, Fines, and Penalties (125600)	Initial Licensing Fees (125700)	Renewal Fees (125800)	Delinquent Fees (125900)	Interest (150300)	Miscellaneous Other Revenue	Total Revenues	Total Transfers
1110 - REGULATORY BOARDS									
GUIDE DOGS FOR THE BLIND, STATE BOARD OF	0024 STATE BOARD OF GUIDE DOGS FOR THE BLIND FUND	స	\$2	\$141	Ŷ	\$1	స	\$144	Ϋ́
HEARING AID DISPENSERS COMMITTEE	0208 HEARING AID DISPENSERS ACCOUNT	\$2	\$64	\$184	S	\$1	ς	\$252	
LANDSCAPE ARCHITECTS TECHNICAL COMMITTEE	0757 LANDSCAPE ARCHITECTS FUND	\$675	\$72,039	\$678,200	\$17,600	\$8,307	\$800	\$777,621	\$
MEDICAL BOARD OF CALIFORNIA	0175 DISPENSING OPTICIANS FUND	ψ	\$26	\$150	88	\$1	ς	\$186	φ
	O210 OUTPATIENT SETTING FUND OF THE MEDICAL BOARD OF CALIFORNIA	Ÿ	<i>\$</i>	<i>ي</i>	Ÿ	\$	ς,	12	<i>ي</i>
	0755 LICENSED MIDWIFERY FUND	స	\$10	\$23	φ	\$1	స	\$34	φ
	0768 CONTINGENT FUND OF THE MEDICAL BOARD OF CALIFORNIA	\$355	\$5,947	\$46,269	\$121	\$115	\$50	\$52,857	\$(9,000)
	MBC - TOTAL	\$355	\$5,983	\$46,442	\$130	\$118	\$50	\$53,078	\$(9,000)
NATUROPATHIC MEDICINE COMMITTEE	3069 NATUROPATHIC DOCTOR'S FUND	స	\$64	\$123	S	\$1	స	\$189	φ
OCCUPATIONAL THERAPY, CALIFORNIA BOARD OF	3017 OCCUPATIONAL THERAPY FUND	\$22	\$121	\$789	\$14	\$3	\$30	\$979	φ
OPTOMETRY, STATE BOARD OF	O763 STATE OPTOMETRY FUND	\$26	\$140	\$1,534	88	\$4	\$4	\$1,717	\$(1,000)
OSTEOPATHIC MEDICAL BOARD OF CALIFORNIA	0264 OSTEOPATHIC MEDICAL BOARD OF CALIFORNIA CONTINGENT FUND	\$29	\$244	\$1,176	98	\$12	S	\$1,468	\$(1,500)
PHARMACY, CALIFORNIA STATE BOARD OF	0767 PHARMACY BOARD CONTINGENT FUND	\$1,400	\$2,424	099'8\$	\$147	\$52	\$20	\$12,703	ψ
PHYSICAL THERAPY BOARD	0759 PHYSICAL THERAPY FUND	\$174	\$402	\$2,642	\$19	98	\$3	\$3,246	\$(1,500)
PHYSICIAN ASSISTANT COMMITTEE	O280 PHYSICIAN ASSISTANT FUND	\$10	\$155	\$1,193	\$3	\$5	52	\$1,367	\$(1,500)
PODIATRIC MEDICINE, CALIFORNIA BOARD OF	0295 BOARD OF PODIATRIC MEDICINE FUND	98	\$58	\$851	83	\$3	ς	\$921	φ
PSYCHOLOGY, BOARD OF	0310 PSYCHOLOGY FUND	88	\$510	\$3,060	\$12	\$18	\$4	\$3,612	\$
REGISTERED NURSING, BOARD OF	0761 BOARD OF REGISTERED NURSING FUND	\$1,008	\$6,030	\$24,534	\$450	\$32	\$109	\$32,163	\$(15,000)
RESPIRATORY CARE BOARD	0319 RESPIRATORY CARE FUND	876	\$432	\$2,096	\$44	\$10	\$1	\$2,659	\$
SPEECH-LANGUAGE PATHOLOGY AND AUDIOLOGY BOARD	0376 SPEECH-LANGUAGE PATHOLOGY AND AUDIOLOGY FUND	\$13	\$97	\$721	\$17	\$3	\$1	\$852	\$(1,400)
VETERINARY MEDICAL BOARD	0777 VETERINARY MEDICAL FUND	\$39	\$550	\$2,322	\$19	88	\$17	\$2,955	\$

FISCAL YEAR 2010-11 — REVENUE CATEGORIES (IN THOUSANDS)	ORIES (IN THOUSANDS)								
DGA 1111/1110	FUND NUMBER AND NAME	Other Licensing and Regulatory Fees, Fines, and Penalties (125600)	Initial Licensing Fees (125700)	Renewal Fees (125800)	Delinquent Fees (125900)	Interest (150300)	Miscellane ous Other Revenue	Total Revenues	Total Transfers
1110 - REGULATORY BOARDS									
VOCATIONAL NURSING AND PSYCHIATRIC TECHNICIANS,	0779 VOCATIONAL NURSE EXAMINERS FUND	\$218	\$3,592	\$5,911	\$130	\$32	\$18	\$9,901	Ÿ
BUAKU UF	0780 PSYCHIATRIC TECHNICIANS ACCOUNT, VOCATIONAL NURSE AND PSYCHIATRIC TECHNICIAN EXAMINERS FUND	\$24	\$281	\$1,397	\$19	8\$	\$1	\$1,730	\cdot \cdot
	VNPTB - TOTAL	\$242	\$3,873	\$7,308	\$149	\$40	\$19	\$11,631	⊹
TOTAL REVENUES, 1110 - REGULATORY BOARDS		\$12,901	\$508,320	\$4,504,189	\$129,442	\$24,061	\$6,395	\$5,185,308	\$(44,500)



#### DCA | HEADQUARTERS

1625 North Market Blvd., Sacramento, CALIFORNIA 95834 (800) 952-5210 www.dca.ca.gov