Department of Consumer Affairs Bureau of Eletronic & Appliance Repair, Home Furnishings & Thermal Insulation

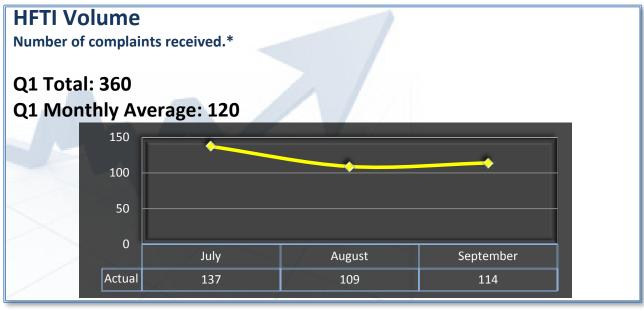
Performance Measures

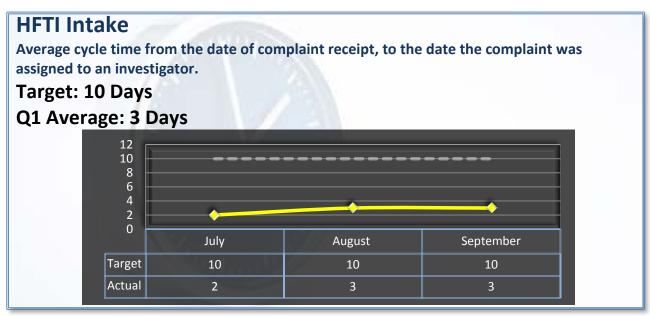
Q1 Report (July - Sept 2010)

To ensure stakeholders can review the Bureau's progress toward meeting its enforcement goals and targets, we have developed a transparent system of performance measurement.

These measures will be posted publicly on a quarterly basis. In future reports, additional measures, such as consumer satisfaction and complaint efficiency, will also be added. These additional measures are being collected internally at this time and will be released once sufficient data is available.

Home Furnishings & Thermal Insulation Data (HFTI):





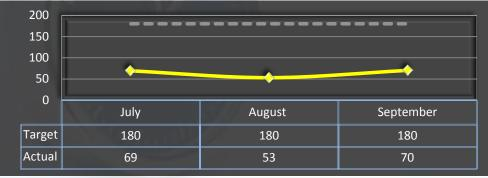
^{*&}quot;Complaints" in these measures include consumer complaints and internally generated complaints.

HFTI Intake & Investigation

Average cycle time from complaint receipt to closure of the investigation process. Does <u>not</u> include cases sent to the Attorney General or other forms of formal discipline.

Target: 180 Days

Q1 Average: 64 Days



HFTI Formal Discipline

Average cycle time from receipt of complaint, to closure of cases sent to the Attorney General or other formal discipline.

Target: 540 Days Q1 Average: N/A

The Bureau did not submit any cases to the Attorney General this quarter.

HFTI Probation Intake

Average number of days from monitor assignment, to the date the monitor makes first contact with the probationer.

Target: 15 Days Q1 Average: N/A

The Bureau did not report any probation monitoring data this quarter.

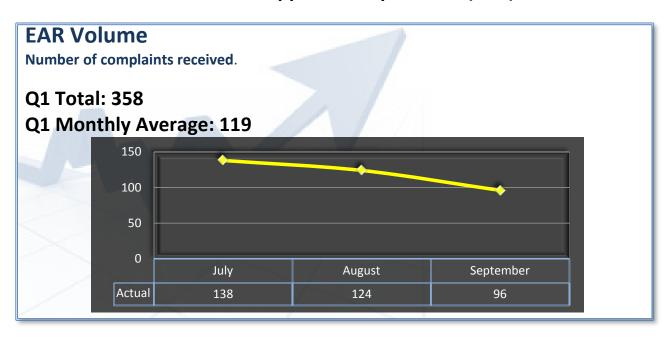
HFTI Probation Violation Response

Average number of days from the date a violation of probation is reported, to the date the assigned monitor initiates appropriate action.

Target: 30 Days Q1 Average: N/A

The Bureau did not report any probation Violation data this quarter.

Electronic & Appliance Repair Data (EAR):

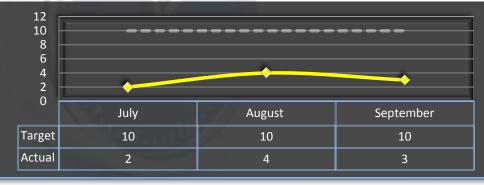


EAR Intake

Average cycle time from complaint receipt, to the date the complaint was assigned to an investigator.

Target: 10 Days

Q1 Average: 3 Days

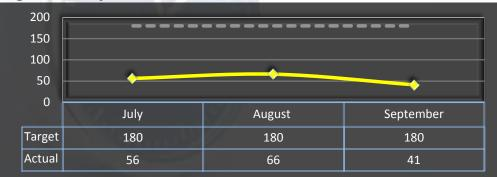


EAR Intake & Investigation

Average cycle time from complaint receipt to closure of the investigation process. Does <u>not</u> include cases sent to the Attorney General or other forms of formal discipline.

Target: 180 Days

Q1 Average: 55 Days

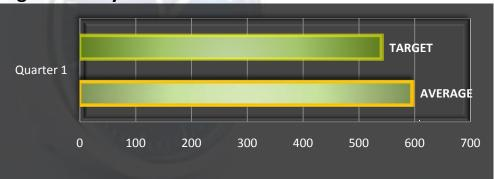


EAR Formal Discipline

Average cycle time from receipt of complaint, to closure of cases sent to the Attorney General or other formal discipline.

Target: 540 Days

Q1 Average: 595 Days



EAR Probation Intake

Average number of days from monitor assignment, to the date the monitor makes first contact with the probationer.

Target: 15 Days Q1 Average: N/A

The Bureau did not report any probation monitoring data this quarter.

EAR Probation Violation Response

Average number of days from the date a violation of probation is reported, to the date the assigned monitor initiates appropriate action.

Target: 30 Days Q1 Average: N/A

The Bureau did not report any probation Violation data this quarter.