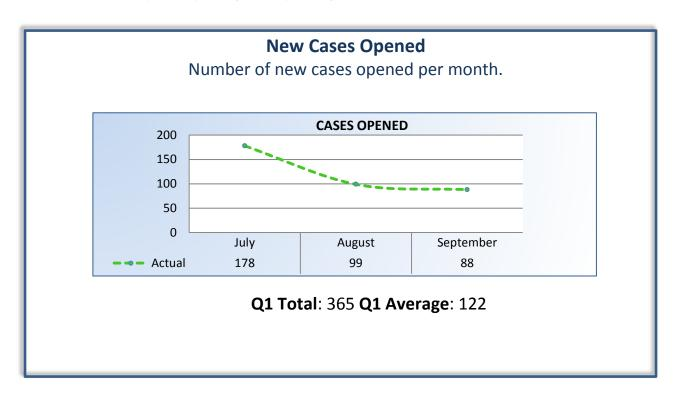
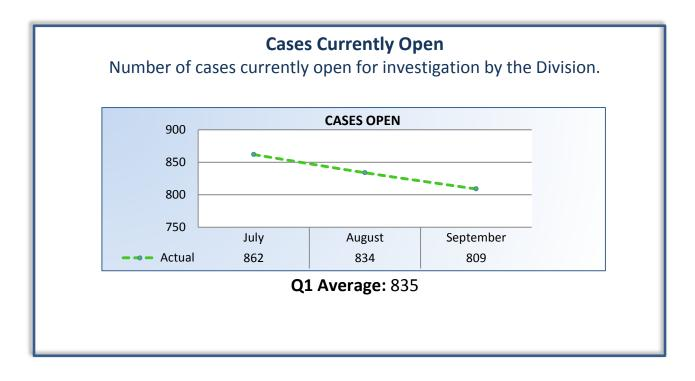
Division of Investigation

Performance Measures

Q1 Report (July - September 2013)

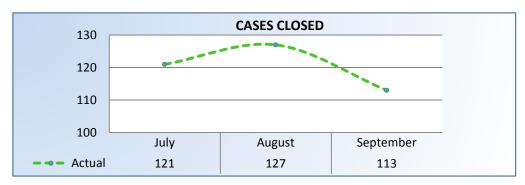
To ensure stakeholders can review the Board's progress toward meeting its enforcement goals and targets, we have developed a transparent system of performance measurement. These measures will be posted publicly on a quarterly basis.





Cases Closed

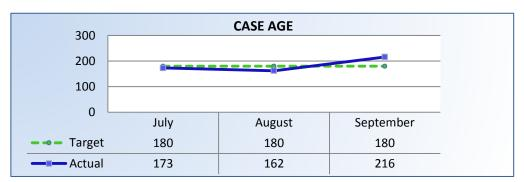
Number of cases closed by the Division per month.



Q1 Average: 120

Average Case Cycle Time

Average number of days to close cases. Cycle time is calculated from day of receipt, to day of closure by the Division.



Target Average: 180 Days | **Actual Average:** 184 Days