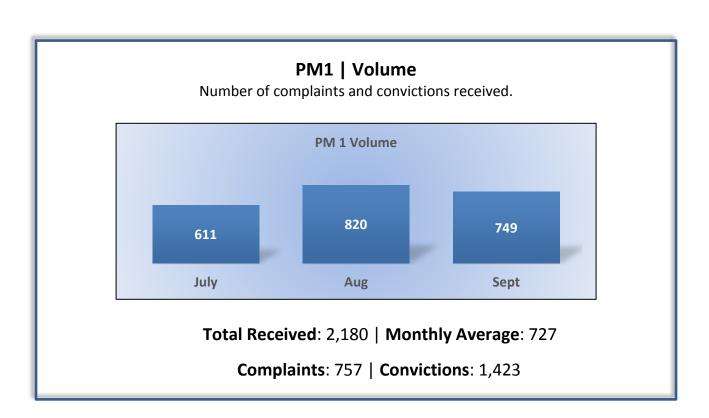
# Department of Consumer Affairs

# Board of Registered Nursing

# **Enforcement Performance Measures**

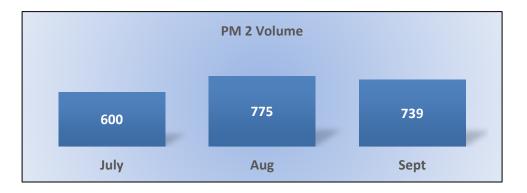
Q1 Report (July - September 2016)

To ensure stakeholders can review the Board's progress toward meeting its enforcement goals and targets, we have developed a transparent system of performance measurement. These measures will be posted publicly on a quarterly basis.



#### PM2 | Intake - Volume

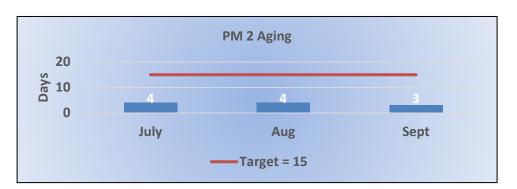
Number of complaints closed or assigned to an investigator.



Total: 2,114 | Monthly Average: 705

## PM2 | Intake – Cycle Time

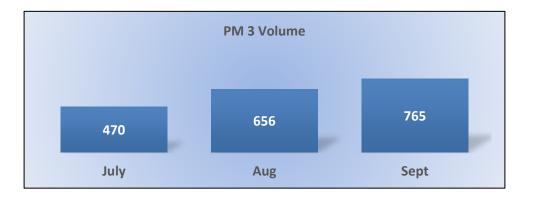
Average number of days from complaint receipt, to the date the complaint was closed or assigned to an investigator.



**Target Average:** 15 Days | **Actual Average:** 4 Days

#### PM3 | Investigations - Volume

Number of investigations closed (not including cases transmitted to the Attorney General).

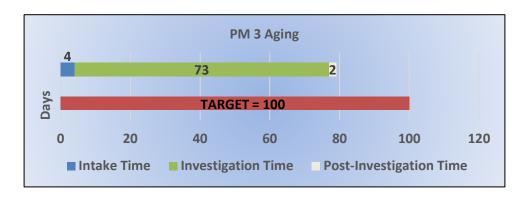


Total: 1,891 | Monthly Average: 630

### PM3 | Investigations - Cycle Time<sup>1</sup>

Average number of days to complete the entire enforcement process for cases not transmitted to the Attorney General.

(Includes intake and investigation)

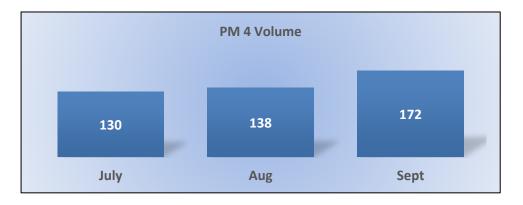


Target Average: 100 Days | Actual Average: 77 Days

<sup>&</sup>lt;sup>1</sup> Due to rounding, there might be small discrepancies between the PM3 "Actual Average", and the sum of the individual case stages (i.e., Intake time + Investigation time + Post-Investigation time).

#### PM4 | Formal Discipline - Volume

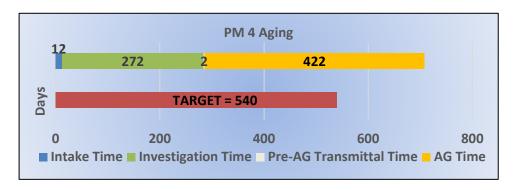
Cases closed after transmission to the Attorney General for formal disciplinary action. This includes formal discipline, and closures without formal discipline (e.g., withdrawals, dismissals, etc.).



Total: 440 | Monthly Average: 147

#### PM4 | Formal Discipline - Cycle Time<sup>2</sup>

Average number of days to close cases after transmission to the Attorney General for formal disciplinary action. This includes formal discipline, and closures without formal discipline (e.g., withdrawals, dismissals, etc.).

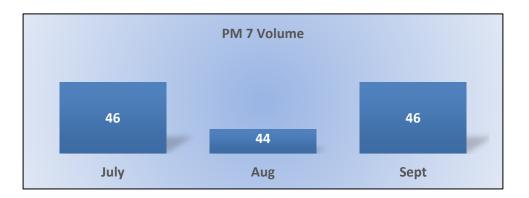


**Target Average:** 540 Days | **Actual Average:** 701 Days

<sup>&</sup>lt;sup>2</sup> Due to rounding, there might be small discrepancies between the PM4 "Actual Average", and the sum of the individual case stages (i.e., Intake time + Investigation time + Pre-AG Transmittal time + AG time).



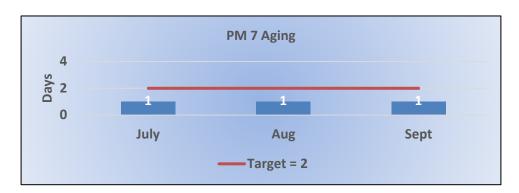
Number of new probation cases.



**Total: 136** 

#### PM7 | Probation Intake - Cycle Time

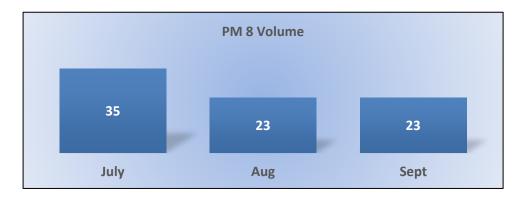
Average number of days from monitor assignment, to the date the monitor makes first contact with the probationer.



Target Average: 2 Days | Actual Average: 1 Day

#### PM8 | Probation Violation Response - Volume

Number of probation violation cases.



Total: 81

## PM8 | Probation Violation Response - Cycle Time

Average number of days from the date a violation of probation is reported, to the date the assigned monitor initiates appropriate action.



Target Average: 2 Days | Actual Average: 2 Days