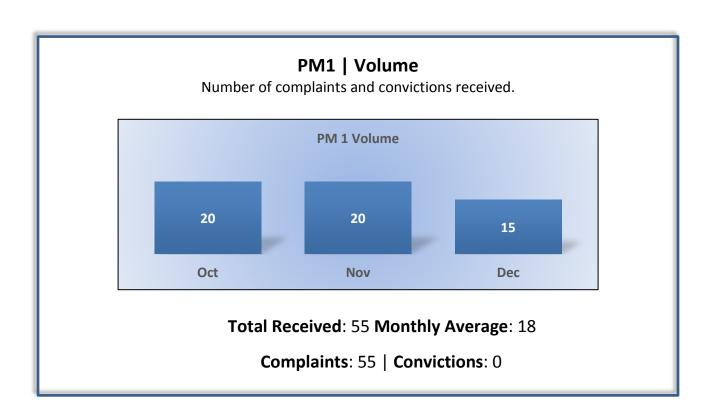
# California Architects Board

## **Enforcement Performance Measures**

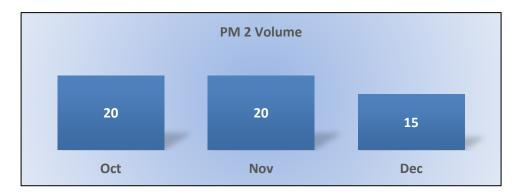
**Q2 Report** (October - December 2016)

To ensure stakeholders can review the Board's progress toward meeting its enforcement goals and targets, we have developed a transparent system of performance measurement. These measures will be posted publicly on a quarterly basis.





Number of complaints closed or assigned to an investigator.



**Total: 55 | Monthly Average: 18** 

#### PM2 | Intake - Cycle Time

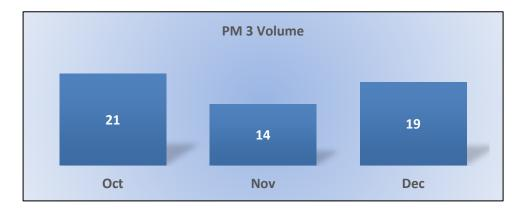
Average number of days from complaint receipt, to the date the complaint was closed or assigned to an investigator.



Target Average: 7 Days | Actual Average: 1 Day

#### PM3 | Investigations – Volume

Number of investigations closed (not including cases transmitted to the Attorney General).

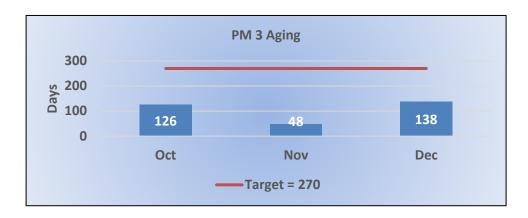


**Total: 54 | Monthly Average: 18** 

### PM3 | Investigations – Cycle Time

Average number of days to complete the entire enforcement process for cases not transmitted to the Attorney General.

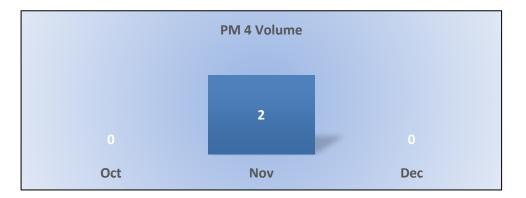
(Includes intake and investigation.)



Target Average: 270 Days | Actual Average: 110 Days

#### PM4 | Formal Discipline - Volume

Cases closed after transmission to the Attorney General for formal disciplinary action. This includes formal discipline, and closures without formal discipline (e.g., withdrawals, dismissals, etc.).



Total: 2

#### PM4 | Formal Discipline - Cycle Time

Average number of days to complete the entire enforcement process for cases transmitted to the Attorney General. (Includes intake, investigation, and case outcome.)



Target Average: 540 Days | Actual Average: 1,415 Days

#### PM7 | Probation Intake - Volume

Number of new probation cases.

No new probationers were assigned for monitoring this quarter.

## PM7 | Probation Intake – Cycle Time

Average number of days from monitor assignment, to the date the monitor makes first contact with the probationer.

No new probationers were assigned for monitoring this quarter.

#### PM8 | Probation Violation Response - Volume

Number of probation violation cases.

The Board did not have any probation violations this quarter.

#### PM8 | Probation Violation Response - Cycle Time

Average number of days from the date a violation of probation is reported, to the date the assigned monitor initiates appropriate action.

The Board did not have any probation violations this quarter.