

Department of Consumer Affairs California Bureau of Security and Investigative Services

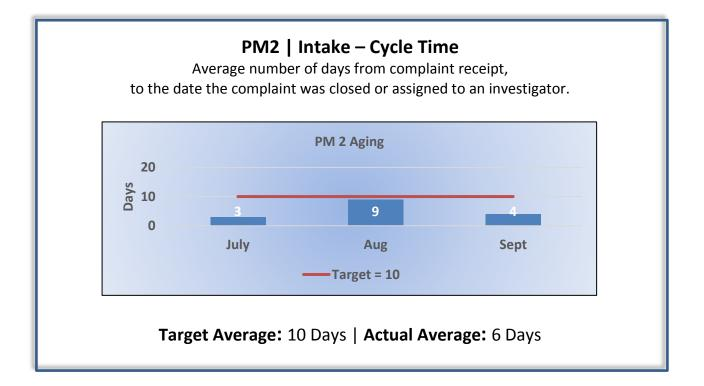
Enforcement Performance Measures


Q1 Report (July - September 2017)

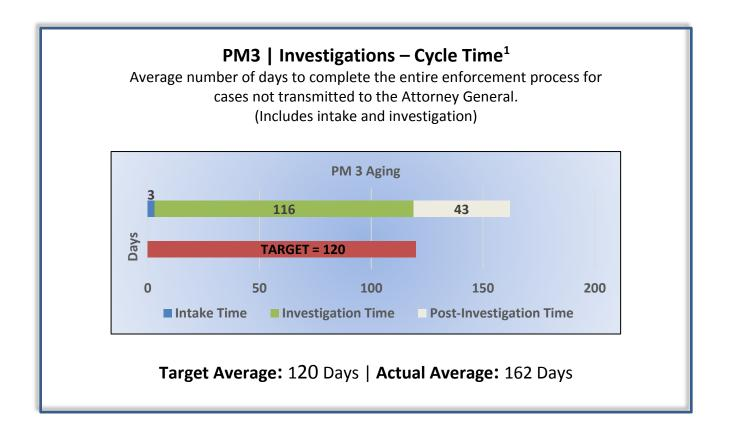
To ensure stakeholders can review the Board's progress toward meeting its enforcement goals and targets, we have developed a transparent system of performance measurement. These measures will be posted publicly on a quarterly basis.



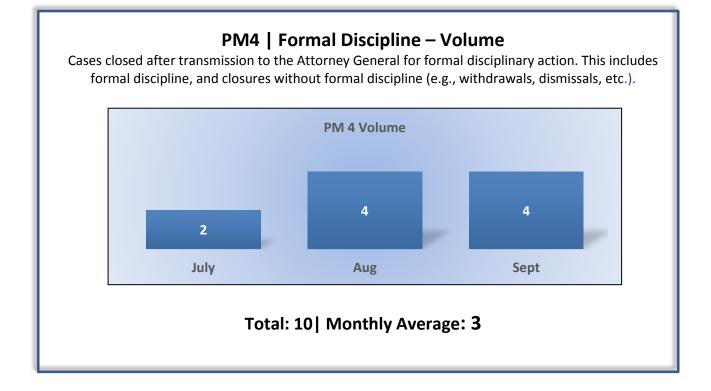








¹ Due to rounding, there might be small discrepancies between the PM3 "Actual Average", and the sum of the individual case stages (i.e., Intake time + Investigation time + Post-Investigation time).



PM4 | Formal Discipline – Cycle Time² Average number of days to close cases transmitted to the Attorney General for formal disciplinary action. This includes formal discipline, and closures without formal discipline (e.g., withdrawals, dismissals, etc.). **PM 4 Aging** 79 434 278 Days **TARGET = 540** 200 400 600 0 800 1000 Intake Time Investigation Time Pre-AG Transmittal Time AG Time Target Average: 540 Days | Actual Average: 752 Days

² Due to rounding, there might be small discrepancies between the PM4 "Actual Average", and the sum of the individual case stages (i.e., Intake time + Investigation time + Pre-AG Transmittal time + AG time).

