Department of Consumer Affairs

California Contractors State License Board

Oct

Enforcement Performance Measures

Q2 Report (October – December 2017)

To ensure stakeholders can review the Board's progress toward meeting its enforcement goals and targets, we have developed a transparent system of performance measurement. These measures will be posted publicly on a quarterly basis.

PM1 | Volume Number of complaints and convictions received. PM 1 Volume 1727 1667 1365

Total Received: 4,759 | **Monthly Average**: 1,586


Dec

Nov

Complaints: 4,500 | Convictions: 259

PM2 | Intake - Volume

Number of complaints closed or assigned to an investigator.



Total: 4,743 | Monthly Average: 1,581

PM2 | Intake – Cycle Time


Average number of days from complaint receipt, to the date the complaint was closed or assigned to an investigator.



Target Average: 3 Days | Actual Average: 1 Days

PM3 | Investigations – Volume

Number of investigations closed (not including cases transmitted to the Attorney General).

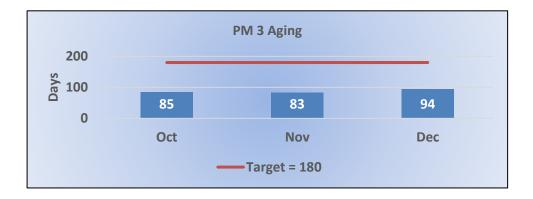


Total: 3,033 | **Monthly Average:** 1,011

PM3 | Investigations – Cycle Time

Average number of days to complete the entire enforcement process for cases not transmitted to the Attorney General.

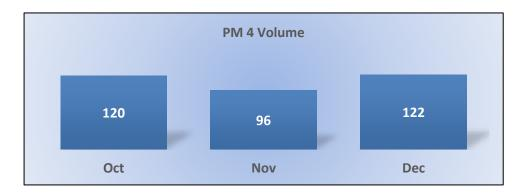
(Includes intake and investigation)



Target Average: 180 Days | Actual Average: 87 Days

PM4 | Formal Discipline -- Volume

Cases closed, of those transmitted to the Attorney General.

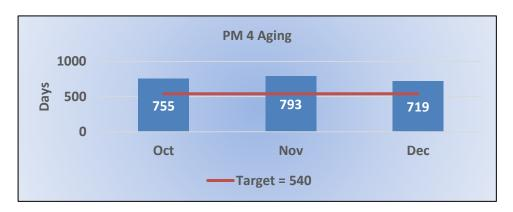


Total: 338 | Monthly Average: 113

PM4 | Formal Discipline - Cycle Time

Average number of days to complete the entire enforcement process for cases transmitted to the Attorney General.

(Includes intake, investigation, and transmittal outcome)



Target Average: 540 Days | Actual Average: 753 Days

PM7 Probation Intake – Volume Number of new probation cases.
The Board does not have licensees in a probationary status.
PM7 Probation Intake – Cycle Time Average number of days from monitor assignment, to the date the monitor makes first contact with the probationer.
The Board does not have licensees in a probationary status.
The Board does not have licensees in a probationary status.
The Board does not have licensees in a probationary status.
The Board does not have licensees in a probationary status.

PM8 Probation Violation Response – Volume Number of probation violation cases.
The Board does not have licensees in a probationary status.
PM8 Probation Violation Response – Cycle Time Average number of days from the date a violation of probation is reported, to the date the assigned monitor initiates appropriate action.

The Board does not have licensees in a probationary status.