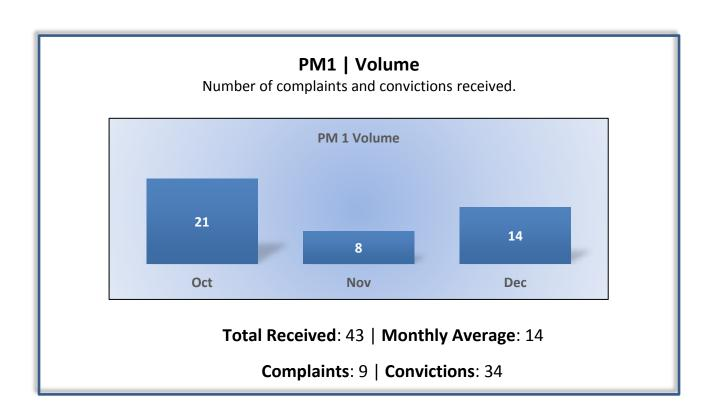
### Department of Consumer Affairs

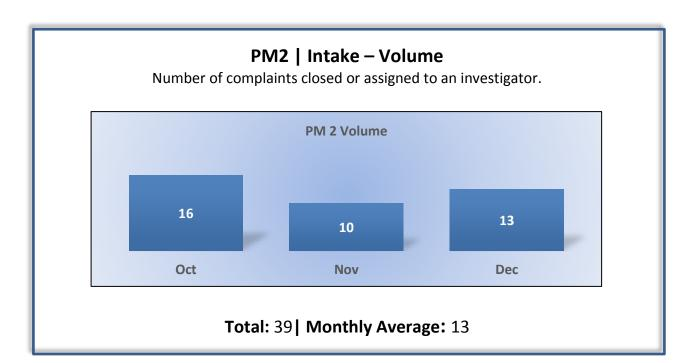
# Dental Hygiene Committee of California

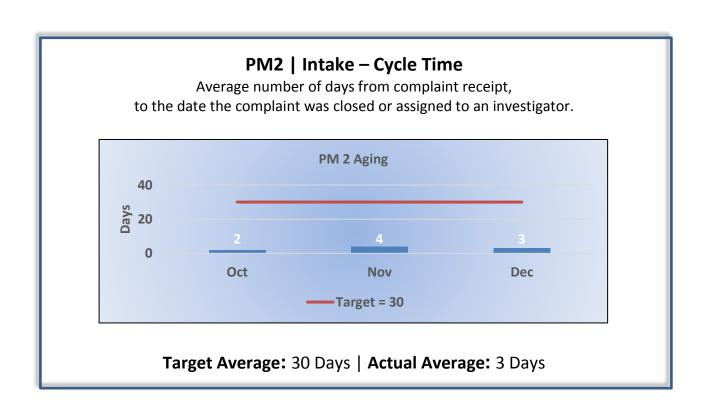
## **Enforcement Performance Measures**

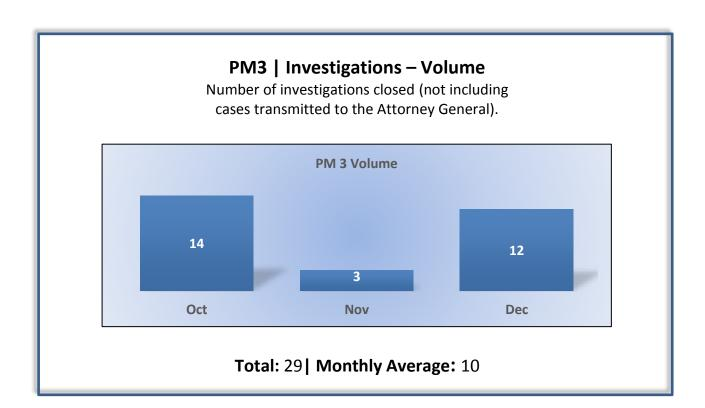
**Q2 Report** (October - December 2017)

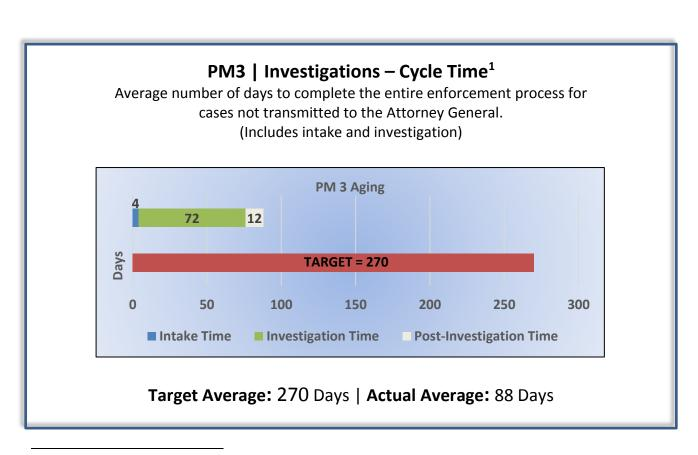
To ensure stakeholders can review the Board's progress toward meeting its enforcement goals and targets, we have developed a transparent system of performance measurement. These measures will be posted publicly on a quarterly basis.







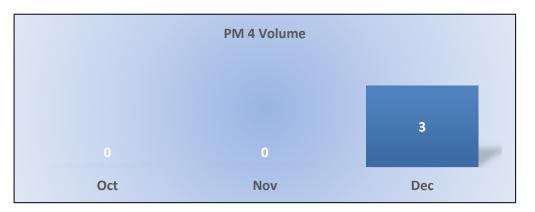




<sup>&</sup>lt;sup>1</sup> Due to rounding, there might be small discrepancies between the PM3 "Actual Average", and the sum of the individual case stages (i.e., Intake time + Investigation time + Post-Investigation time).

#### PM4 | Formal Discipline - Volume

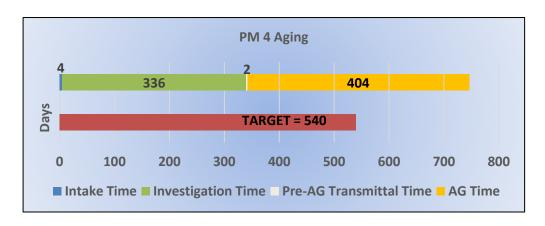
Cases closed after transmission to the Attorney General for formal disciplinary action. This includes formal discipline, and closures without formal discipline (e.g., withdrawals, dismissals, etc.).



Total: 3 | Monthly Average: 1

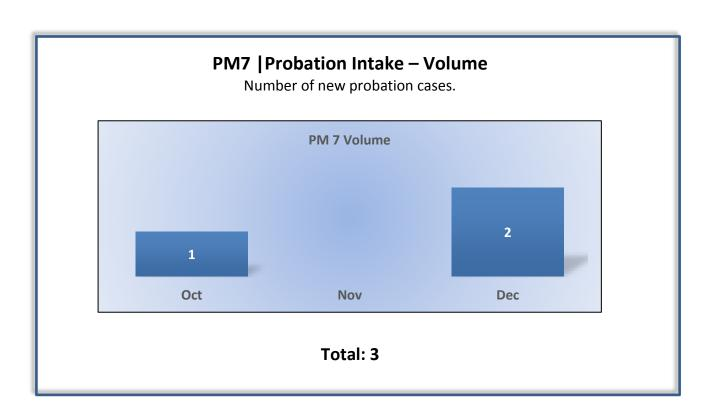
### PM4 | Formal Discipline – Cycle Time<sup>2</sup>

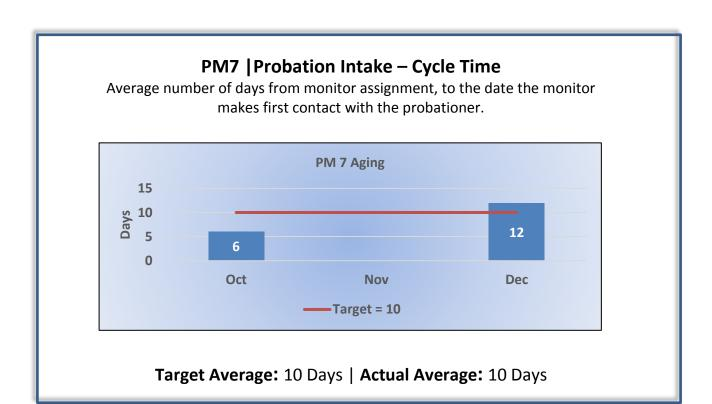
Average number of days to close cases transmitted to the Attorney General for formal disciplinary action. This includes formal discipline, and closures without formal discipline (e.g., withdrawals, dismissals, etc.).



Target Average: 540 Days | Actual Average: 746 Days

<sup>&</sup>lt;sup>2</sup> Due to rounding, there might be small discrepancies between the PM4 "Actual Average", and the sum of the individual case stages (i.e., Intake time + Investigation time + Pre-AG Transmittal time + AG time).





	Number of probation violation cases.
The Boar	rd did not have any probation violations this quarter.
	PM8   Probation Violation Response — Cycle Time ge number of days from the date a violation of probation is reported, to the date the assigned monitor initiates appropriate action.
The Board	d did not have any probation violations this quarter.

PM8 | Probation Violation Response – Volume